

Badger [men's] basketball 1979-80. 1979


Madison, Wisconsin: UW Sports News Service, 1979

https://digital.library.wisc.edu/1711.dl/62X7CYZCX7PUD83

http://rightsstatements.org/vocab/InC/1.0/

The libraries provide public access to a wide range of material, including online exhibits, digitized collections, archival finding aids, our catalog, online articles, and a growing range of materials in many media.

When possible, we provide rights information in catalog records, finding aids, and other metadata that accompanies collections or items. However, it is always the user's obligation to evaluate copyright and rights issues in light of their own use.



UNIVERSITY OF WISCONSIN GENERAL INFORMATION

LOCATION-Madison,	Wis.	5370	06
-------------------	------	------	----

FOUNDED-1848

ENROLLMENT-40,233

CHANCELLOR-Irving Shain

FACULTY REPRESENTATIVE—Prof. Frank J. Remington

CHAIRMAN ATHLETIC BOARD-Prof. David W. Tarr

ATHLETIC DIRECTOR-Elroy L. Hirsch

ASSOCIATE ATHLETIC DIRECTOR—Otto Breitenbach

ASSISTANT ATHLETIC DIRECTOR-John Robert E. Lee

WOMEN'S ATHLETIC DIRECTOR-Kit Saunders

HEAD BASKETBALL COACH-William L. "Bill" Cofield

ASSISTANT COACHES-Bo Ryan, Larry Reed, Todd Landrum

ATHLETIC TICKET MANAGER-Oscar Damman

HEAD ATHLETIC TRAINER-Gordon Stoddard

ATHLETIC EQUIPMENT SUPERVISOR-Harold Anacker

ATHLETIC FACILITIES COORDINATOR-Vern Woodward

BROCHURE EDITORS-Jim Mott, Bill Petersen, Paul Varney

ATHLETIC CONFERENCE—Intercollegiate Conference of Faculty Representatives (Big Ten)

COLORS-Cardinal and White

UNIFORMS—Home: White with Red Numerals and Lettering, and Red and White Trim.

Road: Red with White Numerals and Lettering. Red and White Trim.

TEAM NICKNAME—Badgers

FIELDHOUSE-Wisconsin (12,204)

LARGEST CROWD AT WISCONSIN FIELDHOUSE—14,000, (Wisconsin 36, Pittsburgh 30) NCAA Regional Championship Game. March 22, 1941 (equalled on five other occasions)

GAME TIMES—Preliminary Games will start at 11:15 a.m. for Saturday afternoon games and at 5:15 p.m. for evening games. Varsity Games are scheduled for 1:35 p.m. for Saturday afternoons and 7:35 p.m. for evening contests.

SPORTS INFORMATION STAFF-

Jim Mott, Director (Home 233-5009)	262-1811
Bob Leu, Radio-TV Director (Home 271-8633)	262-1811
Telecopier Number AC 608	262-1811
Sports Hotline AC608	262-1812

BADGER FACTS.....FAST

University of Wisconsin Division of Intercollegiate Athletics 1440 Monroe Street Madison, WI 53706 Telephone Directory AC 608

Tolephone Breedery no doc	Office
Name and Position	Telephone
Harold Anacker, Equipment Manager	262-3633
George 'Buck' Backus, "W" Club	257-7717
Otto K. Breitenbach, Associate Ath. Dir	262-1866
Dr. William G. Clancy, Team Physician	262-1173
William L. 'Bill' Cofield,	
Head Basketball Coach	262-4597
Oscar C. Damman, Ticket Sales Mgr.	262-1440
Gerald E. Darda, Diving Coach	262-5788
Albert Dockery, Track Assistant	262-4398
William Dudley, Football Assistant	262-1861
Tam Flarup, Women's SID	263-5502
Anthony Gillham, Fencing Coach	262-1866
Sid Goman, Maintenance Supervisor	262-3631
Doug Graber, Football Assistant	262-1861
Russ Hellickson, Wrestling Assistant	262-3586
Dennis Helwig, Assistant Trainer	262-3630
Phil Henson, Track Assistant	262-4398
Jim Hilles, Football Assistant	262-1861
Elroy L. Hirsch, Athletic Director	262-1866
Randall Jablonic, Crew Coach	262-4954
Arnold Jeter, Football Assistant	262-1861
Diane Johnson, Dir.,	
Student Personnel	262-1914
Robert Johnson, Hockey Coach	262-3932
Duane Kleven, Wrestling Coach	262-4399
Cliff Knox, Football Assistant	262-1861
Wayne Kuckkahn, Ticket Sales Asst	262-1440
Steve Land, Baseball Assistant	262-7869
Todd Landrum, Basketball Assistant	262-4598
John Robert E. Lee, Asst. Athletic Dir.	262-1866
Robert Leu, Radio-TV Director	262-1811
Dave McClain, Head Football Coach	262-1861
Daniel McClimon, Head Cross Country	
and Track Coach	262-4397
Thomas Meyer, Baseball Coach	262-7869
James Mott, Sports Information	262-1811
Terry Murawski, FB Admin. Asst.	262-1861
Mike Nelson, Football Assistant	262-1861
Bob Palcic, Football Assistant	262-1861
John Pettinger, Swimming Coach	262-5788
Mark Pflughoeft, Gymnastics Coach	262-1867
Larry Reed, Basketball Assistant	262-4599
Mario Russo, Football Assistant	262-1861
William 'Bo' Ryan Basketball Assistant	262-4599
Kit Saunders, Women's Ath. Dir.	263-5580
Denny Schackter, Tennis Coach	262-0997
Richard M. Schrock, Business Manager	262-1867
Grant Standbrook, Hockey Assistant	262-5789
Gordon Stoddard, Head Trainer	262-3630
Dennis Tiziani, Golf Coach	241-4601
LaVern Van Dyke, Grants-In-Aid	262-4985
Vernon Woodward, Coord. of Facilities	262-4953
Alan Zussman, Student Personnel Services	262-0748

THE UNIVERSITY OF WISCONSIN

5 Elroy Hirsch,	Athletic	Director
-----------------	----------	----------

6 William L. "Bill" Cofield, Basketball Coach

7 Basketball Assistant Coaches William 'Bo' Ryan and Larry Reed

8 Todd Landrum, Jim Bosanny, Dean Anderson

9 Badger Student Managers

10 Wisconsin Fieldhouse

11 1979-80 Wisconsin Basketball Outlook

The Team

12-24 Wisconsin Player Profiles

25 1979-80 Team Picture

26 1979-80 Alphabetical and Numerical Rosters

Review of 1978-79

27 Final 1978-79 Wisconsin Basketball Statistics

28 1978-79 Wisconsin Game-by-Game Record

29 1979 Final Big Ten Standings

30 1979 Big Ten Individual Leaders

Opponents

31-54 1979-80 Wisconsin Basketball Opponents

Wisconsin Basketball Records

55-56 Composite Wisconsin All-Time Record 57-69 All-Time Record with 1979-80 Opponents

70 Past Big Ten Champions, Wisconsin Coaches Records

71 Wisconsin Fieldhouse Records

72 Leading Wisconsin Scorers, Game and Career

73 Wisconsin Individual Records

74 Wisconsin Players Averaging 10+ Points in Big Ten, Career Rebound Leaders

75 Wisconsin Team Records

76 Wisconsin All-American Players

77-78 Wisconsin Basketball Award Winners

79-80 Big Ten Team and Individual Records

The Schedules

82 1979-80 Big Ten Non-Conference Schedule 83 1979-80 Big Ten Composite Schedule Back Cover 1979-80 Wisconsin Basketball Schedule

COVERING THE BADGERS

- PRESS ROW: Wisconsin's working facilities for press-radio-television are located on the west side of the Wisconsin Fieldhouse.
- WORKING TICKETS: All requests for Press Row tickets must be placed with the Sports Information Office. Upon acceptance of applications, appropriate tickets are either mailed or held for pickup at the Press Will Call window at Gate 2. Working press tickets contain assigned seat locations. Telecopier service will be available to members of the working press by the appropriate servicing organizations.
- RADIO: Each station admitted for broadcasting will be issued three tickets. Radio facilities are located in the second balcony of the west side. Tickets are mailed upon acceptance. If tickets are not mailed, they may be picked up in advance at the Sports Information Office, or from the Press Will Call window.
- PHOTOGRAPHERS: Floor passes are limited to daily newspaper, wire service, and television photographers. Photographers may work from either the north or south ends and the west side of the court.
- PARKING: A limited number of parking passes for Lots 18 and 19 are available to working people only. They will be issued as requested.
- PLAYER INTERVIEWS: Media representatives may interview Wisconsin players in the Reinke Room after each game in the Wisconsin Fieldhouse following interviews of both coaches.
- Players also are available for interviews each day prior to practice in the Fieldhouse (dependent upon class schedules). Practice starts each day at 2:45 p.m. and ends at 6:00 p.m. Requests should be made through the Sports Information Office in advance.
- COACHES INTERVIEWS: Bill Cofield will meet with media representatives following each game after a short cooling off period in the Reinke Room of the Wisconsin Fieldhouse.
- Best time to interview Coach Cofield on a daily basis is prior to practice at 2:00 p.m. in the Fieldhouse. He can also be reached at his office telephone (AC 608 262-4597) from 11:00 a.m. to 12:30 p.m. daily, and following practice by calling the Fieldhouse Coaches Office (AC 608 263-6943).

YOUR HOSTS in Wisconsin Fieldhouse and at all University of Wisconsin athletic events are **Jim Mott**, Sports Information Director, and **Bob Leu**, Radio-TV Director.

Jim Mott is a Madison native and has B.A. degrees in Zoology and Journalism from the University of Wisconsin. As an undergraduate, he served as Wisconsin's basketball team manager for four years, earning a major "W" award for his work.

Jim is a past president of the College Sports Information Directors of America (CoSIDA) and the Madison Pen and Mike Club. He was named to the CoSIDA Hall of Fame in 1979. He and his wife **Dorothy** are the parents of three sons—**William** 17, **David** 14, and **Eric** 12.

Bob Leu joined Wisconsin's Athletic Department staff as Radio-TV Director in September, 1973 from WHA-TV where he had served as producer-director and director of sports. He's a Milwaukee native and a 1960 graduate of the University of Wisconsin with a Bachelor of Arts degree in speech.

Bob is the producer of Wisconsin's post-season football, basketball, and hockey highlight films, does color commentary on the Badger hockey broadcasts, and is the producer-host of Badger Football which is seen each season on the state's public television stations. He and his wife **Janis** are the parents of daughters **Dawn** 20, **Amie** 17, and son **Adam** 8. **Bob** is a past president of the Madison Pen and Mike Club.

Their offices are in Camp Randall Stadium. Telephone AC 608 262-1811. Mailing address is: 1440 Monroe Street, Madison, WI 53706.

Hirsch Guides Wisconsin Athletic Program

Elroy Hirsch is in his 11th year as Wisconsin's Director of Athletics and he's the guiding force behind one of the finest athletic programs for men and women in the United States today.

A study of Wisconsin's Big Ten participation in 15 sports for men and 12 for women listed the Badgers third overall in men's and fourth in women's competition for the 1978-79 school year.

The Wausau native came back to Wisconsin — where he gained collegiate fame as a star sophomore running back in leading the Badgers to a No. 3 ranking during the 1942 football season — from the Los Angeles Rams on February 28, 1969.

His original appointment as athletic director slated to end in 1979, was first extended in 1974 by the school's athletic board through June 30, 1984, and again in April, 1979 through June 30, 1988 by Chancellor Irving Shain upon recommendation of the Athletic Board.

Athletic Board Chairman Professor Frederick W. Haberman, commented, "This extension is, of course, a mark of confidence by our university administration and by the Athletic Board.

"Mr. Hirsch has earned our support. His services to the Division of Intercollegiate Athletics and to the University in general are very valuable. Under his leadership we have never had a deficit budget, we have been phenomenally successful at the box office, we have received more private funds than ever before, we have upgraded the physical plant considerably, we have maintained competitive status in almost all our sports and we have been consistently free of scandal.

"He has presided over a program that is educationally responsible and fiscally efficient and has done so with dignity that befits a great university."

Chancellor Shain stated in a letter to Hirsch, "I am very pleased to take this present action. My own observations certainly support the opinion of the Athletic Board that you are one of the outstanding athletic directors, not only in the Big Ten, our 'home' conference, but also in the country at large. I am personally, as well as professionally, delighted to have you as a member of our university staff."

Hirsch commented, "I'm extremely pleased with the decision. It's just wonderful."

He said his major objectives for the decade ahead are, "coping with inflation and acquiring proper funding for women's athletics. My other ambition is to have Wisconsin in a football bowl game."



Elroy Hirsch

Following the 1942 season when the Badgers posted an 8-1-1 record, Elroy played at Michigan in 1943 as a Marine trainee, — football, basketball, track and baseball — to become the only athlete at Michigan ever to win an "M" in four sports in one season.

Elroy had an highly successful professional football career that started in 1946 as a half-back with the Chicago Rockets of the post-war All-America Conference. Later, he put in nine great seasons with the Los Angeles Rams as one of the all-time great ends.

He's been named to the Wisconsin Athletic Hall of Fame, (1965), to professional football's Hall of Fame in Canton, Ohio (1968), to the National Football Hall of Fame in New York (1974), and to the Madison Sports Hall of Fame (1977).

He's also a member of the all-time NFL All-Star team for his play as end and flanker with the Los Angeles Rams that served to change the game from one of two-way players to offensive and defensive specialists under free substitution.

Elroy and his wife, Ruth, have two children — son Win Stephen, Los Angeles, and daughter Patricia Caroline, a junior at Wisconsin.

HEAD COACH BILL COFIELD

William L. Cofield begins his fourth season as the head coach at the University of Wisconsin. In this short period of time Cofield has brought national recognition to Wisconsin's basketball program by annually facing one of the toughest schedules in the country and recruiting the nation's best high school talent.

Bill, a 39-year-old native of Carrier Mills, Illinois, became the Badgers ninth basketball coach on March 16, 1976.

Cofield had been an assistant at the University of Virginia under Terry Holland for two seasons prior to accepting the position at Wisconsin.


Bill played his collegiate basketball at Casper Junior College in Wyoming, and later transferred to McKendree College in Lebanon, Illinois. There he earned a Bachelor of Arts in physical education in 1963; he also earned a master's degree in physical education from the University of Kentucky in 1967.

His coaching career began at H. E. Davis Junior High School in Cleveland, Ohio, in 1963. After two seasons, **Bill** became the head coach at Cleveland's East-Technical High School where his team posted a 20-1 record in 1965-66.

The following year **Cofield** entered the college ranks as an assistant coach at Kentucky State College. He was named the head coach at Lincoln University of Pennsylvania. While at Lincoln, his teams posted a 19-3 and a 19-9 record, winning the conference championships and earning NAIA berths in 1967-68 and 1968-69. The latter team reached the finals of the NAIA tournament.

Bill moved to Prairie View A & M in Prairie View, Texas, at the start of the 1969-70 season. There he compiled a four-year record of 57 wins against 48 losses. His 1972-73 team posted a 19-8 record and a second place finish in the Southwestern Athletic Conference.

Cofield became the nation's first



black athletic director and head coach at a predominately white institution of higher learning by accepting both positions in 1973 at the College of Racine.

Bill joined the staff at Virginia in 1974, when he left Racine as the school went out of business.

Bill and his wife Shirlie are the parents of three daughters, Kimberly 18, Staci 17, Kena 15, and a son Clay 14.

The Bill Cofield Record:

Year	School	Record
1967-68	Lincoln (Pa.) Univ.	19-3
1968-69	Lincoln (Pa.) Univ.	19-9
1969-70	Prairie View A & M	10-17
1970-71	Prairie View A & M	14-12
1971-72	Prairie View A & M	14-11
1972-73	Prairie View A & M	19-8
1973-74	College of Racine	14-15
1976-77	Univ. of Wisconsin	11-16*
1977-78	Univ. of Wisconsin	8-19
1978-79	Univ. of Wisconsin	12-15

Total 10 Years 140-125

^{*}Minnesota forfeited two games to Wisconsin

Meet the Staff ASSISTANT COACH WILLIAM "BO" RYAN



On the same day that Coach Bill Cofield accepted the head coaching position at Wisconsin in 1976, he named William "Bo" Ryan of Chester, PA as an assistant to coach the guards.

The 31-year-old **Ryan**, who at the time was the basketball coach at Sun Valley High School in Sun Valley, Pa., had previously worked as an assistant to Cofield at the Col-

lege of Racine in 1973-74.

Bo was a high-scoring guard for Wilkes College in Wilkes-Barre, Pa., for four years. He was captain and Most Valuable Player his senior year. Bo still holds two records at Wilkes—most points scored in a conference game (43) and most field goals in a single game (18).

Coach Ryan was graduated with a degree in Business Administration in 1969

and later did post-graduate work at Villanova.

In 1975, **Ryan** was named Delaware County Coach of the Year as he guided the Sun Valley team to a 15-7 record and a second-place finish in the Philadelphia Suburban 2 League, despite having no starter over 6-1. The second-place finish qualified Sun Valley for the State Tournament for the first time ever.

Bo and his wife Kelly are parents of a daughter, Megan 4, and a son, William

Francis 1.

ASSISTANT COACH LARRY REED



Larry Reed, 39, also joined the Badger basketball staff as an assistant coach in charge of forwards and centers in March 1976.

A native of Milwaukee, **Reed** moved from the front office staff of the Milwaukee Bucks where he had been serving as administrative assistant, first to former President Ray Patterson and then General Manager Wayne Embry.

Reed is a 1957 graduate of Milwaukee Lincoln high school where he starred in football, basketball and baseball, winning nine letters, and is a graduate of UW-Milwaukee where he earned a Bachelor of Science degree in Social Welfare in 1967. Two years later he also received a Master of Science degree in Social Work from UW-Milwaukee.


Larry's collegiate career, which began in 1957, was interrupted by service in the U.S. Air Force where he was named to the all-Air Force team for three years. He returned to UW-M in 1964 and by the time his career ended in 1967, he had established himself as the school's all-time leading scorer and rebounder.

Following graduation, **Reed** served as an assistant coach at UW-Milwaukee for two years, and then joined the Bucks organization in 1970 as coach of the Milwaukee Muskies, a Buck farm team, which won the Continental league title. The following year he moved to the Buck front office.

Larry and his wife Sharon are the parents of three sons Larry, Jr. 17, Darrell

15, Damian 5, and a daughter Terri 13.





ASSISTANT COACH TODD LANDRUM

Todd Landrum is Wisconsin's "Man on the Move". **Todd** spends more time in the air than on the Wisconsin bench, finding future prospects and scouting the Badger opponents. Coach **Landrum** joined the basketball staff in August of 1976 after serving as a graduate assistant to Ron Rainey at the University of Delaware for two seasons.

Landrum, a 28-year-old native of Cuyahoga Falls, Ohio, received his undergraduate degree in physical education from Ohio Northern University in Ada, Ohio, in 1973. He obtained a master's degree also in physical education from Delaware in 1976.

In addition to his recruiting and scouting duties, **Todd** has coached the Varsity Reserve program for the past three seasons with an overall record of twenty-eight wins to nine defeats. His team this past season posted a perfect 17-0 record.

Todd is married to the former **Brenda Emmelhainz** of Columbus, Ohio, and resides in Middleton, WI.

ATHLETIC TRAINER JIM BOSANNY

Jim Bosanny is the new member of the Wisconsin staff completing his rookie season this past winter. **Jim** has been a member of the training staff for the past five years, working the first four as a student assistant.

A native of Monroe, Wisconsin, **Jim** earned his undergraduate degree in physical education from Wisconsin in 1977. He is certified by the National Athletic Trainers Association (NATA). In addition to treating athletic injuries, Bosanny coordinates all of the Badger's meals.

Jim and his wife Vicki live in Monona, WI.

VOLUNTEER COACH DEAN ANDERSON

The newest member of the Badger staff is **Dean Anderson.** The 23-year-old, Madison, Wisconsin native, will serve as the academic supervisor and assist in coaching the Varsity Reserve program.

Dean played three seasons for the Badgers from 1974 to 1977, until an injury hampered his career. He received his undergraduate degree in Education and served as an assistant coach at Racine Park High School last season.

BADGER STUDENT MANAGERS

TODD KUCKKAHN 6-3 200 Sr Madison, WI (Verona)

Todd starts his fourth season as a manager with the basketball squad . . . His travel with the team includes trips to New York City, Louisville, Stanford, and Hawaii . . . A 1976 graduate of Verona High School, he participated in basketball, tennis and golf . . . Todd is looking for a future in coaching at either the high school or college level . . . He is majoring in education.

STUART HEIFITZ 5-7 140 So Madison, WI (West)

Stu begins his third season with the Badger squad, as he served as a part-time manager during his senior year of high school ... He is a 1978 graduate of West High School and is majoring in communication arts . . .

GARY WEBER 5-10 190 Jr Chilton, WI

Gary is in his third season with the Wisconsin basketball program, serving a year with the varsity reserves and last season with the varsity ... An education major, Gary hopes to enter the high school coaching ranks after graduation . . .

Birthdate was March 14, 1958



Birthdate was July 12, 1960



Birthdate was February 16, 1959



HISTORY OF THE WISCONSIN FIELDHOUSE

The Wisconsin Fieldhouse was a project of then Athletic Director George Little when he arrived at Wisconsin in 1925 and it became a reality in 1930.

In 1927, Little proposed to the athletic council and regents the plan under which the fieldhouse was to be constructed. This proposal met the approval of the board, after two previous attempts had failed; one of those having passed the legislature only to be vetoed by Governor Zimmerman.

The original layout had contemplated a \$650,000 building to house both an indoor training facility for intercollegiate teams and the required program of physical education. The portion to be used for intercollegiate athletics was es-

timated at \$385,000.

This intercollegiate portion is represented in the present facility that houses both the basketball teams and wrestling squad. Its actual cost was somewhat more than estimated totalling \$434,000 with construction completed in September of 1931.

The structure would be a part of Camp Randall Stadium, standing on the south end of the field, with concrete stands built against its north wall. The fieldhouse contained a basketball floor with a seating capacity of 12,000, a complete track facility, and room for indoor football and baseball training.

In April of 1976, the state Building Commission approved \$718,000 for the renovation of the fieldhouse. The project was aimed mainly at improving the seating facility and allowing for other activities to be presented in the building. Permanent bleachers were added to the north, south, and west sides of the court with portable seats and a stage area on the east side. This effort brought the seating capacity to 12,204. New locker rooms and a training facility were constructed under the west side seats and the existing locker rooms were renovated. A new lighting system was added in 1977 to make the Wisconsin Fieldhouse one of the best facilities in the Big Ten.



1979-80 WISCONSIN BASKETBALL PROSPECTUS

The Wisconsin basketball team is coming off its best season since 1974 under fourth year coach Bill Cofield. The Badgers finished with an overall twelve and fifteen mark, while tying for eighth place in the Big Ten with Minnesota.

The highlight of the Wisconsin season came in the season finale by upsetting eventual NCAA champion Michigan State 83-81 on a last second shot by sophomore guard Wes Matthews. The Badgers began to show their capabilities in the final four games as they defeated Michigan, Northwestern, Ohio State and Michigan State and snapped a ten-game losing streak.

Wisconsin has all five starters returning and is the only squad in the Big Ten to return its entire roster. Wes Matthews, a third team all-Big Ten guard, leads the list of returnees. Matthews led the squad in scoring with 499 points and set a new Wisconsin single season assist mark of 106. He finished seventh in Big Ten scoring with an 18.8 average, while finishing eighth in assists with a 4.0 average. At the other quard spot, Arnold Gaines and Dan Hastings shared duties most of the season. Gaines averaged 6.9 points per game at his point guard spot, while being credited with 96 assists and a 3.5 average in Big Ten assists. Hastings, who started the final four games of the season, scored 103 points from his reserve role.

The front line of the Badgers was considered one of the toughest in the conference as they again led the Big Ten in rebounding, with three players among the top eleven. Senior co-captain Joe Chrnelich heads the list of returning front liners. Chrnelich just missed a Pan-American tryout last spring, as he was selected as the first alternate. Joe finished third in scoring with 276 points and second in rebounds with 212. He also was a prominent figure in the final Big Ten statistics finishing twentieth in scoring and seventh in rebounding. Complementing Chrnelich at the other forward position is Claude Gregory. Gregory was named SPORTS ILLUSTRATED "Player of the Week" in March, as the Badgers upset both Michigan State and Ohio State. Claude was Wisconsin's leading rebounder with an 8.7 average, while being the second leading scorer with 407 points. He tied Kevin McHale of Minnesota as the league's third best rebounder, and was the Big Ten's eleventh leading scorer.

In the middle is junior Larry Petty, who earned a lot of respect last season in the Big Ten. Petty had a much improved sophomore campaign after a disappointing rookie season. Larry was the Badgers' fourth leading scorer and third leading rebounder. The loss of forty pounds from his freshman season to last

year made the difference in Larry's play.

Giving the Badgers depth at all three positions up front is sophomore Keith Mitchell, Mitchell was used last season at both the center and forward positions

appearing in 25 games and scoring 43 points.

A pair of outstanding in-state recruits in Mike Kreklow and Greg Dandridge should give the Badgers needed depth at both the forward and guard positions. Kreklow, a 6-61/2 forward from Neenah, was a consensus all-state player and is considered an outstanding outside shooter. He will be used at the small forward spot and should give an added dimension to the Badger attack. Greg Dandridge is a 6-3 guard, from Milwaukee, and was honored by the Hertz Corporation as the best player in the state. Greg possesses exceptional speed and should complement Wes Matthews. He is considered an outstanding defensive guard and uses his speed to his advantage.


Wisconsin played the second toughest schedule in the nation last season as nine of their 1978-79 opponents made post-season tournament action, including NCAA champion Michigan State and NIT titlist Indiana. Among other opponents to see tournament action were Eastern Regional finalist St. John's, Western Regional titlist DePaul, NIT runner-up Purdue, and NIT semi-finalist Ohio State. 11

BADGER PROFILES

JOHN BAILEY, JR G 6-3 170 So Macon, GA (Northeast)

John was used primarily as a backup to Wes Matthews and appeared in ten games for the Badgers . . . His best performance came in the opening game of the Wisconsin Invitational against Long Island, scoring four points with two assists, a blocked shot, and two steals . . . John was selected to the first team of the all-Georgia squad as a high school senior . . . Twice was the recipient of Coca-Cola's "Player of the Week" awards as he averaged 18 points, nine rebounds and 4.5 assists in his final season at Northeast High School that recorded a 25-4 season . . . John played in the Georgia All-Star game, scoring 25 points and seven assists, while finishing second in the MVP balloting . . . High school coach was Walter Johnson . . . Enrolled in Letters and Science

Birthdate was February 5, 1960



COACH COFIELD SAYS: John improved last season. He suffered ankle injuries each time he started to make a contribution. He has excellent leaping ability, and has good moves to the basket. He must concentrate, play tough defense, and generally be more consistent on both ends.

CAREER RECORD

Season	G	FG	FGA	PCT.	FT	FTA	PCT	REB	AVG	Α	PF	PTS	AVG
1978-79	10	3	13	231	8	9	889	3	0.3	6	14	14	1.4

BIG TEN ONLY

Season	G	FG	FGA	PCT.	FT	FTA	PCT	REB	AVG	Α	PF	PTS	AVG
1978-79	6	3	7	429	2	3	667	1	0.2	2	5	8	1.3

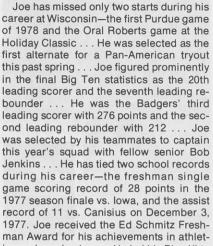
CAREER BESTS

Most Points: 4, vs. Long Island, December 1, 1978 and vs. Minnesota, February 8, 1979

Most Rebounds: 2, vs. Long Island, December 1, 1978 Most Assists: 2, vs. Long Island, December 1, 1978 Most Field Goals: 2, vs. Minnesota, February 8, 1979 Most Free Throws: 4, vs. Long Island, December 1, 1978

JOE CHRNELICH F 6-7 210 Sr Milwaukee, WI (Pius XI)

Birthdate was January 30, 1958





ics and academics . . . He led his Pius XI team to Independent schools' championships in both 1975 and 1976 and was selected to the all-tournament squads . . . A consensus all-state selection in his senior year . . . High school coach was Joe Buneta . . . Enrolled in Communication Arts.

COACH COFIELD SAYS: Mr. dependable, Joe has been a consistent performer for us for three seasons. He needs to hit the open jumper, and improve his passing. Joe is an extremely hard-nosed basketball player. We are looking for him to be improved because of the dedicated effort he gives.

CAREER RECORD

Season	G	FG	FGA	PCT.	FT	FTA	PCT	REB	AVG	A	PF	PTS	AVG
1976-77	27	122	227	537	77	113	681	238	8.8	30	76	321	11.9
1977-78	27	112	221	507	51	72	708	182	6.7	61	87	275	10.2
1978-79	26	108	230	470	60	92	652	212	8.2	42	95	276	10.6
	80	342	678	504	188	277	678	632	7.9	133	255	872	10.9

BIG TEN ONLY

Season	G	FG	FGA	PCT.	FT	FTA	PCT	REB	AVG	A	PF	PTS	AVG
1976-77	18	72	141	511	44	68	647	152	8.4	18	51	188	10.4
1977-78	18	74	145	510	40	56	714	116	6.4	25	63	188	10.4
1978-79	18	75	165	455	44	68	647	144	8.0	27	68	194	10.8
	54	221	451	490	128	192	667	412	7.6	70	182	570	10.6

CAREER BESTS

Most Points: 28, vs. lowa, March 5, 1977

Most Rebounds: 25, vs. St. Mary's of California, December 2, 1976

Most Assists: 11, vs. Canisius, December 3, 1977 Most Field Goals: 10, vs. Iowa, March 5, 1977


Most Free Throws: 8, vs. Iowa, March 5, 1977 and vs. Minnesota, January 21,

1978

ARNOLD "CLYDE" GAINES G 6-4 195 Jr Baltimore, MD (Lake Clifton)

Birthdate was December 9, 1956

Clyde, the Badger quarterback, started all but five games last season and finished second in assists to Wes Matthews with 96 ... He was the team's fifth leading scorer with 185 points, while ranking 12th in assists in the Big Ten with a 3.5 average . . . Clyde has only missed one game in his career, the 1977-78 opener against UW-Milwaukee . . . Gaines was the Badgers Most Valuable Player in his sophomore season as he led the team in scoring with an 11.3 average and assists with 80 . . . Scored 20 or more points on four occasions including a career high 27 vs. Northwestern on January 26, 1978 ... His Lake Clifton High School team won the Maryland Scholastic A Conference championship in his final season . . . Received all-Maryland honors in 1975 and 1976, as well as being selected to the 1976 all-America squad . . . Named



MVP in the Boston, MA "Shoot Out" Tournament . . . Selected as a member of the first all-stars at the "Five-Star" national basketball camp . . . High school coach was Woodrow Williams . . . Enrolled in Letters and Science.

COACH COFIELD SAYS: Clyde suffered through a sub-par season. He is very talented, but he must get the job done on the court. Lost his position at the end of the season, but could bounce back to do the job he is capable of.

CAREER RECORD

Season	G	FG	FGA	PCT.	FT	FTA	PCT	REB	AVG	Α	PF	PTS	AVG
1976-77	27	94	262	359	31	46	674	76	2.8	91	94	219	8.1
1977-78	26	119	294	405	56	86	651	55	2.1	80	70	294	11.3
1978-79	27	83	199	417	20	38	526	75	2.8	96	76	185	6.9
2.01	80	296	755	390	107	170	629	206	2.6	267	240	698	8.7

BIG TEN ONLY

Season	G	FG	FGA	PCT.	FT	FTA	PCT	REB	AVG	Α	PF	PTS	AVG
1976-77	18	75	197	381	21	29	724	60	3.3	62	62	171	9.5
1977-78	18	106	250	424	48	74	649	47	2.6	64	59	260	14.4
1978-79	18	53	123	431	17	27	630	42	2.3	63	63	123	6.8
AUT IN	54	234	570	411	86	130	662	149	2.8	189	184	554	10.3

CAREER BESTS

Most Points: 27, vs. Northwestern, January 28, 1978

Most Rebounds: 8, vs. Illinois, February 3, 1977 and vs. UW-Milwaukee, No-

vember 24, 1978

Most Assists: 9, vs. Marquette, February 14, 1978; vs. UW-Milwaukee, November 24, 1978; and vs. Michigan, January 13, 1979


Most Field Goals: 12, vs. Northwestern, January 28, 1978

Most Free Throws: 7, vs. Indiana, January 14, 1978 and vs. Indiana, January 25, 1979

CLAUDE GREGORY F 6-8 210 Jr Washington, D.C. (Coolidge)

Birthdate was December 26, 1958

Claude picked up where he left off after his rookie season, as he dominated both Badger and Big Ten statistics . . . For the Cardinal and White he was the top rebounder with 236 boards, blocked 21 shots to lead that category, and was the team's second leading scorer with a 15.1 average . . . In the Big Ten, he ranked 11th in scoring and tied for third in rebounding . . . SPORTS ILLUSTRATED named him their "Player of the Week" in March for his performance in upsets over Michigan State and Ohio State . . . His career best game came against Michigan on January 13. 1979, scoring 28 points and 12 rebounds ... Scored 20 or more points on six occasions last season . . . In his rookie season. Claude received the Most Improved Award and the Ed Schmitz Freshman Achievement Award ... Ranked by Street and



Smith magazine as one of the top thirty high school players in the nation in 1977 . . . Twice named to the all-Metropolitan and all-conference teams in the Washington area . . . Claude led Coolidge High School to post season tournaments in both his junior and senior years . . . Named to the Jellef summer league all-star team in Washington, D.C. . . . Also was a first team selection at the "Five-Star" Basketball Camp . . . High School coach was Frank Williams . . . Enrolled in Letters and Science.

COACH COFIELD SAYS: The key word is consistency. Claude has awesome potential. He did show signs of completely dominating last season. At the end of the season he finished very strong. He must improve his consistency at both ends of the court to become as great as he is capable of becoming. He must put the ball on the floor and pass better. He could be one of the premier forwards in the Big 10 this season.

CAREER RECORD

FG	FGA	PCT	ET	-		1000			-	1	-
	110000000000000000000000000000000000000		г	FIA	PCT	REB	AVG	A	PF	PTS	AVG
92	245	376	70	99	707	165	6.1	17	79	254	9.4
168	385	436	71	106	670	236	8.7	29	97	407	15.1
260	630	413	141	205	688	401	7.4	46	176	661	12.2
	168	168 385	168 385 436	168 385 436 71	168 385 436 71 106	168 385 436 71 106 670	168 385 436 71 106 670 236	168 385 436 71 106 670 236 8.7	168 385 436 71 106 670 236 8.7 29	168 385 436 71 106 670 236 8.7 29 97	92 245 376 70 99 707 165 6.1 17 79 254 168 385 436 71 106 670 236 8.7 29 97 407 260 630 413 141 205 688 401 7.4 46 176 661

BIG TEN ONLY

Season	G	FG	FGA	PCT.	FT	FTA	PCT	REB	AVG	A	PF	PTS	AVG
1977-78	18	71	196	362	58	82	707	125	6.9	12	50	200	11.1
1978-79	18	111	251	442	42	63	667	156	8.7	15	66	264	14.7
	36	182	447	407	100	145	689	281	7.8	27	116	464	12.9

CAREER BESTS

Most Points: 28, vs. Michigan, January 13, 1979

Most Rebounds: 16, vs. Michigan State, March 3, 1979

Most Assists: 4, vs. Loyola, December 9, 1978 and vs. Marquette, December

23, 1978

Most Field Goals: 13, vs. Michigan, January 13, 1979 Most Free Throws: 10, vs. Northwestern, January 11, 1979

DAN HASTINGS G 6-4 185 Jr Drexel Hill, PA (Monsignor Bonner)

Danny started the final four games last season and is considered the "Super Sub" of the Badger squad . . . He is noted for his strong defensive play and outside shooting ability . . . He underwent surgery after the season to repair an ankle injury . . . His best performance came in the season finale against Michigan State scoring 14 points and being credited with 10 assists ... Danny appeared in 26 games as a freshman that included two starts . . . His Monsignor Bonner High School team placed second in the Pennsylvania Catholic tournament as a senior . . . He received all-conference honors three consecutive years and was named to the all-Philadelphia team in his final season . . . Selected to the all-star teams in both the Sonny Hill and Barbarian Summer Leagues in Philadelphia in 1977 . . . High school coach was Fran Dockerty . . . Enrolled in Business.

Birthdate was January 29, 1958



COACH COFIELD SAYS: After suffering a foot injury during the early part of the season, Dan came on to win a starting position at the end of the season. His contribution helped us win the final four straight games. His performance can be termed heady, solid, and sound. He gets the job done.

CAREER RECORD

Season	G	FG	FGA	PCT.	FT	FTA	PCT	REB	AVG	A	PF	PTS	AVG
1977-78	26	34	77	442	6	8	750	34	1.4	22	29	74	2.8
1978-79	25	45	116	388	13	21	619	29	1.1	43	24	103	4.1
	51	79	193	409	19	29	655	63	1.2	65	53	177	3.5

BIG TEN ONLY

Season	G	FG	FGA	PCT.	FT	FTA	PCT	REB	AVG	A	PF	PTS	AVG
1977-78	17	19	47	404	2	4	500	20	1.2	10	21	40	2.4
1978-79	18	26	74	351	6	13	462	17	0.9	31	21	58	3.2
	35	45	121	372	8	17	471	37	1.1	41	42	98	2.8

CAREER BESTS

Most Points: 14,vs. Michigan State, March 3, 1979

Most Rebounds: 5, vs. Loyola of Chicago, December 29, 1977

Most Assists: 10, vs. Michigan State, March 3, 1979 Most Field Goals: 6, vs. St. John's, November 28, 1978

Most Free Throws: 4, vs. St. Louis, December 2, 1978 and vs. Michigan State,

March 3, 1979

ROBERT JENKINS G 6-3 187 Sr Milwaukee, WI (Washington)

Bob was used for his defensive ability last season and is the team's morale leader ... He appeared in five games last season and scored a career high six points in the Long Island game ... Bob saw action at the forward position in his sophomore year due to injury and illness ... Jenkins scored 33 points in Milwaukee Washington's WIAA state tournament appearance in 1976 ... Selected by his teammates to co-captain the 1979-80 squad with fellow Milwaukeean Joe Chrnelich ... High school coach was Clyde Rusk ... Enrolled in Business.

COACH COFIELD SAYS: A Senior Cocaptain with excellent leadership capabilities. Plays at our deepest position. Has had ball handling and passing problems. His leadership is extremely valuable to our team.

Birthdate was October 12, 1957



CAREER RECORD

Season	G	FG	FGA	PCT.	FT	FTA	PCT	REB	AVG	Α	PF	PTS	AVG
1976-77	4	2	4	500	e1 n	2	500	2	0.5	0	1	5	1.3
1977-78	21	4	19	211	3	7	429	12	0.6	4	16	11	0.5
1978-79	5	3	8	375	2	2	1000	4	0.8	2	5	8	1.6
tas hele	30	9	31	290	6	11	545	18	0.6	6	22	24	0.8

BIG TEN ONLY

Season	G	FG	FGA	PCT.	FT	FTA	PCT	REB	AVG	Α	PF	PTS	AVG
1976-77	2	2	2	1000	1	2	500	2	1.0	0	1	5	2.5
1977-78	14	3	13	231	3	7	429	6	0.4	4	14	9	0.6
1978-79	2	0	0	<u>-</u>	2	2	1000	0	0.0	1	1	2	1.0
2.81 .88	18	5	15	333	6	11	545	8	0.4	5	16	16	0.9

VARSITY RESERVES

Season	G	FG	FGA	PCT.	FT	FTA	PCT	REB	AVG	A	PF	PTS	AVG
1976-77	3	13	21	619	3	7	429	11.	3.7		13	29	9.7

CAREER BESTS

Most Points: 6, vs. Long Island, December 1, 1978

Most Rebounds: 3, vs. Canisius, December 3, 1977 and vs. Long Island, De-

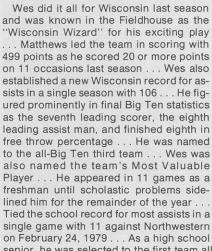
cember 1, 1978


Most Assists: 2, vs. lowa, January 30, 1978

Most Field Goals: 3, vs. Long Island, December 1, 1978
Most Free Throws: 3, vs. Indiana, February 23, 1978

WESLEY MATTHEWS G 6-1 165 Jr Bridgeport, CT (Harding)

Birthdate was August 24, 1959





senior, he was selected to the first team all-American squad and Parade Magazine's all-American team . . . Earned all-conference, all-county, all-state and Connecticut's Most Valuable Player in both his junior and senior years . . . Wes was selected to the first all-star team at the "Five-Star" Basketball Camp and Most Valuable Player at the 1977 Dapper Dan Classic . . . High school coach was Jim Kish . . . Enrolled in Letters and Science.

COACH COFIELD SAYS: I feel Wes is a definite All-American candidate. He has gained the maturity to play up to his potential. He is the key to our offensive attack. His creativity with the basketball is excellent. He is a complete player. He can drive, shoot on the move, run the offense, penetrate and make the intelligent decision, and he consistently guards the opposing team's best offensive guard. He plays under control. He has superior quickness, speed, and leaping ability. I am looking for outstanding performances from him this season.

CAREER RECORD

Season	G	FG	FGA	PCT.	FT	FTA	PCT	REB	AVG	Α	PF	PTS	AVG
1977-78	14	83	197	421	37	52	712	47	3.4	31	41	203	14.5
1978-79	27	195	417	468	109	139	784	69	2.6	106	87	499	18.5
	41	278	614	453	146	191	764	116	2.8	137	128	702	17.1

BIG TEN ONLY

Season	G	FG	FGA	PCT.	FT	FTA	PCT	REB	AVG	Α	PF	PTS	AVG
1977-78	6	32	82	390	17	21	810	20	3.3	9	17	81	13.5
1978-79	• 18	130	280	464	78	99	788	46	2.6	72	64	338	18.8
	24	162	362	446	95	120	792	66	2.8	81	81	419	17.5

CAREER BESTS

Most Points: 31, vs. Michigan, February 22, 1979

Most Rebounds: 8, vs. Michigan State, January 7, 1978 Most Assists: 11, vs. Northwestern, February 24, 1979 Most Field Goals: 14, vs. Michigan, February 22, 1979 Most Free Throws: 10, vs. Iowa, February 10, 1979

KEITH MITCHELL F-C 6-9 208 So Taylor, MI (Truman)

Keith was used both as a backup to Larry Petty and at forward during his rookie year appearing in 25 games . . . He scored 43 points while grabbing 60 rebounds . . . His best game was in the opener of the Wisconsin Invitational, scoring 11 points and grabbing 8 rebounds . . . Keith earned second team all-Michigan honors as a senior and was voted the Most Valuable Player of his conference . . . Named to the all-Suburban all-Metropolitan team in Detroit . . . Mitchell earned all-tournament honors at the Akron All-America Classic . . . Twice played against a junior Soviet team that toured the U.S. . . . Keith represented Michigan in the national AAU tournament which came in second to New Jersey ... He averaged 22.5 points and 16 rebounds in his final season at Truman . . . High school coach was Frank Plecas . . . Enrolled in Letters and Science . . .

Birthdate was August 18, 1960



COACH COFIELD SAYS: A strong, physical player who needs to play under control. Must eliminate his tendency to foul. He needs to improve his consistency and concentration at both ends. Should come on late in season. Needs experience.

CAREER RECORD

Season	G	FG	FGA	PCT.	FT	FTA	PCT	REB	AVG	Α	PF	PTS	AVG
1978-79	25	18	51	353	7	14	500	60	2.4	5	58	43	1.7

BIG TEN ONLY

Season	G	FG	FGA	PCT.	FT	FTA	PCT	REB	AVG	A	PF	PTS	AVG
1978-79	16	7	23	304	4	7	571	31	1.9	2	31	18	1.1

CAREER BESTS

Most Points: 11, vs. Long Island, December 1, 1978

Most Rebounds: 8, vs. Long Island, December 1, 1978; and vs. Illinois, Febru-

ary 15, 1979


Most Assists: 1. on five occasions

Most Field Goals: 5, vs. Long Island, December 1, 1978 Most Free Throws: 3, vs. Northwestern, February 24, 1979

MARK NEWBURG C 6-11 225 Sr LaCrosse, WI (Aquinas)

Mark played in four games for the Badgers last season after being red-shirted in 1977-78 . . . Mark will be used to spell Larry Petty at center . . . His best performance last season came at Northwestern, as he grabbed three rebounds in key situations ... His career best performance came in the 1977 game with Michigan State scoring seven points and six rebounds ... Mark was the recipient of the Ed Schmitz Freshman Award in 1975-76 season . . . He led the Varsity Reserves in scoring as a freshman with an 18.6 average ... In high school, helped LaCrosse Aquinas to the WISAA state tournament in 1973 . . . Newburg received all-city and all-conference honors as both a junior and senior, while being named to the all-state squad in his final year . . . High school coach was Dave Bruha . . . Enrolled in Business.

Birthdate was December 3, 1956



COACH COFIELD SAYS: Mark needs to play more physical. He must play with intensity, because he has some physical limitations. He is a good shooter.

CAREER RECORD

Season	G	FG	FGA	PCT.	FT	FTA	PCT	REB	AVG	Α	PF	PTS	AVG
1975-76	7	2	5	400	4	4	1000	10	1.4	0	8	8	1.1
1976-77	13	8	12	667	1	3	333	13	1.0	1	10	17	1.3
1978-79	4	2	5	400	0	0	000	7	1.8	0	4	4	1.0
	24	12	22	545	5	7	714	30	1.3	1	22	29	1.2

BIG TEN ONLY

Season	G	FG	FGA	PCT.	FT	FTA	PCT	REB	AVG	Α	PF	PTS	AVG
1975-76	4	2	4	500	2	2	1000	8	2.0	0	3	6	1.5
1976-77	9	8	11	727	1	3	333	10	1.1	1	8	17	1.9
1978-79	2	0	2	000	0	0	000	3	1.5	0	2	0	0.0
	15	10	17	588	3	5	600	21	1.4	1	13	23	1.5

VARSITY RESERVES

Season	G	FG	FGA	PCT.	FT	FTA	PCT	REB	AVG	Α	PF	PTS	AVG
1975-76	11	75	163	460	54	80	675	163	14.8		32	204	18.6

CAREER BESTS

Most Points: 7, vs. Michigan State, January 29, 1977

Most Rebounds: 6, vs. Michigan State, January 29, 1977

Most Assists: 1, vs. Ohio State, February 26, 1977

Most Field Goals: 3, vs. Michigan State, January 29, 1977

Most Free Throws: 2, vs. DePauw, November 29, 1975 and vs. Indiana, January

31, 1976

Larry was considered by many as the most improved player in the Big Ten last season ... With his weight loss, Larry played up to his capabilities as he started all 27 games for the Cardinal and White . . . His best performance in 1978-79 came in the first Illinois game, connecting on nine of ten shots (the best in the Big Ten last year) while grabbing 12 rebounds . . . He placed 11th in Big Ten rebounding with a 7.2 average and 21st in scoring, averaging 10.2 points per game . . . Larry received all-America honors as a prep senior from both Parade and Street and Smith magazines ... He was also a three-time selection to New York Daily News all-city team ... Twice named Most Valuable Player of the New York City Catholic League . . . Larry was also selected twice to AAU teams that toured Europe and the Soviet Union . . . High school coach was Brother T. Jensen . . . Enrolled in Letters and Science.



COACH COFIELD SAYS: He improved a great deal over his frosh season, but he must continue to improve. He needs to lose 10 pounds and play at 235. He must improve his footwork, jump shot, and consistency at both ends.

CAREER RECORD

Season	G	FG	FGA	PCT.	FT	FTA	PCT	REB	AVG	Α	PF	PTS	AVG
1977-78	27	50	138	362	34	63	540	128	4.7	11	80	134	5.0
1978-79	27	106	204	520	55	94	585	183	6.9	22	93	267	9.9
	54	156	342	456	89	157	567	311	5.8	33	173	401	7.4

BIG TEN ONLY

Season	G	FG	FGA	PCT.	FT	FTA	PCT	REB	AVG	A	PF	PTS	AVG
1977-78	18	28	73	384	20	33	606	61	3.4	5	49	76	4.2
1978-79	18	70	135	519	44	75	587	130	7.2	16	63	184	10.2
	36	98	208	471	66	108	593	191	5.3	21	112	260	7.2

CAREER BESTS

Most Points: 25, vs. Illinois, January 18, 1979

Most Rebounds: 15, vs. UW-Milwaukee, December 1, 1977

Most Assists: 4, vs. Purdue, February 3, 1979

Most Field Goals: 9, vs. DePaul, December 16, 1978 and vs. Illinois, January


Most Free Throws: 7, vs. Illinois, January 18, 1979 and vs. Minnesota, January 20. 1979

TIM STRACKA G-F 6-4 195 So Madison, WI (West)

Tim appeared in two games for the Badgers last season, joining the team at the end of the football season ... A high school knee injury caused Tim to miss the entire Big Ten campaign . . . A starter at split-end for 1979 Wisconsin Football Team . . . Tim received all-state honors in both football and basketball as a senior ... Also selected to play in the First Annual Wisconsin All-Star Basketball Game . . . He earned allcity and all-conference honors in basketball as a senior at West High School . . . He scored 37 points in 1977 state tournament appearance . . . Tim was named Wisconsin's Player of the Year in football in 1977 ... High school coach was Jim Stevens . . . Enrolled in Letters and Science.

ol e d m

Birthdate was September 8, 1959




COACH COFIELD SAYS: Tim is an excellent athlete who has the unenviable

job of making the transition from forward to guard. He has excellent quickness and an excellent jump shot. He will be reporting late to us from football.

STEVE JACOBSON G 6-1 178 So Pardeeville, WI

Steve is the only walk-on player on this season's squad, as he played with the Varisty Reserves last season . . . Steve was the team's fourth leading scorer with an 8.4 average, while finishing third in assists with 36 . . . He came to the Badgers with excellent credentials scoring 664 points averaging 26.6 points per game . . . He was selected to the all-state squad as a senior and was named the team's MVP and all-conference selection as both a junior and senior . . . Played in the First Annual Wisconsin All-Star Basketball game . . . High school coach was Bruce Hammond . . . Enrolled in Pre-Business

COACH COFIELD SAYS: Steve has been moved up from the Junior Varsity. He is hard nosed and gives 110% every time he steps on the court. He is a husBirthdate was August 3, 1960




tler who is capable of scoring and playing good defense.

GARY ZINKGRAF F 6-7 205 So Bethesda, MD (Chevy-Chase)

Gary saw action in three games last season playing 21 minutes . . . He scored three points in the opening game of the Wisconsin Invitational Tournament . . . Gary missed the first eight games of his senior year in high school with an ankle fracture and averaged 17 points per game as well as 13 rebounds . . . Twice selected the team's Most Valuable Player and Co-Captain . . . He was a two year selection to the all-conference team and received all-county honors as a junior ... Played in the Mc-Donald's Capitol Classic Scholarship Game held annually in Washington, D.C. ... High school coach was Pete Menke . . . Enrolled in Letters and Science.

COACH COFIELD SAYS: Gary injured his ankles last season and did not get an opportunity to play. He has shown signs of being a good shooter.

Birthdate was January 24, 1960



CAREER RECORD

Season	G	FG	FGA	PCT.	FT	FTA	PCT	REB	AVG	A	PF	PTS	AVG
1978-79	3	1	3	333	1	2	500	5	1.7	0	1	3	1.0

CAREER BESTS

Most Points: 3, vs. Long Island, December 1, 1978 Most Rebounds: 3, vs. Long Island, December 1, 1978


Most Assists:

Most Field Goals: 1, vs. Long Island, December 1, 1978 Most Free Throws: 1, vs. Long Island, December 1, 1978

GREG DANDRIDGE G 6-2 170 Fr Milwaukee, WI (Whitefish Bay Dominican)

Birthdate was March 10, 1961

Greg was selected this past spring by the HERTZ Corporation as the Player of the Year in the state of Wisconsin . . . He was also selected to the High School Coaches Association all-America squad ... Greg was an unanimous choice to the all-state squad in 1979 after being honored to the second and third teams as a junior ... Named Prep Player of the Week by the Milwaukee Journal this past season . . . Recieved all-conference, all-area, and Dominican's Most Valuable Player as both a junior and a senior . . . Greg led Dominican to two consecutive WISAA state championships that included 48 straight victories ... Greg averaged 15.5 points per game, while dishing out 4 assists and grabbing seven rebounds in his final season . . . Selected to play in the Second Annual Basketball All-Star game . . . High school coach was Don Gosz.




COACH COFIELD SAYS: Player of the year in the state of Wisconsin. An excellent penetrator, passer, defensive player. He is sound fundamentally. He could be the defensive stopper at the guard position we have been looking for. He makes excellent decisions at the end of the break. We expect a great deal from him in the future.

MIKE KREKLOW F 6-6 190 Fr Neenah, WI (Armstrong)


Mike was selected to Converse's High School Coaches Association all-America squad this past season ... He was an unanimous choice to the all-state team as he scored 500 points for a 25 point average ... Mike grabbed 10 rebounds a game, while shooting at a 57% clip to be named the conference's Player of the Year ... Named to the all-conference squad as both a junior and a senior . . . Mike led Neenah to the 1978 WIAA state championship and a perfect 26-0 record . . . He also received all-conference honors in volleyball as a junior and a senior . . . Helped the North squad to a 105-103 victory in the Second Annual Basketball All-Star game . . . High school coach was Ron Einerson.

Birthdate was September 27, 1960



COACH COFIELD SAYS; Runner-up player of the year in the state of Wiscon-

sin. A player who is fundamentally sound and plays with intensity. He is an excellent shooter with range. Should make an early contribution to the program.



1979-80 WISCONSIN BASKETBALL TEAM

FRONT ROW (left to right)—Manager Stu Heifitz, Madison; Arnold Gaines, Baltimore, MD; Keith Mitchell, Taylor, MI; Claude Gregory, Washington DC; Larry Petty, New York, NY; Mark Newburg, La Crosse; Joe Chrnelich, Milwaukee; Mike Kreklow, Neenah; Gary Zinkgraf, Bethesda, MD; manager Gary Weber, Chilton.

BACK ROW (left to right)—Manager Todd Kuckkahn, Verona; graduate assistant Dean Anderson; assistant coach Todd Landrum; assistant coach Larry Reed; Bob Jenkins, Milwaukee; Steve Jacobson, Pardeeville; Dan Hastings, Drexel Hill, PA; Greg Dandridge, Whitefish Bay; John Bailey, Macon, GA; Wesley Matthews, Bridgeport, CT; assistant coach Bo Ryan; Head Coach Bill Cofield; student trainer Mark Bucher, Chicago, IL; team trainer Jim Bosanny.

1979-80 UNIVERSITY OF WISCONSIN ALPHABETICAL ROSTER

No.	Name of Player	Pos	Hgt	Wgt	Age	Class	Hometown (High School)—Coach
12	*Bailey, John	G	6-3	170	19	So	Macon, GA (Northeast)-Walter Johnson
50	***Chrnelich, Joe (C)	F	6-7	210	21	Sr	Milwaukee, WI (Pius XI)—Joe Buneta
5	Dandridge, Greg	G	6-2	170	18	Fr	Milwaukee, WI (Dominican)-Don Gosz
10	***Gaines, Arnold	G	6-4	195	22	Sr	Baltimore, MD (Lake Clifton)-Woodrow Williams
35	**Gregory, Claude	F	6-8	210	20	Jr	Washington, D.C. (Coolidge)—Frank Williams
21	**Hastings, Dan	G	6-4	185	21	Jr	Drexel Hill, PA (Monsignor Bonner)-Fran Dockerty
14	Jacobson, Steve	G	6-1	178	19	So	Pardeeville, WIBruce Hammond
32	**Jenkins, Robert (C)	G	6-3	187	22	Sr	Milwaukee, WI (Washington)—Clyde Rusk
30	Kreklow, Mike	F	6-6	190	18	Fr	Neenah, WI-Ron Einerson
11	**Matthews, Wes	G	6-1	165	20	Jr	Bridgeport, CT (Harding)-Jim Kish
41	*Mitchell, Keith	F	6-9	208	19	So	Taylor, MI (Truman)—Frank Plecas
40	***Newburg, Mark	C	6-11	225	22	Sr	LaCrosse, WI (Aquinas)—Dave Bruha
00	**Petty, Larry	C	6-9	235	21	Jr	New York, NY (Power Memorial)-Bro. T. Jensen
15	Stracka, Tim	G	6-4	195	19	So	Madison, WI (West)—Jim Stevens
44	*Zinkgraf, Gary	F	6-7	205	19	So	Bethesda, MD (Chevy Chase)—Peter Menke

Head Coach: William L. "Bill" Cofield

Assistant Coaches: Bo Ryan, Larry Reed, Todd Landrum

Senior Manager: Todd Kuckkahn *Denotes Major "W" Awards won

1979-80 UNIVERSITY OF WISCONSIN NUMERICAL ROSTER

No.	Name of Player	Pos	Hgt	Wgt	Age	Class	Hometown (High School)—Coach
00	**Petty, Larry	C	6-9	235	21	Jr·	New York, NY (Power Memorial)—Bro. T. Jensen
5	Dandridge, Greg	G	6-2	170	18	Fr	Milwaukee, WI (Dominican)-Don Gosz
10	***Gaines, Arnold	G	6-4	195	22	Sr	Baltimore, MD (Lake Clifton)-Woodrow Williams
11	**Matthews, Wes	G	6-1	165	20	Jr	Bridgeport, CT (Harding)-Jim Kish
12	*Bailey, John	G	6-3	170	19	So	Macon, GA (Northeast)—Walter Johnson
14	Jacobson, Steve	G	6-1	178	19	So	Pardeeville, WIBruce Hammond
15	Stracka, Tim	G	6-4	195	19	So	Madison, WI (West)-Jim Stevens
21	**Hastings, Dan	G	6-4	185	21	Jr	Drexel Hill, PA (Monsignor Bonner)-Fran Dockerty
30	Kreklow, Mike	F	6-6	190	18	Fr	Neenah, WI-Ron Einerson
32	**Jenkins, Robert (C)	G	6-3	187	22	Sr	Milwaukee, WI (Washington)-Clyde Rusk
35	**Gregory, Claude	F	6-8	210	20	Jr	Washington, D.C. (Coolidge)—Frank Williams
40	***Newburg, Mark	C	6-11	225	22	Sr	LaCrosse, WI (Aquinas)—Dave Bruha
41	*Mitchell, Keith	F	6-9	208	19	So	Taylor, MI (Truman)—Frank Plecas
44	*Zinkgraf, Gary	F	6-7	205	19	So	Bethesda, MD (Chevy Chase)-Peter Menke
50	***Chrnelich, Joe (C)	F	6-7	210	21	Sr	Milwaukee, WI (Pius XI)-Joe Buneta

Head Coach: William L. "Bill" Cofield

Assistant Coaches: Bo Ryan, Larry Reed, Todd Landrum

Senior Manager: Todd Kuckkahn *Denotes Major "W" Awards won

27

FINAL 1978-79 BASKETBALL STATISTICS

27 Games (12-15); Big Ten 6-12; Home 9-5; Road 3-10

Name of Player	G-GS	FG-FGA	PCT	FT-FTA	PCT	REB#	AVG	PF-D*	PTS	AVG	HG	A	TO	BLK	S	MP
Wesley Matthews	27-27	195-417	468	109-139	784	69	2.6	87-4	499	18.5	31	106	124	10	53	985.5
Big Ten	18-18	130-280	464	78- 99	788	46	2.6	64-4	338	18.8	31	72	88	7	30	676.5
Claude Gregory	27-26	168-385	436	71-106	670	236	8.7	97-7	407	15.1	28	29	101	21	45	866
Big Ten	18-17	111-251	442	42- 63	667	156	8.7	66-5	264	14.7	28	15	64	10	29	585
Joe Chrnelich	26-26	108-230	470	60- 92	652	212	8.2	95-6	276	10.6	22	42	43	3	24	879
Big Ten	18-18	75-165	455	44- 68	647	144	8.0	68-4	194	10.7	21	27	34	1	14	629.5
Larry Petty	27-27	106-204	520	55- 94	585	183	6.9	93-8	267	9.9	25	22	71	14	15	859
Big Ten	18-18	70-135	519	44- 75	587	130	7.2	63-6	184	10.2	25	16	54	9	8	609
Arnold Gaines	27-22	83-199	417	20- 38	526	75	2.8	76-4	185	6.9	17	96	88	4	29	766
Big Ten	18-13	53-123	431	17- 27	630	42	2.3	63-3	123	6.8	17	63	59	3	21	488.5
Dan Hastings	25- 5	45-116	388	13- 21	619	29	1.1	24-0	103	4.1	14	43	28	3	13	385
Big Ten	18- 5	26- 74	351	6- 13	462	17	0.9	21-0	58	3.2	14	31	18	1	9	276.5
James Smith	26- 2	27- 91	397	17- 27	630	65	2.5	49-2	71	2.7	8	26	39	5	10	352
Big Ten	16- 1	20- 54	370	8- 14	571	32	2.0	27-1	48	3.0	8	10	25	2	7	199.5
Keith Mitchell	25- 0	18- 51	353	7- 14	500	60	2.4	58-4	43	1.7	11	5	17	4	6	204
Big Ten	16- 0	7- 23	304	4- 7	571	31	1.9	31-2	18	1.1	5	2	7	1	3	114
John Bailey	10- 0	3- 13	231	8- 9	889	3	0.3	14-0	14	1.4	4	6	6	2	6	44.5
Big Ten	6- 0	3- 7	429	2- 3	667	1	0.2	5-0	8	1.3	4	2	2	0	3	21.5
Robert Jenkins	5- 0	3- 8	375	2- 2	1000	4	0.8	1-0	8	1.6	6	2	4	0	1	25
Big Ten	2- 0	0- 0	000	2- 2	1000	0	0.0	0-0	2	1.0	2	1	0	0	0	4
Mark Newburg	4- 0	2- 5	400	0- 0	000	7	1.8	4-0	4	1.0	2	0	2	0	1	28
Big Ten	2- 0	0- 2	000	0- 0	000	3	1.5	2-0	0	0.0	0	0	1	0	1	13
Gary Zinkgraf	3- 0	1- 3	333	1- 2	500	5	1.7	1-0	3	1.0	3	0	1	0	0	21
Tim Stracka	2- 0	1- 7	143	0- 1	000	2	1.0	3-0	2	1.0	2	0	0	0	0	15
John Beets	1- 0	0- 1	000	0- 0	000	0.	0.0	0-0	0	0.0	0	0	0	0	0	
BADGER TOTALS	27-135	760-1728	440	363-545	666	1048#	38.8	652-33	1883	69.7	95	377	495	66	203	5425
Big Ten	18- 90	495-1114	444	247-371	666	674#	37.4	415-24	1237	68.7	95	239	363	34	127	3625
OPPONENTS	27-135	776-1604	484	433-603	718	993#	36.8	609-17	1985	73.5	102	427	528	112	147	5425
Big Ten	18- 90	527-1021	516	293-396	740	604#	33.6	379-11	1347	74.8	84	302	339	73	104	3625

#Includes Team Rebounds—Wisconsin - 98 (Big Ten - 69); Opponents - 85 (Big Ten - 54)
Deadball Rebounds—Wisconsin - 58 (Big Ten - 40); Opponents - 49 (Big Ten - 32)

*Disqualification on Fouls

Attendance: At Home - 114,945 (14 dates) 8,210 avg.; On Road - 142,875 (13 dates) 10,988 avg. Total - 257,820 (9,479 average)

WISCONSIN BASKETBALL RECORD FOR 1978-79

			Badgers Game-by-Game	in 1978-7	79 (12-15, WIS	6-12)	OP				ne-by-Game rounding Le	Scoring and	
Date:	Place:		Result:		FG%	FT%	FG%	FT%	Att.	Scoring	Pts	Rebounding	No
Nov 24	Madison	74	UW-Milwaukee	55	391	545	364	750	7,606	Matthews	26	Gregory	15
Nov 28	New York, NY	73	St. John's	68	484	688	403	737	3,074	Gregory	19	Gregory	9
Dec 1	Madison	89	Long Island	70	452	722	375	710	6,036	Gregory	17	Gregory	11
Dec 2	Madison	66	St. Louis	63	426	824	473	786	6,237			Gregory,	
D00 L	madion		161							Gregory	15	Chrnelich	7
Dec 9	Madison	79	Loyola (Chicago)	74	468	618	366	636	6,800	Matthews	28	Gregory	10
Dec 16	Chicago, IL	78	DePaul	84	515	800	466	837	5,115	Gregory	22	Petty	9
Dec 23	Madison	65	Marquette	52	522	548	361	571	12,204	Matthews	16	Chrnelich	12
Dec 28	Louisville, KY	53	Louisville	70	304	611	459	538	12,961	Gregory	17	Chrnelich	11
Dec 29	Louisville, KY	69	Oral Roberts	102	370	789	563	800	12.504	Matthews	27	Gregory	9
Jan 4	East Lansing, MI	55	Michigan State	84	319	563	589	720	10,004	Matthews,			
201 100										Chrnelich	14	Petty	14
Jan 6	Columbus, OH	71	Ohio State	82	407	563	500	696	13,489	Matthews	21	Chrnelich	16
Jan 11	Madison	95	Northwestern	82	620	825	431	769	5,930	Gregory	22	Gregory	14
Jan 13	Madison	77	Michigan	66	524	647	403	800	7,711	Gregory	28	Gregory	12
Jan 18	Madison	74	Illinois	81	438	818	586	765	12,204	Petty	25	Petty	12
Jan 20	Minneapolis, MN	72	Minnesota	82	464	769	673	571	16,873	Matthews	24	Petty	12
Jan 25	Bloomington, IN	61	Indiana	82	387	650	596	625	13,129	Matthews	19	Chrnelich	11
Jan 27	West Lafayette, IN	60	Purdue (TV)	73	426	571	492	625	14,123	Matthews	19	Petty	11
Feb 1	Madison	64	lowa	70	456	750	490	833	7,737	Matthews	18	Chrnelich	12
Feb 3	Madison	48	Purdue	54	488	667	474	750	8,716	Gregory	14	Gregory	7
Feb 8	Madison	72	Minnesota	74	456	588	571	692	6,885	Petty	20	Gregory	10
Feb 10	Iowa City, IA	65	Iowa (TV)	79	406	650	524	619	13,330			Gregory,	
										Matthews	24	Chrnelich	14
Feb 15	Champaign, IL	64	Illinois	81	319	606	536	778	12,880	Matthews	23	Petty	14
Feb 17	Madison	62	Indiana (ot)	68	466	471	489	827	8,061	Gregory	20	Chrnelich	12
Feb 22	Ann Arbor, MI	66	Michigan	65	484	667	500	500	13,009	Matthews	31	Chrnelich	10
Feb 24	Evanston, IL	72	Northwestern	70	518	609	500	952	2,384	Matthews	23	Chrnelich	5
Mar 1	Madison	76	Ohio State	73	435	696	443	733	7,439	Gregory	23	Chrnelich	14
Mar 3	Madison	83	Michigan State	81	485	633	559	682	11,379	Gregory	25	Gregory	16

FINAL	19	79	BIG	TEN	STA	UND	INGS
H H H W A T & Bear	1 0			1 has 1 W	V 1 F	\neg	11400

		((Confere	ence)			Орр	Орр		All Game	es)
		W	L	Pct	Pts	Ave	Pts	Avg	W	L	Pct
1.	Michigan State	13	5	.722	1259	69.4	1108	61.6	26	6	.813
	Purdue	13	5	.722	1312	72.9	1156	64.2	27	8	.771
	lowa	13	5	.722	1190	66.1	1101	61.2	20	8	.714
4.	Ohio State	12	6	.667	1301	72.3	1264	70.2	19	12	.613
5.	Indiana	10	8	.556	1174	65.2	1128	62.7	22	12	.647
6.	Michigan	8	10	.444	1172	65.1	1211	67.3	15	12	.556
7.	Illinois	7	11	.389	1137	63.2	1174	65.2	19	11	.633
8.	Wisconsin	6	12	.333	1237	68.7	1347	74.8	12	15	.444
	Minnesota	6	12	.333	1207	67.1	1314	73.0	11	16	.408
10.	Northwestern	2	16	.111	1138	63.2	1316	73.1	6	21	.222

TEAM STATISTICS (Conference Games Only)

	FIELD GOAL	PERCENTAGE				OPPONENTS' FIE	LD GOAL PERCE		
		FG	FGA	Pct.	121.		FG	FGA	Pct.
1.	Michigan State	477	946	.504	1.	Illinois	441	1033	.427
2.	Indiana	449	904	.497	2.	Indiana	469	1080	.434
3.	Purdue	462	938	.493	3.	0	454	1014	.448
4.	Michigan	483	1016	.475	4.	lowa	467	1030	.453
5.		529	1119	.473	5.	Ohio State	495	1087	.455
6.	Iowa	505	1088	.464		Purdue	444	968	.459
7.		516	1120	.461	7.	Michigan	506	1074	.471
8.		495	1114	.444	8.	Northwestern	515	1055	.488
9.	Illinois	489	1117	.438	9.	Minnesota	526	1067	.502
10.	Northwestern	450	1057	.426	10.	Wisconsin	527	1021	.516
				.,,_,		REBOUI	ND AVERAGE		THE NAME OF THE PARTY OF
	FREE INKUI	N PERCENTAGE		D.I			Rb	Opp	Mar-
		FT	FTA	Pct		W.	Avg	Avg	gin
	lowa	302	415	.728		Wisconsin	37.4	33.6	+3.8
2.	Indiana	276	380	.726		Purdue	31.6	29.4	+2.2
3.	Michigan State	305	428	.713	3.	Illinois	38.8	36.7	+2.1
4.	Minnesota	175	249	.709	4.	Ohio State	36.7	35.4	+1.3
5.	Purdue	266	379	.702	5.	Michigan State	34.8	34.0	+0.8
6.	Northwestern	238	341	.698	6.	Indiana	34.2	34.7	-0.5
7.	Ohio State	243	351	.692	7.	Minnesota	33.9	34.8	-0.9
8.	Illinois	159	237	.671		lowa	37.5	38.6	-1.1

ALL-TEAM vs. TEAM RECORDS.

.666

.654

1905 through 1979

9. Northwestern

10. Michigan

34.8

31.3

37.8

35.3

-3.0

-4.0

NOTE: Read across for wins, down for losses

91	Chi	III	Ind	Iowa	Mich	MSU	Minn	NU	OSU	Pur	Wis	Won	Lost	Pct
Chi	-	30	12	13	10	LI	25	22	16	20	20	168	296	362
III	39	N. T.	49	44	49	21	68	72	66	57	70	535	423	558
Ind	24	51	-	64	59	31	55	61	60	49	54	508	399	560
lowa	33	41	42	28 _201	34	23	53	62	44	44	48	424	441	490
Mich	27	46	33	49	1	27	45	59	44	38	51	419	403	510
MSU	-	25	16	26	23	- 0	22	29	27	18	25	211	219	491
Minn	38	48	45	68	42	26	- 1	58	32	56	67	480	469	506
NU	25	29	35	41	41	20	40		37	29	45	342	566	377
OSU	28	43	51	40	58	19	47	66	_	49	48	449	421	516
Pur	36	58	71	50	46	28	55	73	54	-	62	533	408	566
Wisc	46	52	45	46	41	24	59	64	41	48	_	466	490	487

Playoff games of 1908, 1968 and 1974 are not included in above totals.

247

206

371

315

9. Wisconsin

10. Michigan

INDIVIDUAL SCORING LEADERS

(Conference Games Only)

		(0,	omere	iice (Jailles	Olliy)		DE		DI	
		G	EC ECA	Dot	FT-FTA	Dat	Reb	PF	Die	Pts	u:
1	Ina Barry Carroll DIID		FG-FGA	Pct		Pct	Avg	Avg	Pts	Avg	Hi
-	Joe Barry Carroll, PUR	18	172-294		85-123	.691	10.4	2.6	429	23.8	36
	Mike Woodson, IND	18	154-294		97-130	.746	5.8	2.7	405	22.5	48
000	Herb Williams, OSU	18	151-281		63-92	.685	10.5	1.7	365	20.3	34
	Kelvin Ransey, OSU	18	156-301		51-70	.729	3.6	3.2	363	20.2	33
	Ronnie Lester, IOWA	18	131-261		92-110	.836	2.6	2.4	354	19.7	31
	Kevin McHale, MINN	18	143-280		60-72	.833	8.7	3.2	346	19.2	32
- 2	. Wesley Matthews, WIS	18	130-280		78-99	.788	2.6	3.6	338	18.8	31
	Earvin Johnson, MSU	18	96-213		125-151	.828	7.5	2.4	317	17.6	26
	Mike McGee, MICH	18	119-272		61-90	.678	4.9	3.2	299	16.6	33
	Gregory Kelser, MSU	18	123-241		49-81	.605	8.5	3.3	295	16.4	29
	. Claude Gregory, WIS	18	111-251		42-63	.667	8.7	3.7	264	14.7	28
	. Jerry Sichting, PUR	18	95-195		59-67	.881	2.3	2.3	249	13.8	26
	Phil Hubbard, MICH	18	98-205		49-85	.576	8.4	4.0	245	13.6	21
2022	. Jay Vincent, MSU	18	97-192		27-51	.529	4.7	3.3	221	12.3	25
-	. Mark Smith, ILL	18	85-181		41-57	.719	5.9	3.2	211	11.7	28
16	. William Mayfield, IOWA	18	85-188		38-62	.613	7.6	3.3	208	11.6	18
17	. Kevin Boyle, IOWA	18	82-189	.434	39-53	.736	7.3	2.2	203	11.3	19
18	. Trent Tucker, MINN	18	89-181	.492	17-26	.654	3.4	3.5	195	10.8	18
	Mark Hall, MINN	18	82-156	.526	31-45	.689	2.6	2.0	195	10.8	23
20	. Joe Chrnelich, WIS	18	75-165	.455	44-68	.647	8.0	3.8	194	10.7	21
21	. Larry Petty, WIS	18	70-135	.519	44-75	.587	7.2	3.5	184	10.2	25
22	. Eddie Johnson, ILL	18	85-231	.368	13-26	.500	5.2	2.6	183	10.2	20
23	. Ray Tolbert, IND	18	73-155	.471	34-52	.654	6.7	2.8	180	10.0	20
	. Rod Roberson, NU	18	69-181		37-58	.638	3.9	2.2	175	9.7	20
- 212	. Mike Campbell, NU	18	83-167		7-14	.500	4.8	2.6	173	9.6	16
	Rob Judson, ILL	18	76-151		21-23	.913	2.2	2.1	173	9.6	14
	Carter Scott, OSU	18	64-154		45-54	.833	4.2	3.6	173	9.6	19
	FIELD GOAL A			0.0						0.0	10
	FIELD GOAL A	FG	FGA	Pct		2 8	REBOUND	AVER		Ave	u:
1	Marty Bodnar, MICH	76	126	.603	1. Herb	Williams	USU	1		ALL PROPERTY AND ADDRESS OF THE PARTY AND ADDR	Hi
	Joe B. Carroll, PUR	172	294	.585	2. Joe B			1			16 15
	Herb Williams, OSU	151	281	.537	3. Kevin			1			
	Mark Hall, MINN	82	156	.526							13
1	Mike Woodson, IND	154	294	.524	5. Grego	e Gregor		1			16
7223	Alan Hardy, MICH	72	138	.522				1			14
7	Kelvin Ransey, OSU	156	301	.518	6. Phil F			1			15
-	Kevin McHale, MINN	143	280		7. Joe C			1			16
-	Gregory Kelser, MSU	123		.511	8. Wm. I			1			14
	Jay Vincent, MSU		241	.510	9. Earvir			1			13
		97	192	.505	10. Kevin			1			19
	Rob Judson, ILL Ronnie Lester, IOWA	76	151	.503	11. Larry			1			14
12.		131	261	.502	12. Neil E	sresnana		1		6.9	18
	FREE THROW A		ETA	Dal			ASSIST				
1	Janus Manifles MII	FT	FTA	Pct	1 Family		MOU	(-	Hi
	Jerry Marifke, NU	46	52	.885	1. Earvir			1			14
	Jerry Sichting, PUR	59	67	.881	2. Ronni			1			11
	Ronnie Lester, IOWA	92	110	.836	3. Brian			1			15
4.	Kevin McHale, MINN	60	72	.833	4. Butch			1			9
	Dick Peth, IOWA	50	60	.833	5. Jerry			1			8
-	Carter Scott, OSU	45	54	.833	6. Leo R			1			11
	Earvin Johnson, MSU	125	151	.828	7. Randy			1			9
	Wesley Matthews, WIS	78	99	.788	8. Wesle			1	8 72	4.0	11
	Mike Woodson, IND	97	130	.746	9. Kelvir			1	8 69	3.8	7
	Bob Klaas, NU	51	69	.739	10. Mark			1	8 67		10
	Kevin Boyle, IOWA	39	53	.733	11. Carte			1	8 66	3.6	10
12	Kelvin Ransey, OSU	51	70	.729	12. Arnol	d Gaines.	. WIS	1	8 63	3.5	9

MEET THE WISCONSIN OPPONENTS

OKLAHOMA CITY Friday, November 30, 1979 at Madison—9:00 p.m. CST

Location: Oklahoma City, Oklahoma

Enrollment: 2,500

Arena: State Fair Arena (11,000)
Conference: Midwestern City

Nickname: Chiefs
Colors: Blue and White
President: Dr. Jerald Walker
Athletic Director: Ken Trickey

Sports Information Director: Bob Colvin (Office: AC

405 521-5303)

Head Coach: Ken Trickey (Middle Tennessee, 1955) Career Record: 15 Years, Won 218, Lost 128 Oklahoma City Record: First Year as Head Coach

Assistant Coach: Gene Andruss 1978-79 Record: 18-11 Overall

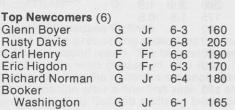
Series Record: First Meeting between the two schools in basketball



Ken Trickey

PLAYERS

Returning Lettermen (8); Lettermen Lost (3)									
Name	Pos	Yr	Hgt	Wgt	Pts	Reb			
Marion Bellamy	F	Sr	6-6	210	5.9	10.7			
Bobby Chadick	F	Jr	6-5	195	1.7	2.0			
Ernie Hill	G	Sr	6-4	190	26.6	4.9			
Mike Jackson	F	Jr	6-5	175	3.4	2.4			
Harold Jones	F	Jr	6-5	195	9.0	6.4			
Steve Koerber	F	Sr	6-4	190	0.6	1.4			
Bobby Maples	F	Jr	6-7	220	1.7	2.9			
David Will	C	So	6-8	225	3.0	3.7			





Ernie Hill

The Oklahoma City Outlook

Ken Trickey takes over the Oklahoma City program that finished 18-11 last season and third in the Transamerica conference tournament. Leading a trio of returning starters is Ernie Hill, a 6-4 senior guard who averaged 26.6 points a game to rank the second highest returning scorer in the country. The other returning starters are 6-6 forward Marion Bellamy, who had a 5.9 scoring average and 10.7 rebound average, and 6-5 forward Harold Jones, who hit 9.0 points a game.

Four junior college players could be the key to the Chiefs success. They are 6-8 center Rusty Davis, 6-1 guard Booker Washington, 6-4 guard Richard Norman, and 6-3 guard Glenn Boyer. All four averaged 15 points or better for their

respective schools.

EAST TENNESSEE STATE Saturday, December 1, 1979 at Wisconsin Invitational, Madison—7:00 or 9:00 p.m. CST

Location: Johnson City, Tennessee

Enrollment: 10,000

Arena: Memorial Center (12,000)

Conference: Southern Nickname: Buccaneers Colors: Blue and Gold

President: Dr. Arthur H. DeRosier Athletic Director: Madison Brooks

Sports Information Director: John Cathey (Office: AC 615 929-4220 Home: AC 615 926-5302; Press Box: AC 615 929-5329)

Head Coach: Jim Hallihan (Miami of Ohio, 1967) Career Record: One Year, Won 16, Lost 11 East Tennessee State Record: One Year, Won 16,

Assistant Coaches: Harry Krohn and Henry Argabrite

1978-79 Record: 16-11 Overall


Series Record: This marks the first meeting between the two schools in basketball.

PLAYERS

Returning Letterm Name	en (9) Pos		termen Hgt	Lost Wgt	(3) Pts	Reb
Scott Place	F	Sr	6-6	215	12.7	8.2
Winfred Reid	G	So	6-3	180	12.4	3.2
Joe Perry	F	Sr	6-8	185	5.9	3.1
Richard Bragg	G	Sr	6-5	205	5.5	1.6
George						
Underwood	C	Jr	6-7	188	4.5	3.2
Craig Lester	C	So	6-9	230	3.1	2.2
Charles Thaxton	F	Jr	6-5	200	3.3	1.8
Terry Poindexter	G	Sr	5-10	175	1.8	0.6
Jim Smith	F	Sr	6-7	192		
Top Newcomers (5)					
Troy Lee Mikell	G	Fr	6-1	180		
Andre Motley	F	Fr	6-6	200		
Marc						
Quesenberry	G	Fr	6-1	170		
Rusty Poole	G	Jr	6-0	180		
Clint Smith	F	Jr	6-6	214		



Jim Hallihan



Scott Place

The East Tennessee State Outlook

The Buccaneers are facing their first season of championship consideration in the Southern Conference with depth in every position, a lot of experience and what should be a good running game, but will be lacking in rebounding strength. Scott Place, Winfred Reid, and Joe Perry head up an experienced group of lettermen who will be going all out to win their first Southern Conference crown. There are several question marks facing the Buccaneers this season and those include the health of Jim Smith, the leading scorer of two years ago, and how well the five newcomers can contribute to the cause. Place, a 6-5 senior led the Buccaneers in scoring with a 12.7 average, while sophomore Winfred Reid had a 12.4 average as a freshman.

UW-MILWAUKEE Saturday, December 1, 1979 at Wisconsin Invitational, Madison—7:00 or 9:00 p.m. CST

Location: Milwaukee, Wisconsin

Enrollment: 23,000

Arena: Klotsche Arena (3,800)
Conference: Independent
Nickname: Panthers
Colors: Gold and Black
Acting Chancellor: Dr. Leon Sch

Acting Chancellor: Dr. Leon Schur Athletic Director: James Harding

Sports Information Director: Stan Blackford (Office:

AC 414 963-5150; Home: AC 414 961-1998)

Head Coach: Bob Gottlieb (Ohio State, 1962) Career Record: Six Years, Won 88, Lost 74


UW-Milwaukee Record: Four Years, Won 53, Lost 53

Assistant Coach: Jay Williams 1978-79 Record: 8-18 Overall

Series Record: Wisconsin leads the all-time series with 9 wins and no losses. The Badgers won last year's meeting 74-55.



Returning Letter Name		Yr		Wgt	Pts	Reb
Booker Jones	G	So	6-4	190	9.8	4.9
Kirk Tatge	F-C	Sr	6-10	220	7.2	4.3
Tim Cullen	G	Sr	6-3	175	3.4	1.5
Top Newcomers	(4)					
Bob Flood	F	Ir	6-5	205		





Bob Gottlieb



Booker Jones

The UW-Milwaukee Outlook

This will be a rebuilding season for the Panthers, as only three lettermen from last year's squad return. The biggest losses were Gerald Hardnett, the all-time UWM scorer, who graduated, and Brian Nyenhuis, who transferred to Marquette. Leading the Panthers are soph Booker Jones, who is switching to the guard position after a fine first year. He, along with senior Tim Cullen, should give coach Bob Gottlieb a strong backcourt. Junior forward Russ Schlundt, who returns after missing last season, and transfer Dave Weber give the Panthers solid shooting, but again, the key problem is rebounding. The top two boardmen have graduated and Kirk Tatge, along with Schlundt will have to pick up the slack.

DePAUL

Wednesday, December 5, 1979 at Chicago, IL - 8:00 p.m. CST

Location: Chicago, Illinois

Enrollment: 12,000

Arena: Alumni Hall (5,332)
Conference: Independent
Nickname: Blue Demons
Colors: Scarlet and Royal Blue

President: Very Rev. John R. Cortelyou, C.M. Athletic Director: Rev. Robert Gielow, C.M.

Sports Information Director: Glenn Coble (Office: AC 312 321-8415; Home: AC 219 464-3256; Press Box: AC 312 321-8415)

Head Coach: Ray Meyer (Notre Dame, 1938) Career Record: 37 Years, Won 597, Lost 333 DePaul Record: 37 years, Won 597, Lost 333


Assistant Coaches: Joe Meyer, Dr. Ken Sarubbi, Jim Molinari


1978-79 Record: 26-6 Overall, Fourth Place in NCAA Tournament

Series Record: DePaul leads the all-time series with five wins and one loss. The Blue Demons won last year's meeting in Chicago 84-78 on December 16.



Name	Pos	Yr	Hgt	Wgt	Pts	Reb
Mark Aguirre	F	So	6-7	235	24.0	7.6
Clyde Bradshaw	G	Jr	6-0	170	11.0	3.9
Sam Manella	F	So	6-5	220	1.1	1.1
Dennis McGuire	F	Jr	6-7	195	3.9	1.3
James Mitchem	C-F	Sr	6-9	215	8.3	5.8
Dennis Moore	G	Jr	6-1	175	2.3	0.7
Chris Nikitas	G	So	6-2	190	1.4	0.5





Three of the "Iron Men" return from last season's fourth place finish in the NCAA finals. Clyde Bradshaw will guide the Demons again this year with his cool no-nonsense manner and ability to anticipate the opposition. 6-9 center Jim Mitchem is back for his final season of college ball as the most improved Demon last year and is a good outside shooter. Rounding out the starters is sophomore sensation Mark Aguirre, the nation's leading freshman scorer and "Freshman of the Year".

The Blue Demons will rely on their excellent recruiting year, including all-Everything players Teddy Grubbs and Terry Cummings. Grubbs, an all-American, was one of the most sought after forwards in the nation along with Cummings. Vying for the open guard spot will be Chris Nikitas and two newcomers, JC transfer Skip Dillard and Bernard Randolph.



Ray Meyer



Mark Aquirre

ALABAMA Saturday, December 8, 1979 at Madison - 1:35 p.m. CST

Location: Tuscaloosa. Alabama

Enrollment: 17.500

Arena: Memorial Coliseum (15,043)

Conference: Southeastern Nickname: Crimson Tide Colors: Crimson and White President: Dr. David Mathews Athletic Director: Paul W. Bryant

Sports Information Director: To Be Announced (Office: AC 205 348-6084; Press Box: AC 205 348-6084)

Head Coach: C. M. Newton (Kentucky, 1954) Career Record: 23 Years, Won 362, Lost 248 Alabama Record: 11 Years, Won 193, Lost 111

Assistant Coaches: Wimp Sanderson and John

1978-79 Record: 22-11 Overall, 11-7 Southeastern,

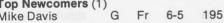
Third Place in NIT

Series Record: This marks the first meeting between the schools in basketball.

PLAYERS

Returning Lettermen (8); Lettermen Lost (4) Name Pos Yr Hgt Wgt Pts Reb									
POS	11	пу	wyt	L 12	Hen				
F	So	6-6	220	14.5	7.4				
F	Jr	6-7	205	10.7	3.7				
G	Sr	6-1	175	10.2	2.5				
G	Sr	6-5	200	6.0	3.0				
G	So	5-11	185	7.9	1.0				
C	So	6-9	220	3.9	3.6				
F	So	6-7	200	1.3	0.8				
F	So	6-8	215	0.4	0.3				
	FGGGCF	F So F Jr G Sr G Sr G So C So F So	F So 6-6 F Jr 6-7 G Sr 6-1 G Sr 6-5 G So 5-11 C So 6-9 F So 6-7	F So 6-6 220 F Jr 6-7 205 G Sr 6-1 175 G Sr 6-5 200 G So 5-11 185 C So 6-9 220 F So 6-7 200	F So 6-6 220 14.5 F Jr 6-7 205 10.7 G Sr 6-1 175 10.2 G Sr 6-5 200 6.0 G So 5-11 185 7.9 C So 6-9 220 3.9 F So 6-7 200 1.3				

Top Newcomers (1) Mike Davis





C. M. Newton



Eddie Phillips

The Alabama Outlook Alabama lost the Southeastern Conference's top player, Reggie King, but returns four starters from the team that finished third in the NIT and won 22 games for the sixth time in the past seven years. Sophomore Eddie Phillips was the SEC Freshman of the Year last season. Ken Johnson and Robert Scott will be starting for the third year for 'Bama, while Joe Hancock will be starting for the second year after an all-America junior college career. In addition to Phillips, four other sophomores lettered as freshmen and are expected to see considerable playing time this year, particularly 6-9 center Phillip Lockett, who will likely take King's place in the Tide starting lineup. Alabama is primarily a fast break with motion offensive team, man-to-man defensive team. The Tide got a jump on most basketball teams this year as 'Bama spent two weeks playing the Japanese National Team in Japan in the summer.

EASTERN MICHIGAN Wednesday, December 12, 1979 at Madison - 7:35 p.m. CST

Location: Ypsilanti, Michigan

Enrollment: 18,000

Arena: Bowen Field House (5,500)

Conference: Mid-American

Nickname: Hurons

Colors: Dark Green and White President: Anthony H. Evans Athletic Director: Alex Agase

Sports Information Director: Jim Streeter (Office: AC 313 487-4400; Home: AC 313 485-3221; Press Box: AC 313 487-2323)

010401-2020)

Head Coach: Jim Boyce (Detroit, 1967)

Career Record: First Year as Collegiate Head Coach Eastern Michigan Record: First Year as Head Coach Assistant Coaches: Roger Blalock and Chris Wolfe 1978-79 Record: 9-18 Overall; 5-11 Mid-American, 9th Place

Series Record: First Meeting between the two schools in basketball



Jim Boyce

PLAYERS

Name	Pos	Yr	Hgt	Wgt	Pts	Reb
Tim Bracey	G	Jr	6-3	185	9.7	3.4
Greg Floyd	F	Sr	6-5	180	10.2	6.2
Aaron Fowler	F	Sr	6-3	195	8.2	5.4
Wendell Jackson	F	Jr	6-4	185	1.9	0.7
Kelvin Justice	G	Sr	6-4	205	4.5	1.9
Pat Miller	F	Jr	6-7	205	3.2	2.2
Dan Smith	C	Sr	6-6	222		
Hank Wiggins	G	Sr	5-10	178	9.6	1.6





Greg Floyd

The Eastern Michigan Outlook

The Eastern Michigan basketball team will have a "new look" for the 1979-80 season with a new coach and seven new players on the roster. Jim Boyce, an assistant at the University of Michigan, takes over a team that lost only three lettermen last season. Boyce is looking to count on forwards Greg Floyd, Aaron Fowler, Pat Miller and Wendell Jackson along with backcourt men Hank Wiggins, Tim Bracey, and Kelvin Justice. Eastern will tackle a 26-game regular season schedule and compete in the first MAC post season tournament.

MARQUETTE

Saturday, December 15, 1979 at Milwaukee, WI—8:00 p.m. CST

Location: Milwaukee, Wisconsin

Enrollment: 13,600

Arena: Milwaukee Arena (10,938)

Conference: Independent Nickname: Warriors Colors: Blue and Gold

President: Rev. John F. Raynor, S.J. Athletic Director: Hank Raymonds

Sports Information Director: Betsy Bjalobok (Office:


AC 414 224-7447)

Head Coach: Hank Raymonds (St. Louis, 1949)
Career Record: Eight Years, Won 157, Lost 58
Marquette Record: Two Years, Won 46, Lost 11
Assistant Coaches: Rick Majerus and Gerald Oliver
1978-79 Record: 22-7 Overall

Series Record: Wisconsin defeated the Warriors last season 65-52 in Madison to snap a fifteen game losing streak that dated back to January 28, 1969 and leads the series with 44 wins to 40 losses.



Hank Raymonds



Sam Worthen

PLAYERS

Returning Letterr Name	Pos	Yr	Hgt	Wgt	Pts	Reb
Robert Byrd	F	Sr	6-6	190	5.5	6.2
Tony Davis	G	Jr	6-2	170	1.2	0.8
Artie Green	G	Jr	6-1	195	2.9	0.9
Larry Hatchett	G	Jr	6-2	175	1.2	0.5
Oliver Lee	F	Jr	6-6	195	6.8	2.7
Greg Shimon	F	So	6-5	185	1.3	0.7
Michael Wilson	G	So	6-3	175	5.8	2.4
Sam Worthen	Ğ	Sr	6-5	195	12.1	3.9

Top Newcomers (1)
Terrell Schlundt F Fr 6-7 210

The Marquette Outlook

Despite the loss of forward Bernard Toone and center Odell Ball, the Marquette Warriors will be looking to continue their winning tradition. With three starters returning and with the expected offensive punch of junior Oliver Lee, Marquette will be trying to continue its streak of post-season tournament ap-

pearances and 20-plus victory seasons.

Coach Hank Raymonds has indicated that he will play his best five players, which means that Lee will most likely be at the pivot spot despite his lack of height. Also back are All-American candidate Sam Worthen, the all-time single season assist leader, sophomore Michael Wilson at guard and senior forward Robert Byrd, the Warriors' best defensive player. Sophomore center Dean Marquardt will miss the 1979-80 season due to injuries sustained in a summer auto accident.

The Warriors will rely on their quickness to carry them to a fourteenth straight 20 win season and post season tournament bid. The major stumbling block for this goal is rebounding. Without a big man, Marquette will have to scrap on the

boards in order to have a successful season.

CLEVELAND STATE Saturday, December 22, 1979, at Madison—1:35 p.m. CST

Location: Cleveland, Ohio Enrollment: 17,000 Arena: Public Hall (8,000) Conference: Independent

Nickname: Vikings

Colors: Forest Green and White President: Dr. Walter B. Waetjen Athletic Director: Robert F. Busbey

Sports Information Director: Merle Levin (Office: AC

216 687-4818; Home: AC 216 442-7167)

Head Coach: Ray Dieringer (Dayton, 1956) Career Record: Ten Years, Won 90, Lost 162

Cleveland State Record: Ten Years, Won 90, Lost 162 Assistant Coaches: Tom McMahon, Larry Shyatt,

Scott Duncan

1978-79 Record: 15-10 Overall

Series Record: First Meeting between the two schools

in basketball.



Ray Dieringer

PLAYERS

Pos)); Le Yr	tterme Hgt	n Losi Wgt	t (3)	Reb
F	Sr	6-4	192	10.1	3.7
G	Jr	6-1	170	18.7	4.6
G	Sr	5-10	160	2.3	0.7
F	So	6-5	205	1.2	0.5
F	So	6-7	215	3.7	3.7
C	Jr	7-0	230	0.6	1.6
F	Jr	6-8	190	1.9	1.6
C	Sr	6-9	210	3.5	2.3
F	So	6-5	185	6.6	3.4
	F G G F F C F C	F Sr G Jr G Sr F So C Jr F Jr C Sr	F Sr 6-4 G Jr 6-1 G Sr 5-10 F So 6-5 F So 6-7 C Jr 7-0 F Jr 6-8 C Sr 6-9	F Sr 6-4 192 G Jr 6-1 170 G Sr 5-10 160 F So 6-5 205 F So 6-7 215 C Jr 7-0 230 F Jr 6-8 190 C Sr 6-9 210	F Sr 6-4 192 10.1 G Jr 6-1 170 18.7 G Sr 5-10 160 2.3 F So 6-5 205 1.2 F So 6-7 215 3.7 C Jr 7-0 230 0.6 F Jr 6-8 190 1.9 C Sr 6-9 210 3.5



Frank Edwards

Top	Newcomers	(4)
. 01	1401100111010	(7)

James Jones	F-C	Jr	6-9	210
Bob Lowrie	G	So	6-0	180
Lee Reed	G	Fr	6-0	160
Rick Rosnack	o En	Jr	6-5	185

The Cleveland State Outlook

Four of the five starters and all but one of the top replacements from the Vikings best team return, while three of the four newcomers are transfers with college experience. Lightning-quick Frank Edwards heads the list of returnees. The New York City junior is CSU's sixth leading scorer and only 66 points away from the 1,000 point club. Joining Edwards in the backcourt is Tennessee transfer Bob Lowrie, considered a good ballhandler and passer.

Up front, slender 6-10 sophomore Darren Tillis is looking for the limelight after an impressive rookie campaign. Senior Andre Battle and sophomore Mike Sweeney will fight for the other side of the lane, while 7-0 Paul Roba, 6-9 Scott

Rose, and 6-8 Carl Roberson will battle for the land of the giants.

MORGAN STATE Sunday, December 23, 1979 at Madison - 1:35 p.m. CST

Location: Baltimore, Maryland

Enrollment: 5,000

Arena: Hill Fieldhouse (7,500) Conference: Mid-Eastern

Nickname: Bears

Colors: Blue and Orange

President: Dr. Andrew Billingsley
Athletic Director: Earl Banks

Sports Information Director: Joe McIver (Office: AC 301 444-3266; Home: AC 301 727-4199; Press Box: AC

301 444-3050)

Head Coach: Gus Guydon (Drake, 1963) Career Record: One Year, Won 18, Lost 12 Morgan State Record: One Year, Won 18, Lost 12

Assistant Coaches: To Be Named

1978-79 Record: 18-12 Overall; 6-6 MEAC (Third

Place)

Series Record: First Meeting between the two schools in basketball.



Byron Witherspoon

PLAYERS

Returning Lettermen (5): Lettermen Lost (3) Name Pos Yr Hat Wat Pts Reb Rob Brown G Sr 5-10 155 6.5 2.2 F 0.9 Al Bussie 6-7 200 0.8 Jr **Erwin Thomas** G Jr 6-3 168 2.2 1.4 180 2.6 0.6 Marty Tove Jr 6-4 Byron Sr 7.5 Witherspoon C-F 6-7 205 7.3 Top Newcomers (3) 190 Rob Barber 6-1 Yarharbough Fr Roberts 6-4 170 Jefferv Tucker F Fr 6-6 220

The Morgan State Outlook

Gus Guydon, in his first year of coaching at Morgan State enjoyed being ranked the number one team in Division II basketball for two weeks. The Bears appear to be in a rebuilding year, as the top three scorers have been lost through graduation. Returning are starters Byron Witherspoon, who averaged 7.3 points and 7.5 rebounds a game in the middle and Rob Brown, the team's playmaker, who tallied 6.5 points and 3.5 assists a game. Coach Guydon recruited some of the best talent in the area, grabbing Rob Barber, Yarharbough Roberts, and Jeffery Tucker, who all played for nationally ranked high schools. Red-shirt Aaron Wells should contribute to Morgan State's success in 1979-80.

ARMY December 27 - 30, 1979 at Rainbow Classic, Honolulu, HI

Location: West Point, New York

Enrollment: 4,200

Arena: Army Field House (3,500) Conference: Independent

Nickname: Cadets

Colors: Black, Gold and Grav

Chancellor: LTG Andrew J. Goodpaster Athletic Director: Raymond P. Murphy

Sports Information Director: Bob Kinney (Office: AC 914 938-3303; Home: AC 914 564-0696; Press Box:

914 938-3593)

Head Coach: Mike Krzyzewski (Army, 1969) Career Record: Four Years, Won 64, Lost 42 Army Record: Four Years, Won 64, Lost 42

Assistant Coaches: Pete Gaudet, Bobby Dwyer, and

Chuck Swenson

1978-79 Record: 14-11 Overall

Series Record: This marks the first meeting between

the two schools in basketball.

PLAYERS

Bob Ewing

Returning Lettermen (4); Lettermen Lost (4)									
Name	Pos		Hgt	Wgt	Pts	Ret			
Bob Brown	F	Jr	6-5	195	13.4	4.1			
Marty Coyne	F	Jr	6-5	200	9.6	4.1			
Joe McGuinness	G	So	6-0	160	3.0	1.4			
Robby Vaughn	G	Sr	5-11	175	1.1	0.6			
Top Newcomers (3	3)								
Kerry Cermack	F	Fr	6-5	215					
Neil Dougherty	G	Fr	6-0	170					

Fr

6-0



Mike Krzyzewski



Bob Brown

The Army Outlook
Coach Mike Krzyzewski, entering his fifth season at Army, lost four starters to graduation and considers this year as a rebuilding one. Four returning lettermen in forwards Bob Brown and Marty Coyne and guards Joe McGuinness and Robby Vaughn provide a solid foundation on which to build. Brown was Army's second leading scorer last winter, averaging 13.4 points per game and was second in rebounding with a 4.1 average. Coyne led the Cadets in field goal percentage, shooting 59 percent and scoring 9.6 points an outing. Joe McGuinness appeared in all but one game as a freshman and is a prime candidate for one of the starting guard spots.

160

HAWAII December 27 - 30, 1979 at Rainbow Classic, Honolulu, HI

Location: Honolulu, Hawaii

Enrollment: 21,000

Arena: Blaisdell Center Arena (7.813)

Conference: Western Athletic

Nickname: Rainbows Colors: Green and White President: Dr. Fujio Matsuda Athletic Director: Ray Nagel

Sports Information Director: Ed Inouve (Office: AC

808 948-7523; Home: AC 808 955-2368)

Head Coach: Larry Little (Illinois State, 1962) Career Record: Eight Years, Won 120, Lost 94 Hawaii Record: Three Years, Won 20, Lost 61 Assistant Coaches: Riley Wallace, Dave Deets, Cal

Smith 1978-79 Record: 10-17 Overall

Series Record: First Meeting between the two schools

in basketball.



Returning Letterm Name	en (9) Pos		termen Hgt	Lost Wgt	(5) Pts	Reb
Eric Bowman	F	Sr	6-8	195	12.5	7.3
Joe Frazier	G	Sr	5-9	165	8.0	1.9
Thomas Louden	G	Sr	6-1	185	11.7	2.3
Brad Pineau	C-F	So	6-11	220	4.5	3.8
Robert Smith	F	Sr	6-7	195	6.8	4.9
Top Newcomers (3)					
Kirk Eubank `	F	Jr	6-5	195		
Rinnie Gordon	C	Jr	6-8	225		
Aaron Strayhorn	G	Jr	6-1	175		





Thomas Louden

The Hawaii Outlook

Hawaii joins the Western Athletic Conference in 1979-80 and Coach Larry Little expects to make a respectable showing. The Rainbows return four starters that finished 10-17 in forwards Eric Bowman and Robert Smith, guards Joe Frazier and Thomas Louden. The key for this season depends on the improvement of center Brad Pineau. Hawaii enjoys eighteen home games including the Rainbow Classic.

LOUISVILLE December 27 - 30, 1979 at Rainbow Classic, Honolulu, HI

Location: Louisville, Kentucky

Enrollment: 18,000

Arena: Freedom Hall (16,613)
Conference: Metro Seven
Nickname: Fighting Cardinals
Colors: Red, White and Black
PRESIDENT: Dr. James G. Miller

Athletic Director: Dr. Howard Hohman

Sports Information Director: Joe Yates (Office: AC 502 588-6581; Home: AC 502 239-4340: Press Box: AC 502 588-5567)

Head Coach: Denny Crum (UCLA, 1958)

Career Record: Eight Years, Won 186, Lost 52 Louisville Record: Eight Years, Won 186, Lost 52 Assistant Coaches: Bill Olsen, Jerry Jones, Wade

Houston

1978-79 Record: 24-8 Overall; 9-1 Metro Seven (First

Place)

Series Record: The two teams met last year in the Holiday Classic with Louisville winning 70-53 in the first meeting between the two schools.

PLAYERS

Returning Lettern Name	Pos	Yr	Hgt	Wgt	Pts	Reb
Tony Branch	G	Sr	6-0	175	5.3	1.6
Wiley Brown	F-C	So	6-8	220	3.7	2.6
Steve Bugg	G	Jr	6-4	185	0.8	0.3
Roger Burkman	G	Jr	6-5	175	3.2	1.8
Daryl Cleveland	F	Jr	6-8	190	1.6	1.7
Jerry Eaves	G	So	6-4	180	4.8	1.0
Darrell Griffith	G	Sr	6-4	190	18.5	4.4
Scooter McCray	F-C	So	6-8	185	10.1	6.5
Derek Smith	F	So	6-6	205	9.8	4.8

Top Newcomers (2)
Rodney McCray F-C Fr 6-7 220
Poncho Wright F Fr 6-6 195



Darrell Griffith

Denny Crum

The Louisville Outlook

Head coach Denny Crum returns nine lettermen from last season's 24-8 Metro champion squad which breezed to a 9-1 regular conference mark and advanced to the NCAA Tournament action for a third straight year.

The center attraction for the Cardinal offense is all-American Darrell Griffith, who led Louisville in scoring for the past two seasons and is one of basketball's premier jumpers with a 48 inch-plus vertical leap. Running the floor attack along side Griffith is senior Tony Branch. Branch, a 6-0 point guard, averaged 5.3 points per game while dishing out 79 assists.

Scooter McCray, a 6-8 forward-center, played in the middle last season and responded with performances that attained all-Metro honors averaging 10.1 points and 6.8 rebounds per game. Other returnees expected to provide help

are Derek Smith, Wiley Brown, Jerry Eaves and Roger Burkman.

NEVADA-RENO December 27 - 30, 1979 at Rainbow Classic, Honolulu, HI

Location: Reno, Nevada Enrollment: 8.800

Arena: Centennial Coliseum (6,300)

Conference: Big Sky Nickname: Wolf Pack Colors: Blue and Silver

President: Dr. Joseph Crowley
Athletic Director: Dick Trachok

Sports Information Director: Bob Shriver (Office: AC

702 784-4878; Home: AC 702 826-5159)

Head Coach: Jim Carey (Drake, 1957)

Career Record: Three Years, Won 55, Lost 27

Nevada-Reno Record: Three Years, Won 55, Lost 27 Assistant Coaches: Jack Spencer, George

Kazlauskas

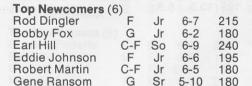
1978-79 Record: 21-7 Overall; 9-5 West Coast (Third

Place)

Series Record: Wisconsin holds a 1-0 lead in the all-time series with the two teams last meeting on December 20, 1960 as the Badgers won 89-56.



Returning Lettermen (4); Lettermen Lost (8)									
Pos	Yr	Hgt	Wgt	Pts	Reb				
F	Sr	6-5	215	1.1	1.9				
S	So	6-41/2	180	6.2	2.3				
FS	Sr Sr	6-7½ 6-3	195 185	3.3 9.8	3.4				
	F S F	F Sr So F Sr	F Sr 6-5 S So 6-4½ F Sr 6-7½	F Sr 6-5 215 S So 6-4½ 180 F Sr 6-7½ 195	Pos Yr Hgt Wgt Pts F Sr 6-5 215 1.1 S So 6-4½ 180 6.2 F Sr 6-7½ 195 3.3				





Jim Carey



Thaxter Arterberry

The Nevada-Reno Outlook:

The Wolf Pack, which finished last season with its best mark in over a decade at 21-7 and an appearance in the NIT, will have only four returning lettermen back.

Back for UNR are sixth man Steve Hunter, a swingman, who came off the bench and averaged 9.8 points. Thaxter Arterberry will be tried at guard after scoring 6.2 a game as a swingman last season. Aaron Cusic and Alvin Alexander round out the returnees.

Coach Carey landed six newcomers to fill the holes of graduation, including junior college transfer forwards Eddie Johnson, Rod Dingler and Robert Martin. The backcourt will feature Bobby Fox, a transfer-redshirt from Purdue, Gene Ransom, formerly of Cal-Berkeley, and freshman Rovan Turner and Tim Carey.

NERRASKA December 27 - 30, 1979 at Rainbow Classic, Honolulu, HI

Location: Lincoln, Nebraska

Enrollment: 22, 256

Arena: Bob Devaney Sports Center (15,000)

Conference: Big Eight Nickname: Cornhuskers Colors: Scarlet and Cream President: Ronald W Roskens Athletic Director: Bob Devaney

Sports Information Director: Don Bryant (Office: AC

402 472-2263: Home: AC 402 432-6563)

Head Coach: Joe Cipriano (Washington, 1953) Career Record: 19 Years, Won 279, Lost 218 Nebraska Record: 16 Years, Won 236, Lost 183 Assistant Coaches: Moe Iba. Tom Baack, Ron Stew-

art. John Hammond

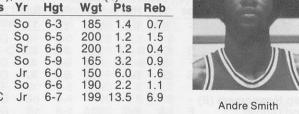
1978-79 Record: 14-13 Overall: 7-7 Big Eight (Fifth

Series Record: The two teams last met on November 30, 1968 in Lincoln with the Cornhuskers winning 68-55. The series is tied at five games apiece.



Returning Lettermen (7); Lettermen Lost (4)										
Name	Pos	Yr	Hgt	Wgt	Pts	Reb				
Ray Collins	G	So	6-3	185	1.4	0.7				
Bill Cunningham	F	So	6-5	200	1.2	1.5				
Mark McVicker	F	Sr	6-6	200	1.2	0.4				
Jack Moore	G	So	5-9	165	3.2	0.9				
Mike Naderer	G	Jr	6-0	150	6.0	1.6				
Jerry Shoecraft	F	So	6-6	190	2.2	1.1				
Andre Smith	F-C	Jr	6-7	199	13.5	6.9				





Joe Cipriano

The Nebraska Outlook

The Huskers will be very young for the '79-80 season with a lot of questions unanswered. The big NU star should be 6-7 forward-center Andre Smith. The Chicago junior averaged 13.5 points a game last season and is considered possibly the Big Eight's top center. The leadership for Coach Joe Cipriano's squad should come from junior guard Mike Naderer, a starter for the Huskers last season and a great floor player. How good the Huskers will be in the upcoming campaign hinges on some freshmen and sophomores and how well they progress. The hottest new prospect could be guard Eric Williams from South Bend. Indiana. The Huskers also got the state's first seven-foot player in years in Dave McFarlane of Plattsmouth

PRINCETON
December 27 - 30, 1979
at Rainbow Classic, Honolulu, HI

Location: Princeton, New Jersey

Enrollment: 4.500

Arena: Jadwin Gymnasium (7,500) Conference: ECAC, Ivy League

Nickname: Tigers

Colors: Orange and Black President: William G. Bowen Athletic Director: Robert Myslik

Sports Information Director: John Humenik (Office:

AC 609 452-3568; Home: AC 609 799-4674)

Head Coach: Pete Carril (Lafayette, 1952) Career Record: 13 Years, Won 217, Lost 98 Princeton Record: 12 Years, Won 206, Lost 86 Assistant Coaches: Tony Relvas and Mickey Steverer

1978-79 Record: 14-12 Overall, 7-7 lvy League (Third

Place)

Series Record: The two teams last met in Lexington, KY on December 21, 1963 with the Tigers winning 90-87 in overtime. The Badgers lead the all-time record with two wins and one defeat.



Name	Pos	Yr	Hgt	Wgt	Pts	Reb
Dave Blatt	G	Jr	6-3	180	5.4	2.4
Neil Christel	F	So	6-5	200	6.4	3.9
Steve Hilton	F	Sr	6-5	210	0.9	0.8
Marty Mannion	G	Jr	6-3	175	2.0	0.2
Randy Melville	F	Jr	6-5	185	7.4	4.5
Steve Mills	G	Jr	6-1	155	6.3	0.8
John Rogers	G	Sr	6-0	173	9.6	1.4

Top Newcomers (6)			
Gordon Enderle	F	Fr	6-6	200
Bill Gillis	F	Fr	6-5	195
Gary Knapp	G	Fr	5-10	160
Mike Sigl	F	Fr	6-8	205
Rich Simkus	C	Fr	6-8	215
Brent Weidner	C	Fr	6-9	225

The Princeton Outlook

Coach Pete Carril has his work cut out for him this year in facing what will likely be his greatest challenge yet. While he has never had a losing season, last winter's 14-12 mark was the worst of his tenure in Tigertown. This coming season, he doesn't have any returning players who averaged in double figures and his team will play one of the toughest schedules in Princeton history.

The defense will again carry the load for the Tigers, as they led the nation in least points allowed per game (55.8) for the third time in four years. Offense was a problem last season and the biggest producer has graduated, three-year starter Bob Roma. Likely candidate to fill those shoes is freshman Rich Simkus, considered an excellent passer.

At the forward position, starters Randy Melville, a junior, and Neil Christel, a sophomore, both return, with help from freshman Gordon Enderle. Three veterans return in the backcourt in juniors Steve Mills and Dave Blatt, who started most of last year and senior Johnny Rogers.



Pete Carril



Neil Christel

ILLINOIS

December 27 - 30, 1979 at Rainbow Classic,

Honolulu, HI

Saturday, January 19, 1980 at Madison - 1:35

p.m. CST

Thursday, February 7, 1980 at Champaign, IL -7:35 p.m. CST

Location: Champaign, Illinois

Enrollment: 33,684


Arena: Assembly Hall (16,128)

Conference: Big Ten Nickname: Fighting Illini Colors: Orange and Blue

Acting Chancellor: John Cribbet Interim Athletic Director: Ray Eliot

Sports Information Director: Tab Bennett (Office: AC

217 333-1390; Home: AC 217 359-4784)



Illinois Record: Four Years, Won 62, Lost 52
Assistant Coaches: Tony Yates, Dick Nagy, Larry

1978-79 Record: 19-11 Overall; 7-11 Big Ten (Seventh Place)

Series Record: The Illini defeated Wisconsin twice last season 81-74 in Madison on January 18 and 81-64 in Champaign on February 15. The series now stands with Illinois in the lead 70-52.



Returning Lettern Name	nen (8) Pos	Reb				
Neil Bresnahan	F	Sr	6-6	Wgt 200	8.3	7.9
Levi Cobb	F	Sr	6-6	205	5.3	4.1
Reno Gray	G	Sr	6-2	170		
James Griffin	F	So	6-10	200	7.6	3.3
Derek Holcomb	C	Sr	6-11	230	7.4	6.6
Eddie Johnson	F	Jr	6-8	210	12.1	5.7
Rob Judson	G	Sr	6-2	175	9.4	2.3
Perry Range	G	So	6-4	180	2.3	1.0
Mark Smith	F	Jr	6-7	195	13.5	5.8

Top Newcomers (2)

Fr Kevin Bontemps G 6-1 175 Quinn Richardson G Fr 6-0 175

The Illinois Outlook

Defense should be the strength for Illinois if the team performs anywhere up to its nation-leading field goal defense percentage. Offensively, the Illini should be much improved with the addition of three penetrating guards-Kevin Bontemps, Reno Gray, and Quinn Richardson. This backcourt trio should loosen things up inside for the big men and also for the outside shooters. Illinois' forwards-especially Mark Smith, Eddie Johnson, and James Griffin-are excellent offensive players and are capable of breaking loose for big games.

Overall, improvement should be on the horizon, but a beefed-up schedule

may not allow a better record.



Lou Henson



Neil Bresnahan

NORTHWESTERN

Thursday, January 3, 1980 at Madison - 7:35

p.m. CST

Saturday, March 1, 1980 at Evanston, IL - 7:35 p.m. CST

Location: Evanston, Illinois

Enrollment: 6,500

Arena: McGaw Hall (7,013) Conference: Big Ten

Nickname: Wildcats Colors: Purple and White President: Dr. Robert H. Strotz Athletic Director: John Pont

Sports Information Director: Jim Vruggink (Office: AC 312 492-7503; Home: AC 312 475-8147; Press Box:

AC 312 492-7503)

Head Coach: Rich Falk (Northwestern, 1964)
Career Record: One Year, Won 6, Lost 21
Northwestern Record: One Year, Won 6, Lost 21
Assistant Coaches: Walt Perrin and Bob Hildebrand
1978-79 Record: 6-21 Overall, 2-16 Big Ten (Tenth

Series Record: Wisconsin defeated Northwestern twice last season, in Madison on January 11, 95-82 and in Evanston on February 24, 72-70. The Badgers now lead the series with 64 wins to the Wildcats' 45.



Returning Lettern	nen (8)	; Let	termen	Lost	(6)	
Name	Pos	Yr	Hgt	Wgt	Pts	Reb
Mike Campbell	F	Sr	6-10	215	9.5	5.0
Lyle Dobbins	F	Jr	6-7	180	1.9	1.4
John Egan	G	Jr	6-0	175	0.9	0.4
Brian Gibson	G	Sr	6-4	185	6.8	2.7
Bob Grady	F	So	6-8	215	5.2	3.3
Brian Jung	C	Sr	7-0	240	7.9	4.3
Larry Lumpkins	F	Sr	6-7	185	4.9	3.2
Rod Roberson	G	Jr	6-3	170	10.4	3.8



The Northwestern Outlook

The upcoming season should be brighter for the Wildcats. Eight lettermen return from last year's 6-21 squad and Coach Rich Falk landed three bonafide recruits this spring. Junior Rod Roberson returns at guard after leading Northwestern in scoring last year with a 10.4 average. Forward Mike Campbell and seven-foot center Brian Jung are two other starters from the 1978-79 squad who will return for their senior years.

Campbell, an Academic All-American, is a fine perimeter shooter and was the Wildcats' second leading rebounder last year. Jung got off to a quick start last season, averaging 17 points and eight rebounds per game, before he was

injured.

The comeback of Jim Stack, an outstanding all-around player, will definitely bolster the Wildcat front line as well as the return of Bob Grady, an aggressive rebounder who has unlimited potential.



Rich Falk



Mike Campbell

INDIANA

Saturday, January 5, 1980, at Madison - 1:35

p.m. CST

Thursday, February 28, 1980 at Bloomington, IN

- 7:35 p.m. EST

Location: Bloomington, Indiana

Enrollment: 31,500

Arena: Assembly Hall (17,357)

Conference: Big Ten Nickname: Hoosiers

Colors: Cream and Crimson President: Dr. John Ryan Athletic Director: Ralph Floyd

Sports Information Director: Tom Miller (Office: AC 812 337-2421; Home: AC 312 332-9880; Press Box: AC

812 337-2754)

Head Coach: Bob Knight (Ohio State, 1962) Career Record: 14 Years, Won 284, Lost 103 Indiana Record: Eight Years, Won 182, Lost 53 Assistant Coaches: Gerry Gimelstob, Tom Miller, Jim

Crews

1978-79 Record: 22-12 Overall, 10-8 Big Ten (Fifth)

NIT Champion

Series Record: Indiana won both meetings last season, in Bloomington 82-61 on January 25 and in Madison 68-62 in overtime on February 17. The Hoosiers extended their series lead to 54-45.

PLAYERS

Returning Lettermen (9); Lettermen Lost (1)									
		Hgt	Wgt	Pts	Rel				
G	Sr	6-5	198	8.5	3.3				
F	Jr	6-8	187	2.0	1.0				
F	Jr	6-7	230	0.8	0.8				
G	So	6-2	180	1.7	0.7				
F	Jr	6-8	214	6.6	3.5				
F-C	Jr	6-9	214	11.9	7.1				
F-C	So	6-9	215	5.5	3.5				
		6-5	2.2		2.6				
F	Sr	6-5	195	21.0	5.7				
3)									
F	So	6-8	215						
G	Fr	6-3	180						
G	Fr	6-2	160						
F	So	6-8	202						
G	Fr	6-1	175						
G	Fr	6-4	190						
	POS GFFGFCCGF FGGFG	POS Yr G Sr F Jr G So F Jr F-C Jr F-C So G So F Sr G Fr F So G Fr F So F G Fr	POS Yr Hgt G Sr 6-5 F Jr 6-8 F Jr 6-7 G So 6-2 F Jr 6-8 F-C Jr 6-9 F-C So 6-9 G So 6-5 F Sr 6-5 6) F So 6-8 G Fr 6-2 F So 6-8 G Fr 6-2 F So 6-8 G Fr 6-1	POS Yr Hgt Wgt G Sr 6-5 198 F Jr 6-8 187 F Jr 6-7 230 G So 6-2 180 F Jr 6-8 214 F-C Jr 6-9 214 F-C So 6-9 215 G So 6-5 197 F Sr 6-5 195 G F So 6-8 215 G Fr 6-3 180 G Fr 6-2 160 F So 6-8 202 G Fr 6-1 175	POS Yr Hgt Wgt Pts G Sr 6-5 198 8.5 F Jr 6-8 187 2.0 F Jr 6-7 230 0.8 G So 6-2 180 1.7 F Jr 6-8 214 6.6 F-C Jr 6-9 214 11.9 F-C So 6-9 215 5.5 G So 6-5 197 7.1 F Sr 6-5 195 21.0 F So 6-8 215 G Fr 6-3 180 G Fr 6-3 180 G Fr 6-2 160 F So 6-8 202 G Fr 6-1 175				



Bob Knight



30

56

Mike Woodson

The Indiana Outlook

The Hoosiers finished with a rush in '79, winning eight of their final nine games and the National Invitational Tournament in the process. Prospects appear good for 1980, as all but one letterman—6-9 reserve forward Scott Eells—return. Leading the list of returnees is 6-5 senior Mike Woodson, a 21.0 scorer last year, a first team all-Big Ten selection, who likely will end his career as IU's all-time scoring leader. Top returnees with Woodson include 6-9 forward-center Ray Tolbert, an 11.9 scorer and leading rebounder, 6-5 senior guard Butch Carter and 6-5 sophomore guard Randy Wittman, who averaged 8.5 and 7.1 respectively with 151 and 154 assists. Among the newcomers, 6-1 guard Isiah Thomas, an all-American from Chicago, IL, and 6-8 forward Steve Bouchie, Indiana's prep "Mr. Basketball", offer the best prospect of immediate help.

MINNESOTA

Thursday, January 10, 1980, at Minneapolis, MN

-8:05 p.m. CST

Saturday, February 23, 1980, at Madison - 1:35 p.m. CST

Location: Minneapolis, Minnesota

Enrollment: 45,000

Arena: Williams Arena (17,500)

Conference: Big Ten

Nickname: Golden Gophers Colors: Maroon and Gold President: Dr. C. Peter Magrath Athletic Director: Paul Giel

Sports Information Director: Bob Peterson (Office: AC 612 373-5236; Home: AC 612 757-1538; Press Box:

AC 612 373-4285)

Head Coach: Jim Dutcher (Michigan, 1955) Career Record: Ten Years, Won 190, Lost 89 Minnesota Record: Four Years, Won 68, Lost 39 Assistant Coaches: Jimmy Williams, Jesse Evans, Stu

1978-79 Record: 11-16 Overall; 6-12 Big Ten (Tied

Eighth)

Series Record: Minnesota leads the series 71-59 following victories last year of 82-72 on January 20 in Minneapolis and 74-72 at Madison on February 8.



Returning Lettermen (7); Lettermen Lost (3)									
Name	POS	Yr	Hgt	Wgt	Pts	Reb			
Mark Hall	G	So	6-2	180	8.5	2.3			
Gary Holmes	C	So	6-10	225	5.4	6.3			
James Jackson	F	Sr	6-4	210	7.3	2.3			
Kevin McHale	F-C	Sr	6-11	230	17.9	9.6			
Darryl Mitchell	G	So	6-4	185	7.8	2.1			
Brian Pederson	C	Jr	6-10	216	2.2	2.7			
Trent Tucker	F-G	So	6-5	190	9.9	3.4			

Top Newcomers (5) Randy Breuer Fr 7-2 Ben Coleman F 6-8 Fr Carl Dale G Jr 6-0 Zebedee Howell Fr 6-7 Bruce Kaupa Fr 6-1

The Minnesota Outlook

After suffering his first losing season as a head coach in 1978-79, Jim Dutcher and the Gophers have high hopes for better results in 1979-80. Kevin McHale, an all-Big Ten and Pan Am Games star, is back for his fourth season as a starter. Four freshmen who earned their spurs last season—Trent Tucker, Darryl Mitchell, Mark Hall and Gary Holmes—are back and expected to show giant strides in the improvement department. Add in senior swing man James Jackson and some promising newcomers and the Gopher picture brightens. Help is expected from 7-2 freshman center Randy Breuer, transfer guard Carl Dale, outside shooting Bruce Kaupa and forwards Zebedee Howell and Ben Coleman.



Jim Dutcher



Kevin McHale

IOWA

Saturday, January 12, 1980, at Iowa City, IA—3:05 p.m. CST

Thursday, February 21, 1980, at Madison—7:35 p.m. CST

Location: Iowa City, Iowa Enrollment: 22.990

Arena: Iowa Fieldhouse (13,365)

Conference: Big Ten Nickname: Hawkeyes Colors: Old Gold and Black President: Dr. Willard L. Boyd

Athletic Director: Chalmers "Bump" Elliott

Sports Information Director: George Wine (Office: AC 319 353-3038; Home: AC 319 337-3933; Press Box: AC 319 353-3038)

Head Coach: Lute Olson (Augsburg, 1956) Career Record: Six Years, Won 105, Lost 58 Iowa Record: Five Years, Won 81, Lost 56

Assistant Coaches: Tony McAndrews, Jim Rosbor-

ough, Johnie Butler

1978-79 Record: 20-8 Overall; 13-5 Big Ten (Tied

First)

Series Record: lowa took a lead in the series by winning two games last season with 48 wins to Wisconsin's 46. The Hawkeyes won at Madison 70-64 on February 1 and on February 10 at lowa City 79-65.



Returning Lettermen (8); Lettermen Lost (4)								
Name	POS		Hgt	Wgt	Pts	Reb		
Kenny Arnold	G	So	6-3	175	2.6	1.1		
Greg Boyle	G	Jr	6-2	175	2.3	1.3		
Kevin Boyle	F	So	6-6	190	11.9	6.6		
Vince Brookins	F	Jr	6-5	190	3.8	2.7		
Mike Henry	F	Jr	6-9	215	1.5	1.5		
Steve Krafcisin	C	Jr	6-10	225	7.2	5.6		
Ronnie Lester	G	Sr	6-2	175	18.7	2.3		
Steve Waite	C	Jr	6-10	225	6.4	4.6		



The Iowa Outlook

lowa surprised everyone last season by tying for the Big Ten crown and getting a berth in the NCAA tournament. This year they won't sneak up on anyone. The Hawkeyes return a lot of good players including all-American guard Ronnie Lester, who with another 100 points will become lowa's all-time leading scorer surpassing Don Nelson. Sophomore forward Kevin Boyle was the Big Ten's best rookie last season averaging 11.9 points and 6.6 rebounds an outing and with experience should be tougher. In the middle for the Hawkeyes are a pair of 6-10 players in Steve Krafcisin and Steve Waite. The only question mark for Coach Olson is finding some muscle to play opposite Boyle to make lowa a contender in 1980.



Lute Olson



Ronnie Lester

MICHIGAN STATE

Thursday, January 17, 1980, at East Lansing, MI - 8:05 p.m. EST

Thursday, February 14, 1980, at Madison - 7:35

p.m. CST

Location: East Lansing, Michigan Enrollment: 43,744

Arena: Jenison Fieldhouse (10.004)

Conference: Big Ten Nickname: Spartans Colors: Green and White President: Dr. Cecil Mackey

Athletic Director: Dr. Joseph Kearney

Sports Information Director: Fred Stabley (Office: AC 517 355-2271; Home: AC 517 332-2334; Press Box: AC 517 353-1626)

Head Coach: George "Jud" Heathcote (Washington State, 1950)

Career Record: Eight Years, Won 141, Lost 81

Michigan State Record: Three Years, Won 61, Lost 28 Assistant Coaches: Dave Harshman and Edgar Wilson

1978-79 Record: 26-6 Overall, 13-5 Big Ten (Tied

First) NCAA Champions

Series record: The Badgers lead the all-time series 34-28 as each team won at home last season. Michigan State won the Big Ten opener on January 4 at East Lansing 84-55, while the Badgers won the finale on March 3, 83-81.

PLAYERS

Returning Lettermen (11); Lettermen Lost (2) Pos Yr Hat Wgt Reb Pts Don Brkovich So 6-6 183 0.6 0.4 Mike Brkovich F-G Jr 6-4 183 7.0 1.7 Ron Charles F Sr 6-7 190 8.9 5.1 Terry Donnelly G Sr 6-2 159 6.6 1.6 Gerald Gilkie F Jr 6-5 182 0.6 0.8 Rob Gonzalez So 6-7 218 1.7 0.9 Jaimie Huffman G Jr 6-3 173 0.3 0.7 Rick Kaye 6-7 Jr 201 1.1 0.4 G Sr Greg Lloyd 6-1 166 1.4 0.3 Mike Longaker G Sr 6-1 182 0.5 1.4 Jay Vincent 6-8 Jr 228 12.7 5.2

Top Newcomers (6) Steve Bates

C So 6-10 230 Herb Bostic 6-5 190 F-G Fr 6-7 Kurt James Jr 195 F-C Evaristo Perez Fr 6-8 210 Derek Perry F Fr 190 6-7 Kevin Smith G 6-2 So 175

The Michigan State Outlook

With the loss of Earvin Johnson and Greg Kelser, the superstars of Michigan State's 1978-79 national championship team, the Spartans of 1979-80 will be

reduced, in the words of Coach Jud Heathcote from "great to good."
Key returnees are front line performers Ron Charles, Jay Vincent, and Rob Gonzalez and backcourt men Terry Donnelly and Mike Brkovich. There are six newcomers plus several varsity squad reserves of last season who will compete for the key back-up roles behind this proven quintet.



Jud Heathcote



Jay Vincent

PURDUE

Thursday, January, 24, 1980, at Madison-7:35

Saturday, February 16, 1980, at West Lafayette. IN-4:05 p.m. EST

Location: West Lafavette, Indiana

Enrollment: 30.500

Arena: Mackey Arena (14,123) Conference: Big Ten

Nickname: Boilermakers Colors: Old Gold and Black President: Dr. Arthur G. Hansen

Athletic Director: George King Sports Information Director: Tom Shupe (Office: AC 317 494-8561; Home: AC 317 583-2201; Press Box: AC

317 494-8561)

Head Coach: Lee Rose (Transylvania, 1958) Career Record: Twelve Years, Won 259, Lost 83 Purdue Record: One Year, Won 27, Lost 8

Assistant Coaches: George Faerber and Everett

1978-79 Record: 27-8 Overall, 13-5 Big Ten (Tied

First) Second in NIT

Series Record: Purdue leads the all-time series with 62 wins to Wisconsin's 48. Purdue won both meetings last season 73-60 at West Lafavette on January 27 and 54-48 at Madison on February 3.



Returning Letterm	Returning Lettermen (8); Lettermen Lost (3)									
Name	POS		Hgt	Wgt	Pts	Reb				
Roosevelt Barnes	G	Jr	6-2	193	0.7	0.3				
Joe Barry Carroll	C	Sr	7-1	240	22.8	10.1				
Keith Edmonson	G	So	6-5	195	1.3	0.7				
Arnette Hallman	F	Sr	6-7	206	8.1	4.9				
Drake Morris	F-G	Jr	6-5	198	7.9	4.0				
Mike Scearce	F	So	6-7	210	6.5	3.1				
Brian Walker	G	Jr	6-2	195	4.3	1.8				
Steve Walker	F	Sr	6-5	210	3.0	3.0				

Top Newcomers (3) Fr 6-10 220 Teddy Benson G So 6-2 180 Lee Cumminas

So 6-5 210 Kevin Stallings

The Purdue Outlook

Purdue, who along with Iowa shocked the Big Ten by tying national champion Michigan State for the conference crown and a second place finish in the NIT, will again be led by all-America center Joe Barry Carroll. Carroll topped the Big Ten in scoring last winter with a 23.8 average and fell just one rebound short of Herb Williams of that title. Coach Lee Rose's only question mark next season will be finding a replacement for graduated guard Jerry Sichting. Returning at forward will be Drake Morris and Arnette Hallman, along with playmaking guard Brian Walker.



Lee Rose



Joe Barry Carroll

OHIO STATE

Saturday, January 26, 1980, at Columbus, OH-

8:05 p.m. EST

Saturday, February 2, 1980, at Madison—

Location: Columbus, Ohio

Enrollment: 50,000

Arena: St. John Arena (13,489)

Conference: Big Ten Nickname: Buckeyes Colors: Scarlet and Gray President: Harold Enarson

Athletic Director: Hugh Hindman

Sports Information Director: Mary Homan (Office: AC

614 422-6861; Home: AC 614 885-5611)


Head Coach: Eldon Miller (Wittenberg, 1961)
Career Record: 18 Years, Won 272, Lost 164
Ohio State Record: Three Years, Won 44, Lost 41
Assistant Coaches: Chuck Machock, Gerry Sears
1978-79 Record: 19-12 Overall, 12-6 Big Ten (Fourth)

Fourth in NIT

Series Record: The Badgers and the Buckeyes split games last season as each team won on its home floor. Ohio State defeated Wisconsin 82-71 in Columbus on January 6, while the Badgers won 76-73 on March 1 in Madison. The series stands with OSU in the lead 49 to 41.



Returning Letterm Name	Pos	Yr	Hgt	Wgt	Pts	Reb
Jim Ellinghausen	F	Sr	6-7	210	3.6	2.9
Tony Hall	F	Sr	6-3	177	1.4	1.4
Cliff Kirchner	C-F	So	6-9	205	0.3	0.3
Marquis Miller	F	Jr	6-4	193	2.5	1.7
Todd Penn	G	Jr	5-9	176	4.1	1.3
Kelvin Ransey	G	Sr	6-1	188	21.4	3.6
Art Schlichter	G	So	6-3	198	1.7	0.3
Carter Scott	G	Jr	6-2	182	9.4	4.1
Jim Smith	F	Jr	6-8	218	7.4	6.5
Herb Williams	C	Jr	6-10	240	19.9	10.4
Top Newcomers (5) _					



The Ohio State Outlook

The Buckeyes should push for that coveted Big Ten crown returning four starters that finished fourth in the NIT last season. Leading the list of returnees are all-Big Ten stars Kelvin Ransey and Herb Williams. Ransey, twice all-Big Ten and an AP third team all-America pick, averaged 21.4 points a game to lead the Buckeyes for the third straight year. The 6-10 Williams finished with a 19.9 average and led the league in rebounding with a 10.4 average. Other holdovers are juniors Jim Smith and Carter Scott.

Another fine recruiting season headed by Clark Kellogg, the nation's most sought after forward, will give Eldon Miller a strong bench. Joining Kellogg are forwards Mitch Haas and Nate Sims, along with 6-11 Granville Waiters.



Eldon Miller



Herb Williams

MICHIGAN

Thursday, January 31, 1980, at Madison— 7:35 p.m. CST Saturday, February 9, 1980, at Ann Arbor, MI-

2:05 p.m. EST

Location: Ann Arbor, Michigan Enrollment: 35.824

Arena: Crisler Arena (13,609)

Conference: Big Ten Nickname: Wolverines Colors: Maize and Blue President: Allan F. Smith

Athletic Director: Don Canham

Sports Information Director: Will Perry (Office: AC 313 763-4423: Home: AC 313 971-6438: Press Box: AC 313

763-4423)

Head Coach: Johnny Orr (Beloit, 1949) Career Record: 14 Years, Won 225, Lost 133 Michigan Record: 11 Years, Won 192, Lost 100 Assistant Coaches: Bill Frieder and Michael Boyd 1978-79 Record: 15-12 Overall; 8-10 Big Ten (Sixth Place)

Series Record: The Badgers won both games between the two schools last year, winning at Madison 77-66 on January 13 and 66-65 at Ann Arbor on February 22. The series now stands 52-41 in Michigan's favor.



Returning Lettermen (9); Lettermen Lost (3)								
Name	Pos	Yr	Hgt	Wgt	Pts	Reb		
Mark Bodnar	G	Jr	6-3	175	0.4	0.2		
Marty Bodnar	G	Jr	6-3	175	9.1	2.4		
Paul Heuerman	F-C	Jr	6-8	200	2.4	2.4		
Thad Garner	F	So	6-7	190	2.3	2.3		
John Garris	F-C	So	6-9	195	0.7	0.3		
Johnny Johnson	F-G	Jr	6-4	200	4.6	1.9		
Mark Lozier	G	Sr	6-3	185	2.4	1.2		
Mike McGee	F-G	Jr	6-5	190	18.9	5.6		
Keith Smith	G	So	6-0	160	5.2	1.0		

Top	Newcomers	(3)
		_/

Leo Brown	F	Fr	6-8	205
Joe James	F	Fr	6-5	195
Ike Person	F	Fr	6-7	210

The Michigan Outlook

The Wolverine fortune will center around offensive sensation Mike McGee this season as Phil Hubbard has opted for the Detroit Pistons. Vying for the other forward position are junior Johnny Johnson, sophomore Thad Garner and freshman Joe James.

The big question mark for Coach Johnny Orr is finding a replacement for Hubbard. Sophomore John Garris and 6-8 junior Paul Heuerman will be doing

battle for the middle.

The strong point in the Wolverine attack will be at guard as four experienced players return. Heading that list is senior captain Mark Lozier, who earned a starting spot at end of the season. Other veterans include juniors Mark and Marty Bodnar and sophomore Keith Smith.



Johnny Orr



Mike McGee

Composite All-Time Won-and-Lost Basketball Record

	omp	-All Seas	on Games—		-Western Conference Games-					
Year	Won	Lost	Team Points	Opp. Points	Won	Lost	Team Points	Opp. Points	Final Rank	Wisconsin Coach
1899	0	3 .	43	58	_	_	-	roses a	-	Dr. J.C. Elsom
1900	1	1	40	32	-	_	_	A REEL OF	_	Dr. J.C. Elsom
1901	1	1	50	64		-			-	Dr. J.C. Elsom
1902 1903	7	3 2	316 213	203 142	-	-	-	-	-	Dr. J.C. Elsom
1903	5 10	4	423	396					Ξ	Dr. J.C. Elsom Dr. J.C. Elsom
1905	10	8	681	439		_			1	Emmett D. Angell
1906	12	2	370	278	6	2	182	155	2	Emmett D. Angell
1907	11	3	407	264	6	2	217	139	1*	Emmett D. Angell
1908 1909	10	2	366	199 166	7 5	2	252	160	1**	Emmett D. Angell
	8	4	329		3	4	188	139	3	Haskell Noyes
1910 1911	9	5	340 431	204 249	6	5	293 317	190 223	2 5	Haskell Noyes Haskell Noyes
1912	15	0	487	223	12	0	382	180	1	Dr. Walter Meanwell
1913	14	1	414	225	11	1	297	187	î	Dr. Walter Meanwell
1914	15	0	520	226	12	0	377	196	1	Dr. Walter Meanwel
1915	13	4	480	319	8	4	316	246	3	Dr. Walter Meanwell
1916	20	1	674	343	11	1	359	221	1	Dr. Walter Meanwell
1917 1918	15 14	3	528 396	332 311	9	3	290 269	226 234	4	Dr. Walter Meanwell Guy Lowman
1919	5	11	312	369	3	9	231	278	9*	Guy Lowman
1920	15	5	553	402	7	5	332	294	5	Guy Lowman
1921	13	4	411	301	8	4	283	236	1*	Dr. Walter Meanwell
1922	14	5	442	350	8	4	279	231	2*	Dr. Walter Meanwell
1923 1924***	12	3	344 326	198	11 8	1	286	160	1*	Dr. Walter Meanwell
	11	5		348		4	278	259	1*	Dr. Walter Meanwell
1925 1926	6 8	11 9	341 462	395 437	3	9 8	237 298	290 331	9	Dr. Walter Meanwell Dr. Walter Meanwell
1927	10	7	434	395	7	5	312	279	4*	Dr. Walter Meanwell
1928	13	4	453	369	9	3	328	286	3*	Dr. Walter Meanwell
1929	15	2	522	386	10	2	342	285	1*	Dr. Walter Meanwell
1930	15	2	446	315	8	2	255	209	2	Dr. Walter Meanwell
1931 1932	8	9 10	379 441	363 482	3	8	247 280	303	7* 8*	Dr. Walter Meanwell
1932	7	13	441	550	4	8	306	348 354	8	Dr. Walter Meanwell Dr. Walter Meanwell
1934	14	6	655	504	8	4	374	333	2*	Dr. Walter Meanwell
1935	15	5	589	492	9	3	363	303	1*	Harold E. Foster
1936	11	9	573	595	4	8	333	417	8	Harold E. Foster
1937 1938	8	12 10	599 730	685 710	3	9	363	443	8*	Harold E. Foster
1939	10	10	630	672	4	8	439 369	449 421	7*	Harold E. Foster Harold E. Foster

Totals	855****	703	78577	76116	466****	491	48059	49581		
1975	8	18	1853	2026	5	13	1260	1415	8	John D, Powless
1976	10	16	1997	2138	4	14	1338	1564	9	John D. Powless
1977	9****	18	1861	1998	5****	13	1264	1362	8*	William L. Cofield
1978	8	19	1913	2039	4	14	1265	1368	9*	William L. Cofield
1979	12	15	1883	1985	6	12	1237	1347	8*	William L. Cofield
1970	10	14	1843	1937	5	9	1143	1211	6*	John D. Powless
1971	9	15	2047	2027	4	10	1177	1231	7*	John D. Powless
1972	13	11	1921	1774	6	8	1086	1088	5*	John D. Powless
1973	11	13	1806	1796	5	9	1038	1075	9	John D. Powless
1974	16	8	1827	1576	8	6	1082	1002	4*	John D. Powless
1965	9	13	1703	1756	4	10	1088	1206	8	John E. Erickson
1966	11	13	1848	1916	6	8	1056	1108	7	John E. Erickson
1967	13	11	1963	1959	8	6	1187	1184	4	John E. Erickson
1968	13	11	1922	1875	7	7	1099	1111	5	John E. Erickson
1969	11	11	1690	1692	5	9	1028	1077	8*	John D. Powless
1960	8	16	1743	1935	4	10	1020	1167	9	John E. Erickson
1961	7	17	1696	1800	4	10	996	1077	8	John E. Erickson
1962	17	7	2032	1911	10	4	1171	1148	2	John E. Erickson
1963	14	10	1802	1720	7	7	1053	1086	6	John E. Erickson
1964	8	16	1967	2082	2	12	1101	1291	10	John E. Erickson
1955	10	12	1577	1598	5	9	1007	1071	6*	Harold E. Foster
1956	6	16	1530	1595	4	10	1037	1080	8*	Harold E. Foster
1957	5	17	1316	1511	3	11	875	1030	9	Harold E. Foster
1958	8	14	1382	1527	3	11	901	1019	10	Harold E. Foster
1959	3	19	1376	1743	1	13	949	1195	10	Harold E. Foster
1950 1951 1952 1953 1954	17 10 10 13 12	5 12 12 9	1278 1250 1280 1447 1494	1159 1252 1310 1361 1393	9 7 5 10 6	3 7 9 8 8	701 790 817 1162 952	660 804 844 1123 936	2 4* 7 5 5*	Harold E. Foster Harold E. Foster Harold E. Foster Harold E. Foster Harold E. Foster
1945	10	11	971	1003	4	8	530	598	6*	Harold E. Foster
1946	4	17	1022	1099	1	11	576	669	9	Harold E. Foster
1947	16	6	1228	1166	9	3	677	637	1	Harold E. Foster
1948	12	8	1047	1068	7	5	608	623	3*	Harold E. Foster
1949	12	10	1199	1058	5	7	623	617	7	Harold E. Foster
1940 1941-A 1942 1943 1944	5 20 14 12 12	15 3 7 9	744 1004 979 1022 954	810 835 839 957 921	3 11 10 6 9	9 1 5 6 3	444 536 718 592 603	470 424 606 555 497	9 1 2* 4* 2*	Harold E. Foster Harold E. Foster Harold E. Foster Harold E. Foster Harold E. Foster

^{*} Denotes share of that position. **Tied for first place but lost special playoff to Chicago (18-16). ***Scoring totals include 25-25 tie game played with DePauw (3 overtimes). ****Win totals do not include two games that Minnesota forfeited to Wisconsin in 1976-77. A—Includes NCAA title.

OKLAHOMA CITY UNIVERSITY **FIRST MEETING**

EAST TENNESSEE STATE UNIVERSITY **FIRST MEETING**

UW-MILWAUKEE

Date		Place	Wis.	Орр.
Dec. 27,	1901	Milwaukee	37	18
Jan. 22,	1915	Milwaukee	21	10
Dec. 31.	1915	Milwaukee	51	12
Jan. 1.	1916	Milwaukee	39	8
Dec. 30,	1918	Milwaukee	39	18
Jan. 1,	1920	Milwaukee	36	10
Dec. 22,	1973	Madison	73	46
Dec. 1,		Madison	72	66
Nov. 24,	1978	Madison	74	55
The same of the same of	The second second			

Wisconsin Won 9. Lost 0

Series Highlights

INDIVIDUAL SCORING

For Wisconsin-26, by Wes Matthews, November 24,

For UW-Milwaukee-16, by Gerald Hardnett, Dec. 1, 1977.

DEPAUL

Date		Place	Wis.	Opp.
Dec. 2	3, 1935	Chicago (S)	22	27
Dec. 3	0, 1936	Madison	17	33
Mar.	3, 1944	Chicago (S)	35	48
Dec.	6. 1976	Madison	68	66
Dec. 1	4, 1977	Madison	62	85
	6. 1978	Chicago	78	84
	Wi	econsin Won 1 Lost 5		

Series Highlights

INDIVIDUAL SCORING

For Wisconsin-23, by Wesley Matthews, Dec. 14,

For DePaul-26, by Curtis Watkins, Dec. 14, 1977.

ALABAMA FIRST MEETING

EASTERN MICHIGAN UNIVERSITY **FIRST MEETING**

MARQUETTE

		Madaggraphs	122	
Date		Place	Wis.	Opp.
Dec. 19,	1917	Madison	15	14
Dec. 18,	1920	Milwaukee	23	18
Jan. 3,	1923	Madison	8	9
Dec. 19,	1923	Milwaukee	27	7
Dec. 18,	1925	Milwaukee	42	26
Dec. 22,	1926	Milwaukee	29	26
Feb. 11,		Madison	29	15
Feb. 13,		Milwaukee	29	22
Dec. 30,	1930	Milwaukee	14	16
Dec. 21,		Milwaukee	23	28
Feb. 8,	1932	Madison	18	16
Dec. 17,	1932	Madison	16	18
Jan. 3,		Milwaukee	16	22
Dec. 16,	1933	Madison	32	30
Jan. 2,	1934	Milwaukee	26	28
Dec. 15.	1934	Madison	29	20
Dec. 22,	1934	Milwaukee	25	33
Dec. 14,	1935	Madison	35	22
Dec. 21,		Milwaukee	46	21
Dec. 12,		Madison	29	21
	1936	Milwaukee	35	29
Dec. 4,	1937	Madison	21	32
Dec. 18,	1937	Milwaukee	32	38
Dec. 5,	1938	Madison	27	26
Dec. 17,	1938	Milwaukee	27	46
Dec. 9,	1939	Madison	46	39
Dec. 16,	1939 .	Milwaukee	28	41
Dec. 7,	1940	Madison	38	32
	1940	Milwaukee	30	40
Dec. 6,		Madison	35	34
	1941	Milwaukee	36	25
Dec. 5,		Madison	45	36
Dec. 19,		Milwaukee	50	38
Dec. 4,		Madison	43	51
Dec. 18,		Milwaukee	40	37
Dec. 9,		Madison	45	40
Dec. 23,	1944	Milwaukee	46	39
Dec. 8,		Madison	42	32
Dec. 22,		Milwaukee	41	62
		Madison	65	51
Dec. 21,	1946	Milwaukee	47	55
Dec. 6	1947	Madison	57	50
Dec. 31,	1947	Milwaukee	67	60
	1948	Madison*	67	63
	, 1948	Milwaukee	60	34
Dec. 3		Madison	63	48
Dec. 17	1949	Milwaukee	62	45
Dec. 2	, 1950	Madison	49	42
Dec. 16	, 1950	Milwaukee	58	61
Dec. 1		Madison	48	46
Dec. 22		Milwaukee	47	51
Dec. 5	, 1952	Madison	76	55
Dec. 4		Milwaukee	64	56
Dec. 2		Madison	47	76
Dec. 19		Milwaukee	66	84

Date			Place	Wis.	Орр
Dec.	10,	1960	Madison	55	51
Dec.	20,	1961	Milwaukee	75	92
Dec.	19,	1962	Madison	76	58
Dec.	29,	1962	Milwaukee	70	56
Jan.	28,	1963	Milwaukee	72	68
Dec.	20,	1964	Milwaukee	61	62
Jan.	13,	1965	Madison	58	59
Jan.	3,	1966	Milwaukee	73	72
Jan.	4,	1967	Madison	60	66
Dec.	16,	1967	Milwaukee	70	62
Jan.	11,	1968	Milwaukee	56	71
Dec.	28,	1968	Milwaukee*	56	59
Jan.	28,	1969	Madison	56	50
Dec.	27,	1969	Milwaukee	43	64
Jan.	27,	1970	Milwaukee	51	60
Dec.	30,	1970	Milwaukee	69	72
Feb.	2,	1971	Madison	75	89
Jan.	3,	1972	Milwaukee	60	72
Dec.	30,	1972	Milwaukee**	73	75
Feb.	6,	1973	Madison	58	64
Dec.	29,	1973	Milwaukee*	48	49
Feb.	5,	1974	Milwaukee	58	59
Feb.	4,	1975	Madison	63	69
Dec.	16,	1975	Milwaukee	54	78
Dec.	30,	1975	Milwaukee	66	82
Dec.	28,	1976	Milwaukee	57	64
Feb.	21,	1977	Madison	58	73
Feb.	17,	1977	Milwaukee	64	75
Dec.	23,	1978	Madison	65	52
		Wisco	onsin Won 44 Lost 40		

Wisconsin Won 44, Lost 40

**Double Overtime

Highlights of Wisconsin-Marquette Series 1917-1979

Longest Winning Streak: by Wisconsin-At Madison 9. Dec. 9. 1944 to Dec. 5. 1952. At Milwaukee. 5, Dec. 18, 1920 to Feb. 13, 1930. By Marquette-At Madison 4. Feb. 2. 1971 through Feb. 21. 1977: At Milwaukee 13 Jan. 11, 1968 through Feb. 17, 1977 (in progress).

Longest Winning Streak at Home and Away: by Wisconsin-7, Dec. 6, 1947 to Dec. 16, 1950. By Marquette 14, Dec. 27, 1969 to Feb. 21, 1977

Most Points by One Team in One Game: 92, by Marquette, Dec. 20, 1961.

Most Points by Both Teams, One Game: 167, Dec. 20, 1961 (Marquette 92, Wisconsin 75).

Largest Victory Margin: 29. Marquette. Dec. 2. 1958, 26, Wisconsin, Dec. 31, 1948,

INDIVIDUAL SCORING

For Wisconsin-28, by Ron Jackson, Dec. 20, 1961 (at Milwaukee).

For Marquette-31 by Jim Chones, January 3, 1972 (at Milwaukee).

CLEVELAND STATE FIRST MEETING

MORGAN STATE UNIVERSITY FIRST MEETING

ARMY FIRST MEETING

HAWAII FIRST MEETING

LOUISVILLE

Date			Place	Wis.	Opp.
Dec.	28,	1978	Louisville	53	70
		Wis	sconsin Won 0, Lost 1		
		S	Series Highlights		
			Service of the Servic		

INDIVIDUAL SCORING For Wisconsin-17, by Claude Gregory, December 28. 1978.

Four Louisville-17, by Derek Smith, December 28, 1978.

NEVADA-RENO

Date		Place	Wis.	Opp.
Dec. 20,	1960	Madison	89	56
	Wi	sconsin Won 1, Lost 0		

Series Highlights INDIVIDUAL SCORING

For Wisconsin-21, by Tom Hughbanks, December 20. 1960.

For Nevada-Reno-11, by Leugene Simpson and Craig Hall, December 20, 1960.

NEBRASKA

		Place	Wis.	Opp.
5,	1904	Lincoln	22	25
21,	1907	Madison	35	31
3,	1908	Madison	34	4
3,	1921	Madison	27	14
30,	1939	Milwaukee	43	53
4,	1941	Lincoln	46	31
19,	1955	Madison	71	52
10,	1956	Lincoln	51	53
1,	1965	Madison	88	101
30,	1968	Lincoln	55	68
	21, 3, 30, 4, 19, 10,	5, 1904 21, 1907 3, 1908 3, 1921 30, 1939 4, 1941 19, 1955 10, 1956 1, 1965 30, 1968	5, 1904 Lincoln 21, 1907 Madison 3, 1908 Madison 3, 1921 Madison 30, 1939 Milwaukee 4, 1941 Lincoln 19, 1955 Madison 10, 1956 Lincoln 1, 1965 Madison	5, 1904 Lincoln 22 21, 1907 Madison 35 3, 1908 Madison 34 3, 1921 Madison 27 30, 1939 Milwaukee 43 4, 1941 Lincoln 46 19, 1955 Madison 71 10, 1956 Lincoln 51 1, 1965 Madison 88

Wisconsin Won 5, Lost 5

SERIES HIGHLIGHTS

INDIVIDUAL SCORING

For Wisconsin-30, by Joe Franklin, December 1.

For Nebraska-29, by Grant Simmons, December 1,

^{*}Overtime

PRINCETON			Date			Place	Wis.	Opp.
THINGETON			Feb.	12,	1938	Madison	23	27
Date Place	Wis.	Opp.	Feb.	13,	1939	Evanston	27	37
Dec. 31, 1940 Milwaukee	52	40	Mar.	2,	1940	Madison	44	47
Dec. 29, 1954 Madison	66	64			1941	Evanston*	48	46
Dec. 21, 1963 Lexington, KY*	87	90	Jan.	17,	1942	Madison	49	46
Wisconsin Won 2, Lost 1					1942	Evanston	59	47
*Overtime			Jan.		1943	Chicago Stad.	67	65
SERIES HIGHLIGHTS					1943	Madison*	54	56
			Jan.		1944	Chicago Stad.	38	60
INDIVIDUAL SCORING			Feb.		1944	Madison**	50	47
For Wisconsin-23, by Don Hearden, Dec	cembe	er 21,	Jan.		1945	Madison	37	52
1963.					1945	Chicago Stad.	44	43
For Princeton-47, by Bill Bradley, Dec	embe	r 21,			1946	Chicago Stad.	34	56
1963.			Feb.		1946	Madison	58	63
NORTHWESTER	IAC				1947	Madison	45	44
MONTHWESTER	AIA				1947	Chicago Stad.	54	42
Date Place	Wis.	Орр.			1948	Chicago Stad.	68	62
Jan. 8, 1910 Madison	55	9			1948	Madison	59	54
Feb. 26, 1910 Evanston	39	11			1949	Chicago Stad.	56	52
Jan. 14, 1911 Evanston	29	9		4500	1949	Madison	57	46
Mar. 8, 1911 Madison	23	11			1950	Chicago Stad.	66	59
Jan. 6, 1912 Evanston	32	19			1950	Madison	67	53
Feb. 24, 1912 Madison	46	11			1951	Madison	68	56
Feb. 10, 1914 Madison	38	9			1952	Evanston	74	58
Feb. 17, 1914 Evanston	33	26			1953	Evanston	78	56
Jan. 18, 1916 Madison	22	18			1953	Madison	74	58
Mar. 11, 1916 Evanston	24	21			1954	Madison	64	47
Jan. 8, 1917 Evanston*	29	21			1955	Evanston	72	80
Feb. 12, 1917 Madison	23	21	Feb.		1956	Evanston	79	55
Jan. 5, 1918 Evanston	17	33	Mar.	6715	1956	Madison	76	70
Mar. 7, 1918 Madison	26	18	Jan.		1957	Evanston	54	75
Jan. 11, 1919 Madison	15	20	Mar.		1957	Madison	82	69
Feb. 22, 1919 Evanston	23	32	Mar.		1958	Evanston	65	82
Jan. 3, 1921 Evanston	12	13			1959	Madison	82	86
Feb. 12, 1921 Madison	22	10			1960	Madison	69	77
Jan. 9, 1922 Evanston	21	9			1960	Evanston	59	73
Feb. 22, 1922 Madison	23	11			1961	Evanston (tv)	52	54
Jan. 6, 1923 Evanston	21	10		0.00	1961	Madison	75	61
Mar. 5, 1923 Madison	29	17			1962	Evanston	65	64
Jan. 12, 1924 Evanston	25	10			1963	Madison	78	65
Mar. 1, 1924 Madison	23	14		0.00	1964	Evanston	63	76
Jan. 23, 1926 Madison	35	27			1964	Madison	64	72
Feb. 16, 1926 Evanston	26	36			1965	Madison*	93	87
Jan. 15, 1927 Evanston	28	18			1965	Evanston	88	76
Jan. 22, 1927 Madison	25	24			1966	Evanston	65	76
Feb. 18, 1929 Madison	37	23			1966	Madison	90	62
Feb. 23, 1929 Evanston	31	25			1967	Madison	110	94
Jan. 4, 1930 Evanston	14	23		60000	1967		82	91
Feb. 15, 1930 Madison	29	22			1968	Evanston		
Jan. 4, 1932 Evanston*	30	31			1969	Evanston Madison	75 70	77 72
Jan. 18, 1932 Madison	24	28			1970		75	
Jan. 16, 1933 Evanston	22	40			1970	Evanston		82
	28	30				Madison	82	87
Feb. 25, 1933 Madison Jan. 7, 1935 Madison	16	9			1971	Madison	87	72
Jan. 19, 1935 Evanston	31	36			1971	Evanston	91	101
	28	33			1972	Madison	82	90
Feb. 24, 1936 Madison Mar. 2, 1936 Evanston	26	49			1973	Evanston (tv)	73	74
	38	49	Jan.		1974	Madison	87	53
Jan. 3, 1938 Evanston	30	47	Mar.	9,	1974	Evanston,	77	62

Date			Place	Wis.	Орр.
Jan.	4,	1975	Evanston	66	69
Mar.	8,	1975	Madison	94	70
Jan.	24,	1976	Evanston	60	62
Feb.	21,	1976	Madison	77	90
Jan.	20,	1977	Madison	61	60
Feb.	19,	1977	Evanston	88	98
Jan.	26,	1978	Madison	85	93
Feb.	18,	1978	Evanston	81	80
Jan.	11,	1979	Madison	95	82
Feb.	24,	1979	Evanston	72	70
38	188	Wisc	consin Won 64, Lost 45		

^{*}Overtime

Highlights of Wisconsin-Northwestern Series 1910-1979

Longest Winning Streak: by Wisconsin—At Madison 9, Jan. 27, 1947 to March 4, 1957. At Evanston 6, Feb. 26, 1910 to Jan. 8, 1917, and 6, Feb. 15, 1947 to March 7, 1953. By Northwestern—At Madison 3, Feb. 24, 1936 to March 2, 1940. At Evanston 7, Jan. 4, 1930 to Feb. 13, 1939.

Longest Winning Streak at Home and Away: by Wisconsin 13, Jan. 27, 1947 to Jan. 11, 1954. By Northwestern 7, Jan. 19, 1935 to March 2, 1940.

Most Points by One Team, One Game-110, by Wisconsin, Feb. 21, 1967.

Most Points by Both Teams, One Game-204, Feb. 21, 1967 (Wisconsin 110, Northwestern 94).

Largest Victory Margin: 46, Wisconsin, Jan. 8, 1910 (55-9): 35, Wisconsin, Feb. 24, 1912 (46-11); 34, Wisconsin, Jan. 5, 1974 (87-53); 28, Wisconsin, Feb. 26, 1910 (39-11); 23, Northwestern, March 2, 1936 (49-26).

INDIVIDUAL SCORING

For Wisconsin—35, by Don Rehfeldt, Feb. 11, 1950 (at Chicago Stadium).

For Northwestern-39, by Dale Kelley, Mar. 3, 1970 (at Madison).

INDIANA

Date	Place	Wis.	Opp.
Jan. 29, 1910	Madison	11	13
Mar. 7, 1910	Bloomington	33	8
Feb. 3, 1911	Madison	51	9
Mar. 10, 1911	Bloomington	18	21
Feb. 17, 1912	Madison	51	10
Mar. 16, 1912	Bloomington	32	21
Feb. 13, 1913	Bloomington	30	19
Feb. 27, 1913	Madison	48	10
Jan. 12, 1914	Bloomington	57	15
Feb. 24, 1914	Madison	46	24
Jan. 9, 1915	Bloomington	39	18
Jan. 18, 1915	Madison	47	15
Mar. 6, 1917	Madison	29	14
Mar. 15, 1917	Bloomington	18	16

Feb. 24,	1919	Madison	29	16
Mar. 15,	1919	Bloomington	12	22
Jan. 8,	1923	Bloomington	17	10
Mar. 12,	1923	Madison	35	17
Jan. 5,	1924	Bloomington	23	21
Jan. 14,	1924	Madison	28	27
Jan. 11,	1926	Madison	33	31
Mar. 9,	1926	Bloomington	20	35
Jan. 8,	1927	Madison	23	28
Feb. 26,	1927	Bloomington	23	31
Jan. 14,	1929	Madison	24	20
Feb. 16,	1929	Bloomington	27	25
Jan. 23,	1930	Bloomington*	23	21
Mar. 8,		Madison	34	23
Feb. 15,		Bloomington	21	33
Mar. 5,		Madison	35	26
Jan. 14,		Bloomington	38	37
Feb. 18,		Madison*	28	29
Jan. 12,		Bloomington	30	23
Feb. 16.		Madison*	37	27
Jan. 20,		Madison	24	26
Feb. 22,		Bloomington	21	54
Feb. 7,		Bloomington	44	47
Feb. 28,	1938	Madison	34	32
Jan. 14,		Bloomington	19	43
Jan. 15,		Madison	34	40
Feb. 24,			38	30
Jan. 5,		Bloomington	34	38
Jan. 24,		Bloomington Madison	42	36
Feb. 13,		Madison	44	51
		Madison	57	53
			62	
	1944	Bloomington	52	43
		Bloomington		49
Jan. 11, Jan. 10,		Madison	70 58	54
		Bloomington Madison	58	48
Jan. 15	1050			
Jan. 7		Bloomington	59	61
Mar. 5	1951	Bloomington	58	68
Feb. 23		Madison	48	63
Feb. 9		Bloomington	48	66
Feb. 16	1953	Madison	70	72
Jan. 4		Bloomington	67	70
Jan. 16		Madison	74	90
Jan. 15		Madison	77	66
Feb. 7	1955	Bloomington	58	65
Jan. 7	, 1956	Madison (tv)	71	75
Feb. 13		Bloomington	69	67
Jan. 7	, 1957	Bloomington	68	79
Feb. 23		Madison	74	85
Feb. 10		Madison	87	93
Mar. 7		Bloomington	71	97
Feb. 6		Madison	85	97
Feb. 13		Bloomington	71	91
Feb. 18	, 1961	Madison	84	98
Mar. 6	, 1961	Bloomington	69	80
Feb. 12		Bloomington	105	94
Feb. 25	, 1963	Madison	102	96
F-1 17				

Opp.

Feb. 17, 1964 Madison**

80

82

^{**}Double overtime

Date	Place	Wis.	Орр.	Date	Place	Wis.
Feb. 24, 1964	Bloomington	82	108	Feb. 23, 1901	Minneapolis	15
Feb. 20, 1965	Bloomington (tv)	87	100	Feb. 22, 1902	Minneapolis	10
Mar. 8, 1965	Madison	73	92	Feb. 21, 1903	Minneapolis	11
Feb. 7, 1966	Madison	79	78	Feb. 23, 1906	Madison	31
Feb. 11, 1967	Bloomington	81	93	Mar. 17, 1906	Minneapolis	10
Feb. 10, 1968	Madison (tv)	95	83	Jan. 12, 1907	Minneapolis	11
Mar. 5, 1968	Bloomington	85	93	Mar. 9, 1907	Madison	31
Feb. 4, 1969	Madison	63	65	Jan. 25, 1908	Madison	37
Feb. 25, 1969	Bloomington	84	101	Mar. 7, 1908	Minneapolis	34
Feb. 17, 1970	Bloomington	77	89	Jan. 30, 1909	Minneapolis	14
Mar. 2, 1971	Madison**	94	87	Mar. 9, 1909	Madison	37
Jan. 15, 1972	Bloomington*	66	64	Feb. 5, 1910	Madison	24
Feb. 12, 1972	Madison*	76	84	Feb. 25, 1910	Minneapolis	9
Jan. 6, 1973	Madison	64	78	Feb. 4, 1911	Minneapolis	16
Feb. 24, 1973	Bloomington	55	57	Mar. 1, 1911	Madison	13
Jan. 12, 1974	Bloomington	51	52	Jan. 20, 1912	Madison	22
Feb. 11, 1974	Madison	63	81	Mar. 9, 1912	Minneapolis*	29
Jan. 20, 1975	Madison	69	89	Jan. 18, 1913	Minneapolis	19
Feb. 17, 1975	Bloomington	58	93	Feb. 25, 1913	Madison	29
Jan. 31, 1976	Bloomington	61	114	Jan. 17, 1914	Madison	28
Feb. 26, 1976	Madison	67	96	Feb. 28, 1914	Minneapolis	27
Jan. 15, 1977	Madison	64	79	Jan. 16, 1915	Minneapolis	23
Feb. 24, 1977	Bloomington	66	64	Feb. 27, 1915	Madison	31
Jan. 14, 1978	Madison	78	65	Jan. 15, 1916	Madison	31
Feb. 23, 1978	Bloomington	54	58	Mar. 4, 1916	Minneapolis	32
Jan. 25, 1979	Bloomington	61	82	Jan. 13, 1917	Minneapolis	25
Feb. 17, 1979	Madison*	62	68	Mar. 10, 1917	Madison	16
	onsin Won 45, Lost 54			Mar. 2, 1918	Minneapolis	18
*Overtime				Mar. 16, 1918	Madison	11
**Double Overting	ne			Jan. 18, 1919	Minneapolis	11
Highl	ights of Wisconsin-			Mar. 1, 1919	Madison	12
	a Series 1910-1979)		Jan. 31, 1920	Madison	28
	ng Streak: By Wisconsin		Madi	Feb. 28, 1920	Minneapolis	26
son 7. Mar. 7 19	10 to Mar. 6, 1917. At BI	oomii	naton	Jan. 29, 1921	Minneapolis	21
	2 to Jan. 5, 1924. By I			Mar. 5, 1921	Madison	18
	7, 1956 to Feb. 6, 1970.			Jan. 21, 1922	Madison	15
ington 6, Feb. 24	, 1964 to Feb. 17, 1970.	, tt D	00111-	Mar. 4, 1922	Minneapolis	34
						UT

Longest Winning Streak at Home and Away: by Wisconsin-11, Feb. 17, 1912 to Feb. 24, 1919. By Indiana-8, Jan. 7, 1957 to Mar. 6, 1961.

Most Points by One Team in Single Game: 114, by Indiana, Jan. 31, 1976.

Most Points by Both Teams, One Game-199, Feb. 12, 1962 (Wisconsin 105, Indiana 94).

Largest Victory Margin-53, Indiana, Jan. 31, 1976 (114-61); 42, Wisconsin, Feb. 3, 1911 (51-9); 42, Wisconsin, Jan. 12, 1914 (57-15).

INDIVIDUAL SCORING

For Wisconsin-42, by Ken Barnes, Mar. 8, 1965 (at

For Indiana-44, by Jim Rayl, Feb. 12, 1962 (at Bloomington, Ind.).

MINNESOTA

Date			Place Wis.		Орр.
Feb	. 17,	1900	Minneapolis	15	

	Feb.	18,	1935	Minneapolis	28	27
	Feb.	13,	1937	Madison	32	37
	Feb.	27,	1937	Minneapolis	17	30
61						

Jan. 20, 1923

Mar. 3, 1923

Jan. 10, 1925

Jan. 24, 1925

Jan. 5, 1926

Mar. 5, 1926

Jan. 14, 1928

Feb. 11, 1928

Jan. 5, 1929

Jan. 19, 1929

Jan. 19, 1931

Feb. 14, 1931

Feb. 20, 1932

Mar. 7, 1932

Feb. 10, 1934

Mar. 5, 1934

Jan. 21, 1935

Minneapolis

Minneapolis

Minneapolis

Minneapolis

Minneapolis

Minneapolis

Minneapolis

Minneapolis

Madison

Madison

Madison

Madison

Madison

Madison

Madison

Madison

Madison

24 12

36 10

14 16

14 25

36 24

19 31

35 26

38 18

29 21

39 17

26 28

15 42

17 43

21

31 30

34 23

38 31

Jan. 8, 1938 Madison 35 28 Feb. Mar. 5, 1938 Minneapolis 28 35 Jan Feb. 20, 1939 Madison 35 25 Feb. 12, 1940 Madison 36 34 Jan Feb. 26, 1940 Minneapolis 39 44 Ma Jan. 6, 1941 Madison 42 32 Feb. 12, 1942 Minneapolis 49 47 Jan. 30, 1943 Madison 54 33 Mar. 1, 1943 Madison 54 33 Mar. 1, 1943 Minneapolis 49 47 Jan. 30, 1943 Madison 54 33 Mar. 1, 1944 Madison 50 33 Jan. 13, 1945 Madison 50 33 Jan. 13, 1945 Madison 46 37 Feb. 25, 1944 Madison 46 37 Feb. 28, 1947 Madison 45 46 Winneapolis 57 58 Feb. 8, 1947 Madison 60 51 Mar. 1, 1948 Minneapolis 57 58 Feb. 8, 1947 Madison 60 51 Mar. 1, 1948 Minneapolis 49 46 War. 1, 1948 Madison 60 51 Mar. 1, 1949 Madison 75 54 Madison 76 74 Feb. 15, 1954 Madison 76 74 Feb. 15, 1955 Madison 76 74 Feb. 15, 1955 Madison 76 74 Feb. 11, 1956 Madison 77 77 Feb. 18, 1957 Madison 77 77 Feb. 18, 1957 Madison 79 79 Feb. 21, 1955 Madison 70 79 Feb. 21, 1955 Madison 70 79 Feb. 21, 1959 Madison 71 77 Feb. 18, 1957 Madison 71 77 Feb. 18, 1964 Madison 72 66 Feb. 20, 1964 Madison 72 66 Feb. 21, 1964 Madison 72 66 Feb. 21, 1964 Madison 72 66 Feb. 27, 1968 Madison 72 66 Feb	A	MEE- I HAIT	- RECORD	3 111		1313-0
Mar. 5, 1938 Minneapolis 28 35 Jan Feb. 20, 1939 Minneapolis 32 34 Jan Feb. 27, 1939 Madison 35 25 Feb Feb. 12, 1940 Madison 36 34 Jan Feb. 26, 1940 Minneapolis 39 44 Ma Jan. 6, 1941 Madison 42 32 Fel Mar. 2, 1942 Minneapolis 49 47 Jan Jan. 30, 1943 Madison 54 33 Ma Mar. 1, 1943 Minneapolis 49 30 Fel Feb. 25, 1944 Madison 50 33 Jan Jan. 13, 1945 Madison 46 37 Fel Jan. 1949 Madison 46 37 Fel Jan. 1949 Madison 45 46 **O Mar. 4, 1946 Minneapolis 55 58 Jan. 16, 1948 Madison 59 50 Mar. 1, 1948 <th></th> <th>Date</th> <th>Place</th> <th>Wis.</th> <th>Орр.</th> <th>Date</th>		Date	Place	Wis.	Орр.	Date
Feb. 20, 1939 Minneapolis 32 34 Jan Feb. 27, 1939 Madison 35 25 Fet Feb. 26, 1940 Madison 36 34 Jan Feb. 26, 1940 Minneapolis 39 44 Ma Jan. 6, 1941 Minneapolis 27 44 Jan Jan. 1, 1941 Madison 42 32 Fel Mar. 2, 1942 Minneapolis 49 47 Jan Jan. 30, 1943 Madison 54 33 Ma Mar. 1, 1943 Minneapolis 49 30 Fel Feb. 25, 1944 Madison 50 33 Jan Jan. 13, 1945 Madison 40 37 Fel Jan. 1949 Madison 45 46 ************************************		Jan. 8, 1938	Madison	35	28	Feb.
Feb. 12, 1940 Madison 35 25 Feb. 25, 1940 Feb. 12, 1940 Madison 36 34 Jan Feb. 26, 1940 Minneapolis 27 44 Man Jan. 6, 1941 Minneapolis 27 44 Jan Mar. 1, 1941 Madison 42 32 Fel Mar. 2, 1942 Minneapolis 49 47 Jan Jan. 30, 1943 Madison 54 33 Ma Mar. 1, 1943 Minneapolis 49 30 Fel Feb. 25, 1944 Madison 50 33 Jan Jan. 13, 1945 Madison 46 37 Fel Mar. 3, 1945 Madison 45 46 *0 Mar. 4, 1946 Minneapolis 57 58 Feb. 8, 1947 Madison 59 50 Mar. 1, 1947 Minneapolis 41 46 sol Jan. 5, 1948 Madison 59 50 Mar. 1, 1948		Mar. 5, 1938	Minneapolis	28	35	Jan.
Feb. 12, 1940 Madison 36 34 Jan Feb. 26, 1940 Minneapolis 39 44 Ma Jan. 6, 1941 Minneapolis 27 44 Jan Mar. 1, 1941 Madison 42 32 Fel Mar. 2, 1942 Minneapolis 49 47 Jan Jan. 30, 1943 Madison 54 33 Ma Jan. 1, 1943 Minneapolis 34 48 Jar Jan. 29, 1944 Minneapolis 30 Fel Feb. 25, 1944 Madison 50 33 Jar Jan. 13, 1945 Madison 46 37 Fel Mar. 3, 1945 Madison 45 46 *O Mar. 4, 1946 Minneapolis 57 58 Feb. 8, 1947 Madison 59 50 Mar. 1, 1947 Minneapolis 45 46 *O 30 41 46 30 33 47 ap 47 44 44 <td></td> <td>Feb. 20, 1939</td> <td>Minneapolis</td> <td>32</td> <td>34</td> <td>Jan.</td>		Feb. 20, 1939	Minneapolis	32	34	Jan.
Feb. 12, 1940 Madison 36 34 Jan Feb. 26, 1940 Minneapolis 39 44 Ma Jan. 6, 1941 Minneapolis 27 44 Jan Mar. 1, 1941 Madison 42 32 Fel Mar. 2, 1942 Minneapolis 49 47 Jan Jan. 30, 1943 Madison 54 33 Ma Jan. 1, 1943 Minneapolis 34 48 Jar Jan. 29, 1944 Minneapolis 30 Fel Feb. 25, 1944 Madison 50 33 Jar Jan. 13, 1945 Madison 46 37 Fel Mar. 3, 1945 Madison 45 46 *O Mar. 4, 1946 Minneapolis 55 58 Jan. 5, 1948 Madison 59 50 Mar. 1, 1947 Minneapolis 41 46 so Jan. 10, 1949 Madison 59 50 Mar Mar. 1, 1948 <td< td=""><td></td><td>Feb. 27, 1939</td><td>Madison</td><td></td><td>25</td><td>Feb.</td></td<>		Feb. 27, 1939	Madison		25	Feb.
Feb. 26, 1940			Madison	36	34	Jan.
Jan. 6, 1941 Minneapolis 27 44 Jan Mar. 1, 1941 Madison 42 32 Fel Jan. 30, 1943 Madison 54 33 Mar Jan. 30, 1943 Madison 54 33 Mar Jan. 29, 1944 Minneapolis 49 30 Fel Feb. 25, 1944 Madison 50 33 Jan Jan. 13, 1945 Madison 46 37 Fel Jan. 5, 1946 Madison 46 37 Fel Jan. 5, 1946 Madison 45 46 *0 Mar. 4, 1946 Minneapolis 57 58 Feb. 8, 1947 Madison 60 51 Mar. 1, 1947 Minneapolis 55 58 Jan. 5, 1948 Madison 55 58 Jan. 5, 1948 Madison 59 50 Mar. 1, 1948 Minneapolis 41 46 Sol. 31 Jan. 10, 1949 Madison 33 47 ap Mar. 5, 1949 Minneapolis 45 43 ap Mar. 5, 1949 Minneapolis 45 43 ap Mar. 4, 1950 Mainneapolis 47 44 Feb. 9, 1952 Madison 47 54 Jan. 5, 1953 Minneapolis 53 64 ap Feb. 15, 1953 Minneapolis 53 64 ap Feb. 15, 1954 Madison 68 78 Mar. 6, 1954 Minneapolis 78 72 Teb. 11, 1956 Madison 69 71 Minneapolis 78 72 Teb. 11, 1956 Madison 69 71 Apr. 5, 1955 Minneapolis 78 72 Teb. 11, 1956 Madison 69 71 Apr. 5, 1955 Minneapolis 78 72 Teb. 11, 1956 Madison 69 71 Apr. 5, 1955 Minneapolis 78 72 Teb. 11, 1956 Madison 69 71 Apr. 5, 1955 Minneapolis 78 72 Teb. 11, 1956 Madison 71 77 Feb. 18, 1957 Minneapolis 63 71 77 Feb. 18, 1957 Minneapolis 72 86 Feb. 20, 1961 Madison 83 75 Feb. 18, 1962 Minneapolis 72 86 Feb. 20, 1961 Madison 83 75 Feb. 18, 1962 Minneapolis 72 86 Feb. 21, 1959 Madison 90 92 Feb. 18, 1963 Minneapolis 72 86 Feb. 18, 1964 Minneapolis 72 62 Feb. 14, 1969 Madison 90 90 90 90 90 90 90		Feb. 26, 1940	Minneapolis		44	Mar
Mar. 1, 1941 Madison 42 32 Fel Mar. 2, 1942 Minneapolis 49 47 Jar Jan. 30, 1943 Madison 54 33 Ma Mar. 1, 1943 Minneapolis 34 48 Jar Jan. 1945 Minneapolis 49 30 Fel Feb. 25, 1944 Madison 50 33 Jar Jan. 13, 1945 Madison 46 37 Fel Mar. 3, 1945 Madison 45 46 *0 Mar. 4, 1946 Minneapolis 57 58 Feb. 8, 1947 Madison 60 51 Mar. 1, 1944 Minneapolis 55 58 Jan. 1948 Minneapolis 45 46 *0 Mar. 1, 1948 Minneapolis 45 43 ne Jan. 1949 Madison 59 50 Mar. 1, 1949 Madison 57 54 30 ne Jan. 1949 Madison 57 54 43 ne				27	44	Jan.
Mar. 2, 1942 Minneapolis 49 47 Jar. 30, 1943 Madison 54 33 Ma Mar. 1, 1943 Minneapolis 34 48 Jar. 29, 1944 Minneapolis 49 30 Fel Feb. 25, 1944 Madison 50 33 Jar. 13, 1945 Madison 46 37 Fel Mar. 3, 1945 Madison 46 37 Fel Mar. 4, 1946 Minneapolis 50 54		Mar. 1, 1941		42	32	Feb
Jan. 30, 1943 Madison 54 33 Ma Mar. 1, 1943 Minneapolis 34 48 Jar Jan. 29, 1944 Minneapolis 49 30 Fel Feb. 25, 1944 Madison 50 33 Jar Jan. 13, 1945 Madison 46 37 Fel Mar. 3, 1945 Minneapolis 50 54 Jan. 5, 1946 Madison 45 46 *0 Mar. 4, 1946 Minneapolis 57 58 Feb. 8, 1947 Madison 60 51 Mar. 1, 1947 Minneapolis 55 58 Jan. 5, 1948 Madison 59 50 Mar. 1, 1948 Minneapolis 41 46 So Jan. 10, 1949 Madison 59 50 Mar. 1, 1949 Minneapolis 45 43 ne Jan. 16, 1950 Madison 57 54 (in Mar. 4, 1950 Minneapolis 47 44 Feb. 9, 1952 Madison 47 54 Jan. 12, 1953 Madison 47 54 Jan. 12, 1953 Madison 76 74 Feb. 15, 1954 Madison 68 78 Mar. 6, 1954 Minneapolis 78 72 1, Feb. 11, 1955 Madison 69 71 Mar. 5, 1955 Minneapolis 78 72 1, Feb. 11, 1956 Madison 71 77 Feb. 13, 1959 Minneapolis 63 71 Jan. 3, 1959 Minneapolis 63 71 Jan. 3, 1959 Madison 75 Feb. 24, 1958 Madison 75 Feb. 21, 1959 Madison 71 77 Feb. 18, 1957 Minneapolis 72 86 Feb. 20, 1961 Madison 83 75 Feb. 21, 1959 Madison 90 92 Feb. 2, 1963 Madison 90 92 Feb. 2, 1963 Madison 90 92 Feb. 2, 1964 Madison 90 92 Feb. 2, 1963 Madison 90 92 Feb. 1, 1964 Minneapolis 72 Feb. 11, 1964 Minneapolis 72 Feb. 11, 1964 Minneapolis 72 Feb. 11, 1964 Minneapolis 72 Feb. 12, 1964 Madison 90 92 Feb. 2, 1963 Madison 90 92 Feb. 2, 1963 Madison 90 92 Feb. 2, 1964 Madison 90 92 Feb. 14, 1967 Madison 90 94 Feb. 17, 1968 Minneapolis 72 Feb. 11, 1964 Minneapolis 92 Feb. 12, 1968 Madison 90 92 Feb. 2, 1968 Madison 90 92 Feb. 11, 1969 Minneapolis 90 91			Minneapolis	49	47	Jan.
Jan. 29, 1944 Minneapolis 49 30 Fel				54	33	Mar
Feb. 25, 1944 Madison 50 33 Jar. 13, 1945 Madison 46 37 Fel Mar. 3, 1945 Minneapolis 50 54 Jan. 5, 1946 Madison 45 46 *0 Mar. 4, 1946 Minneapolis 57 58 Feb. 8, 1947 Madison 60 51 Mar. 1, 1947 Minneapolis 55 58 Jan. 5, 1948 Madison 59 50 Mar. 1, 1948 Minneapolis 41 46 app. Mar. 1, 1949 Madison 33 47 app. Mar. 5, 1949 Minneapolis 45 43 Jan. 16, 1950 Madison 57 54 Jan. 16, 1950 Madison 57 54 Jan. 5, 1953 Minneapolis 47 44 Feb. 9, 1952 Madison 47 54 Jan. 5, 1953 Minneapolis 53 64 Jan. 12, 1953 Madison 76 74 Feb. 15, 1954 Madison 68 78 Mar. 6, 1954 Minneapolis 78 72 In Feb. 11, 1956 Madison 69 71 Mar. 5, 1955 Minneapolis 78 72 In Feb. 11, 1956 Madison 69 71 Mar. 5, 1955 Minneapolis 78 72 In Feb. 11, 1956 Madison 70 Feb. 11, 1956 Madison 71 77 Feb. 18, 1957 Minneapolis 78 72 In Feb. 11, 1956 Madison 71 77 Feb. 18, 1957 Minneapolis 66 79 Feb. 21, 1959 Madison 75 Feb. 11, 1956 Madison 75 Feb. 11, 1959 Madison 75 Feb. 11, 1956 Madison 90 92 Feb. 21, 1959 Madison 90 92 Feb. 21, 1959 Madison 90 92 Feb. 21, 1964 Madison 90 92 Feb. 21, 1964 Madison 90 92 Feb. 11, 1964 Minneapolis 57 Jan. 30, 1968 Minneap		Mar. 1, 1943	Minneapolis	34	48	Jan.
Jan. 13, 1945 Madison		Jan. 29, 1944	Minneapolis	49	30	Feb
Mar. 3, 1945 Minneapolis 50 54 Jan. 5, 1946 Madison 45 46 *O Mar. 4, 1946 Minneapolis 57 58 Feb. 8, 1947 Madison 60 51 Mar. 1, 1947 Minneapolis 55 58 Jan. 5, 1948 Madison 59 50 Mar. 1, 1948 Minneapolis 41 46 soi Jan. 10, 1949 Madison 33 47 app Mar. 5, 1949 Minneapolis 45 43 ne Jan. 16, 1950 Madison 57 54 Gin Mar. 4, 1950 Minneapolis 40 54 43 ne Feb. 3, 1951 Minneapolis 47 44 54 44 54 54 44 54 54 46 76 74 77 78 78 78 78 <		Feb. 25, 1944	Madison	50	33	Jan.
Jan. 5, 1946 Madison 45 46 **O Mar. 4, 1946 Minneapolis 57 58 Feb. 8, 1947 Madison 60 51 Mar. 1, 1947 Minneapolis 55 58 Jan. 5, 1948 Madison 59 50 Mar. 1, 1948 Minneapolis 41 46 so Jan. 10, 1949 Madison 33 47 ap Mar. 5, 1949 Minneapolis 45 43 ap Mar. 5, 1949 Minneapolis 60 54 Feb. 3, 1951 Minneapolis 47 44 Feb. 9, 1952 Madison 47 54 Jan. 12, 1953 Madison 47 54 Jan. 12, 1953 Madison 76 74 Feb. 15, 1954 Madison 68 78 Mar. 6, 1954 Minneapolis 73 78 ne Feb. 21, 1955 Madison 69 71 Mar. 5, 1955 Minneapolis 78 72 Feb. 11, 1956 Madison 71 77 Feb. 18, 1957 Minneapolis 63 71 Jan. 3, 1959 Minneapolis 63 71 Jan. 3, 1959 Minneapolis 63 71 Jan. 3, 1959 Madison (tv) 66 71 Feb. 24, 1958 Madison (tv) 66 71 Feb. 21, 1959 Madison (tv) 69 Feb. 11, 1956 Madison (tv) 69 Feb. 21, 1959 Madison (tv) 69 Feb. 21, 1959 Madison (tv) 69 Feb. 21, 1959 Madison (tv) 50 69 Feb. 21, 1959 Madison 90 92 Feb. 21, 1959 Madison 90 92 Feb. 21, 1964 Minneapolis (tv) 94 88 Feb. 21, 1964 Minneapolis 92 111 Mar. 2, 1964 Madison 96 105 Date of the properties of th		Jan. 13, 1945	Madison	46	37	Feb
Mar. 4, 1946 Minneapolis 57 58 Feb. 8, 1947 Madison 60 51 Mar. 1, 1948 Minneapolis 55 58 Jan. 5, 1948 Madison 59 50 Mar. 1, 1948 Minneapolis 41 46 Jan. 10, 1949 Madison 33 47 Mar. 5, 1949 Minneapolis 45 43 ne Jan. 16, 1950 Madison 57 54 Jan. 16, 1950 Minneapolis 60 54 Feb. 3, 1951 Minneapolis 47 44 Feb. 9, 1952 Madison 47 54 Jan. 12, 1953 Madison 76 74 Feb. 15, 1954 Madison 68 78 Mar. 6, 1954 Minneapolis* 73 78 ne Feb. 11, 1955 Madison 69 71 Mar. 5, 1955 Minneapolis 78 72 Feb. 11, 1956 Madison 69 71 Mar. 5, 1955 Minneapolis 78 72 Feb. 11, 1956 Madison 71 77 Feb. 18, 1957 Minneapolis 63 71 Jan. 3, 1959 Minneapolis 63 71 Feb. 24, 1958 Minneapolis 63 71 Jan. 3, 1959 Minneapolis 63 71 Feb. 27, 1968 Minneapolis 72 86 Feb. 20, 1961 Madison 70 99 Feb. 21, 1964 Minneapolis 72 86 Feb. 2, 1963 Madison 90 92 Feb. 2, 1963 Madison 90 92 Feb. 1, 1964 Minneapolis 92 111 Mar. 2, 1964 Madison 96 105 Jan. 3, 1960 Minneapolis 97 Feb. 18, 1963 Minneapolis 99 Jan. 30, 1968 Minneapolis 99 Jan. 31, 1970 Madison 90 Jan. 31, 1970 Madison 90 Jan. 31, 1970 Madison 90 Jan. 31, 1970 Minneapolis 99 Jan. 31, 1971 Minneapoli		Mar. 3, 1945	Minneapolis	50	54	
Mar. 4, 1946 Minneapolis 57 58 Feb. 8, 1947 Madison 60 51 Mar. 1, 1947 Minneapolis 55 58 Jan. 5, 1948 Madison 59 50 Mar. 1, 1948 Minneapolis 41 46 soi Jan. 10, 1949 Madison 33 47 ap Mar. 5, 1949 Minneapolis 45 43 ne Jan. 16, 1950 Madison 57 54 (in Mar. 4, 1950 Minneapolis 60 54 Feb. 3, 1951 Minneapolis 47 44 Feb. 9, 1952 Madison 47 54 Co Go Jan. 19, 1953 Madison 47 54 Co Go Jan. 19, 1953 Madison 68 78 Madison 68 78 Mar. 6, 1954 Minneapolis 73 78 ne Feb. 21, 1955 Madison 69 71 Mar. 6, 1954 Minneapolis 73 78 ne 72 Feb. 11, 1956		Jan. 5, 1946	Madison	45	46	*0v
Feb. 8, 1947 Madison 60 51 Mar. 1, 1947 Minneapolis 55 58 Jan. 5, 1948 Madison 59 50 Mar. 1, 1948 Minneapolis 41 46 so Jan. 16, 1950 Madison 33 47 ap Mar. 5, 1949 Minneapolis 45 43 ne Jan. 16, 1950 Madison 57 54 Jan Je Feb. 3, 1951 Minneapolis 47 44 44 Feb. 9, 1952 Madison 47 54 Au Feb. 3, 1953 Minneapolis 53 64 ne Feb. 1, 1953 Madison 76 74 pr Feb. 15, 1954 Madison 68 78 Mar Mar. 6, 1954 Minneapolis 73 78 ne Feb. 11, 1956 Madison 71 <		Mar. 4, 1946	Minneapolis	57	58	
Jan. 5, 1948 Madison 59 50 Mar. 1, 1948 Minneapolis 41 46 Jan. 10, 1949 Madison 33 47 Mar. 5, 1949 Minneapolis 45 43 Jan. 16, 1950 Madison 57 54 Gin Mar. 4, 1950 Minneapolis 60 54 Feb. 3, 1951 Minneapolis 47 44 Feb. 9, 1952 Madison 47 54 Jan. 5, 1953 Minneapolis 53 64 Jan. 12, 1953 Madison 76 74 Feb. 15, 1954 Madison 68 78 Mar. 6, 1954 Minneapolis* 73 78 Feb. 21, 1955 Madison 69 71 Mar. 5, 1955 Minneapolis 78 72 Feb. 11, 1956 Madison 71 77 Feb. 18, 1957 Minneapolis 53 85 Feb. 24, 1958 Minneapolis 63 71 Jan. 3, 1959 Minneapolis 63 71 Jan. 3, 1959 Minneapolis 63 71 Jan. 3, 1959 Minneapolis 66 79 Feb. 21, 1959 Madison (tv) 66 71 Feb. 21, 1959 Madison (tv) 50 69 Feb. 20, 1961 Madison 83 75 Feb. 3, 1962 Minneapolis 72 86 Feb. 20, 1961 Madison 83 75 Feb. 2, 1963 Madison 90 92 Feb. 2, 1963 Madison 68 69 Feb. 18, 1964 Minneapolis 48 72 Feb. 1, 1964 Minneapolis 48 72 Feb. 1, 1964 Minneapolis 92 111 Mar. 2, 1964 Madison 90 92 Feb. 1, 1965 Madison 90 92 Feb. 1, 1965 Madison 90 92 Feb. 1, 1964 Minneapolis 92 111 Mar. 2, 1964 Madison 96 105 Jan. 30, 1968 Minneapolis 72 62 Feb. 1, 1966 Minneapolis 72 Feb. 1, 1967 Madison 91 101 Jan. 30, 1968 Minneapolis 72 Feb. 14, 1967 Madison 91 101 Jan. 30, 1968 Minneapolis 72 Feb. 14, 1967 Madison 94 82 Jan. 30, 1968 Minneapolis 72 Feb. 11, 1969 Madison 94 Feb. 11, 1969 Madison 94 Feb. 11, 1969 Madison 94 Feb. 11, 1969 Minneapolis 69 Jan. 30, 1968 Minneapolis 69 Jan. 31, 1970 Madison 90 Mar. 6, 1971 Minneapolis 98				60	51	
Jan. 5, 1948 Madison 59 50 Mar. 1, 1948 Minneapolis 41 46 Jan. 10, 1949 Madison 33 47 Mar. 5, 1949 Minneapolis 45 43 Jan. 16, 1950 Madison 57 54 Gin Mar. 4, 1950 Minneapolis 60 54 Feb. 3, 1951 Minneapolis 47 44 Feb. 9, 1952 Madison 47 54 Jan. 5, 1953 Minneapolis 53 64 Jan. 12, 1953 Madison 76 74 Feb. 15, 1954 Madison 68 78 Mar. 6, 1954 Minneapolis* 73 78 Feb. 21, 1955 Madison 69 71 Mar. 5, 1955 Minneapolis 78 72 Feb. 11, 1956 Madison 71 77 Feb. 18, 1957 Minneapolis 53 85 Feb. 24, 1958 Minneapolis 63 71 Jan. 3, 1959 Minneapolis 63 71 Jan. 3, 1959 Minneapolis 63 71 Jan. 3, 1959 Minneapolis 66 79 Feb. 21, 1959 Madison (tv) 66 71 Feb. 21, 1959 Madison (tv) 50 69 Feb. 20, 1961 Madison 83 75 Feb. 3, 1962 Minneapolis 72 86 Feb. 20, 1961 Madison 83 75 Feb. 2, 1963 Madison 90 92 Feb. 2, 1963 Madison 68 69 Feb. 18, 1964 Minneapolis 48 72 Feb. 1, 1964 Minneapolis 48 72 Feb. 1, 1964 Minneapolis 92 111 Mar. 2, 1964 Madison 90 92 Feb. 1, 1965 Madison 90 92 Feb. 1, 1965 Madison 90 92 Feb. 1, 1964 Minneapolis 92 111 Mar. 2, 1964 Madison 96 105 Jan. 30, 1968 Minneapolis 72 62 Feb. 1, 1966 Minneapolis 72 Feb. 1, 1967 Madison 91 101 Jan. 30, 1968 Minneapolis 72 Feb. 14, 1967 Madison 91 101 Jan. 30, 1968 Minneapolis 72 Feb. 14, 1967 Madison 94 82 Jan. 30, 1968 Minneapolis 72 Feb. 11, 1969 Madison 94 Feb. 11, 1969 Madison 94 Feb. 11, 1969 Madison 94 Feb. 11, 1969 Minneapolis 69 Jan. 30, 1968 Minneapolis 69 Jan. 31, 1970 Madison 90 Mar. 6, 1971 Minneapolis 98		Mar. 1, 1947	Minneapolis	55	58	
Jan. 10, 1949 Madison 33 47 ap Mar. 5, 1949 Minneapolis 45 43 ne Jan. 16, 1950 Madison 57 54 Jan Mar. 4, 1950 Minneapolis 60 54 Feb. 3, 1951 Minneapolis 47 44 Feb. 9, 1952 Madison 47 54 Jan. 5, 1953 Minneapolis 53 64 Jan. 12, 1953 Madison 68 78 Mar. 6, 1954 Madison 68 78 Mar. 6, 1954 Minneapolis* 73 78 ne Feb. 21, 1955 Madison 69 71 Mar. 5, 1955 Minneapolis 78 72 1, Feb. 11, 1956 Madison 71 77 Feb. 18, 1957 Minneapolis 53 85 Feb. 8, 1958 Madison (tv) 66 71 Feb. 24, 1958 Minneapolis 63 71 Jan. 3, 1959 Minneapolis 63 71 Jan. 3, 1959 Minneapolis 66 79 Feb. 21, 1959 Madison (tv) 50 69 Feb. 21, 1959 Madison (tv) 94 88 Feb. 20, 1961 Madison 83 75 Feb. 3, 1962 Minneapolis (tv) 94 88 Feb. 20, 1961 Madison 83 75 Feb. 2, 1963 Madison 90 92 Feb. 2, 1963 Madison 90 92 Feb. 1, 1964 Minneapolis 48 72 Feb. 1, 1964 Minneapolis 92 111 Mar. 2, 1964 Madison 96 105 Jan. 9, 1965 Madison 96 105 Jan. 9, 1965 Madison 91 101 Jan Mar. 7, 1966 Minneapolis 87 74 Feb. 14, 1967 Madison 96 105 Jan. 30, 1968 Minneapolis 72 62 Feb. 27, 1968 Madison 91 101 Jan. 7, 1966 Minneapolis 72 62 Feb. 14, 1967 Madison 96 105 Jan. 30, 1968 Minneapolis 72 62 Feb. 27, 1968 Madison 94 82 Jan. 14, 1969 Madison 94 82 Jan. 14, 1969 Madison 94 82 Jan. 14, 1969 Madison 96 63 Feb. 11, 1969 Minneapolis 69 63			Madison	59	50	I
Jan. 10, 1949 Madison 33 47 Mar. 5, 1949 Minneapolis 45 43 Jan. 16, 1950 Madison 57 54 Mar. 4, 1950 Minneapolis 60 54 Feb. 3, 1951 Minneapolis 47 44 Feb. 9, 1952 Madison 47 54 Jan. 12, 1953 Madison 53 64 Jan. 12, 1953 Madison 68 78 Mar. 6, 1954 Minneapolis* 73 78 Feb. 15, 1954 Madison 68 78 Mar. 6, 1954 Minneapolis 78 72 Feb. 11, 1955 Madison 71 77 Feb. 18, 1957 Minneapolis 53 85 Feb. 21, 1956 Madison 71 77 Feb. 18, 1957 Minneapolis 53 85 Feb. 8, 1958 Madison 71 77 Feb. 18, 1957 Minneapolis 53 85 Feb. 24, 1958 Madison (tv) 66 71 Jan. 3, 1959 Minneapolis 63 71 Jan. 3, 1959 Minneapolis 66 79 Feb. 21, 1959 Madison (tv) 50 69 Feb. 21, 1959 Madison (tv) 50 69 Jan. 30, 1960 Minneapolis 72 86 Feb. 20, 1961 Madison 83 75 Feb. 3, 1962 Minneapolis (tv) 94 88 Feb. 20, 1961 Madison 83 75 Feb. 3, 1962 Minneapolis (tv) 94 88 Feb. 20, 1961 Madison 83 75 Feb. 1, 1964 Minneapolis 48 72 Feb. 1, 1964 Minneapolis 90 92 Feb. 2, 1963 Madison 90 92 Feb. 1, 1964 Minneapolis 92 111 Mar. 2, 1964 Madison 96 105 Jan. 9, 1965 Madison 91 101 Jan. 9, 1965 Minneapolis 72 62 Feb. 14, 1967 Madison 91 101 Jan. 9, 1965 Madison 91 101 Jan. 9, 1966 Minneapolis 72 62 Feb. 14, 1967 Madison 91 101 Jan. 9, 1968 Minneapolis 72 62 Feb. 11, 1969 Madison 94 82 Jan. 14, 1969 Madison 94 82 Jan. 14, 1969 Madison 96 85 Feb. 11, 1969 Minneapolis 69 63 Feb. 11, 1969 Minne		Mar. 1, 1948	Minneapolis	41	46	son
Mar. 5, 1949 Minneapolis 45 43 ne Jan. 16, 1950 Madison 57 54 Jain Mar. 4, 1950 Minneapolis 60 54 Jain Feb. 3, 1951 Minneapolis 47 44 Feb. 9, 1952 Madison 47 54 co Jan. 12, 1953 Manneapolis 53 64 ne Jan. 12, 1953 Madison 68 78 Mar. 6, 1954 Minneapolis* 73 78 ne Feb. 15, 1955 Madison 69 71 ne Feb. 21, 1955 Madison 69 71 nr Feb. 1955 Minneapolis 78 72 1, Feb. 18, 1957 Minneapolis 53 85 19 Feb. 18, 1958 Madison 71 77 77 Feb. 18, 1958 Madison (tv) 66 71 11 Feb. 24, 1958 Minneapolis 62 79 70 Feb.		Jan. 10, 1949		33	47	apo
Jan. 16, 1950 Madison 57 54 Jan Mar. 4, 1950 Minneapolis 60 54 Jan Mar. 4, 1950 Minneapolis 60 54 Jan Mar. 4, 1950 Minneapolis 47 44 Feb. 9, 1952 Madison 47 54 co Jan. 5, 1953 Minneapolis 53 64 ne Feb. 15, 1954 Madison 68 78 Mar. 6, 1954 Minneapolis* 73 78 ne Feb. 21, 1955 Madison 69 71 Mar. 5, 1955 Minneapolis 78 72 1, Feb. 11, 1956 Madison 71 77 Feb. 18, 1957 Minneapolis 53 85 19 Feb. 8, 1958 Madison (tv) 66 71 Feb. 24, 1958 Minneapolis 63 71 Jan. 3, 1959 Minneapolis 66 79 Feb. 21, 1959 Madison (tv) 50 69 Feb. 21, 1959 Madison (tv) 50 69 Feb. 21, 1959 Madison (tv) 50 69 Feb. 20, 1961 Madison 83 75 Feb. 3, 1962 Minneapolis (tv) 94 88 Feb. 20, 1961 Madison 90 92 Feb. 2, 1963 Madison 90 92 Feb. 1, 1964 Minneapolis 48 72 Feb. 1, 1964 Minneapolis 92 111 Mar. 2, 1964 Madison 96 105 Da Jan. 9, 1965 Madison 96 105 Da Jan. 9, 1965 Madison 91 101 Jan Mar. 7, 1966 Minneapolis 87 74 Feb. 14, 1967 Madison 91 101 Jan Mar. 7, 1966 Minneapolis 72 62 Feb. 27, 1968 Madison 91 101 Jan Mar. 7, 1966 Minneapolis 72 62 Feb. 14, 1967 Madison 94 82 Jan. 14, 1969 Madison 94 82 Jan. 14, 1969 Madison 96 63 Feb. 11, 1969 Minneapolis 69 63 Feb. 11, 1969 Minnea			Minneapolis	45	43	nes
Feb. 3, 1951 Minneapolis 47 44 Feb. 9, 1952 Madison 47 54 Jan. 12, 1953 Madison 76 74 Feb. 15, 1954 Madison 68 78 Mar. 6, 1954 Minneapolis* 73 78 Feb. 15, 1955 Minneapolis 78 72 Feb. 11, 1956 Madison 71 77 Feb. 18, 1957 Minneapolis 53 85 Feb. 11, 1956 Madison 71 77 Feb. 18, 1957 Minneapolis 53 85 Feb. 18, 1957 Minneapolis 53 85 Feb. 24, 1958 Madison (tv) 66 71 Jan. 3, 1959 Minneapolis 63 71 Jan. 3, 1959 Minneapolis 66 79 Feb. 21, 1959 Madison (tv) 50 69 Feb. 21, 1959 Madison (tv) 50 69 Feb. 20, 1961 Madison 83 75 Feb. 3, 1962 Minneapolis (tv) 94 88 Feb. 26, 1962 Madison 83 75 Feb. 3, 1962 Minneapolis (tv) 94 88 Feb. 26, 1963 Madison 83 75 Feb. 1, 1964 Minneapolis 48 72 Feb. 1, 1964 Minneapolis 90 92 Feb. 2, 1963 Madison 90 92 Feb. 1, 1964 Minneapolis 92 111 Mar. 2, 1964 Madison 96 105 Jan. 9, 1965 Madison 91 101 Jan. 9, 1965 Madison 91 101 Jan. 9, 1965 Madison 91 101 Jan. 9, 1966 Minneapolis 72 62 Feb. 14, 1967 Madison 91 101 Jan. 30, 1968 Minneapolis 72 62 Feb. 27, 1968 Madison 94 82 Jan. 14, 1969 Madison 94 82 Jan. 14, 1969 Madison 96 85 Jan. 13, 1970 Madison 90 84 Mar. 6, 1971 Minneapolis 98 104 Mar. 6, 1971 Minneapolis 98 104			Madison	57	54	(in
Feb. 3, 1951 Minneapolis 47 44 Feb. 9, 1952 Madison 47 54 Jan. 5, 1953 Minneapolis 53 64 Jan. 12, 1953 Madison 76 74 Feb. 15, 1954 Madison 68 78 Mar. 6, 1954 Minneapolis* 73 78 Feb. 21, 1955 Madison 69 71 Mar. 5, 1955 Minneapolis 78 72 1, Feb. 11, 1956 Madison 71 77 Feb. 18, 1957 Minneapolis 53 85 Feb. 8, 1958 Minneapolis 66 71 Feb. 24, 1958 Minneapolis 66 71 Jan. 3, 1959 Minneapolis 66 79 Feb. 21, 1959 Madison (tv) 66 71 Jan. 3, 1959 Minneapolis 66 79 Feb. 21, 1959 Madison (tv) 50 69 Jan. 30, 1960 Minneapolis 72 86 Feb. 20, 1961 Madison 83 75 Feb. 3, 1962 Minneapolis (tv) 94 88 Feb. 26, 1962 Madison 90 92 Feb. 2, 1963 Madison 83 75 Feb. 18, 1963 Minneapolis 48 72 Feb. 1, 1964 Minneapolis 92 111 Mar. 2, 1964 Madison 96 105 Jan. 9, 1965 Madison 96 105 Jan. 9, 1965 Madison 91 101 Mar. 7, 1966 Minneapolis 87 74 Feb. 16, 1965 Madison 91 101 Mar. 7, 1966 Minneapolis 72 62 Feb. 14, 1967 Madison 94 82 Jan. 30, 1968 Minneapolis 72 62 Feb. 27, 1968 Madison 94 82 Jan. 14, 1969 Madison 96 63 Feb. 11, 1969 Minneapolis 69 63 Feb. 11, 1969 Minneapolis		Mar. 4, 1950	Minneapolis	60	54	Jan
Jan. 5, 1953 Minneapolis 53 64 pr Jan. 12, 1953 Madison 76 74 pr Feb. 15, 1954 Madison 68 78 Mar. 6, 1954 Minneapolis* 73 78 ne Feb. 21, 1955 Madison 69 71 Mar. 5, 1955 Minneapolis 78 72 1, Feb. 11, 1956 Madison 71 77 Feb. 18, 1957 Minneapolis 53 85 19 Feb. 24, 1958 Madison (tv) 66 71 Jan. 3, 1959 Minneapolis 63 71 Jan. 3, 1959 Minneapolis 66 79 Feb. 21, 1959 Madison (tv) 50 69 Feb. 21, 1959 Madison (tv) 50 69 Feb. 20, 1961 Madison 83 75 Feb. 3, 1962 Minneapolis (tv) 94 88 Feb. 20, 1961 Madison 83 75 Feb. 3, 1962 Minneapolis (tv) 94 88 Feb. 26, 1962 Madison 90 92 Feb. 2, 1963 Madison 68 69 Feb. 18, 1963 Minneapolis 48 72 Feb. 1, 1964 Minneapolis 92 111 Mar. 2, 1964 Madison 96 105 Jan. 9, 1965 Madison 96 105 Jan. 9, 1965 Minneapolis 87 74 Feb. 16, 1965 Madison 91 101 Jan. 9, 1966 Minneapolis 87 74 Feb. 14, 1967 Madison 85 75 Jan. 30, 1968 Minneapolis 72 62 Feb. 27, 1968 Madison 94 82 Jan. 14, 1969 Madison 94 82 Jan. 14, 1969 Madison 96 83 Feb. 11, 1969 Minneapolis 69 63 Feb. 1		Feb. 3, 1951	Minneapolis	47	44	
Jan. 12, 1953 Madison 76 74 pr Feb. 15, 1954 Madison 68 78 Mar. 6, 1954 Minneapolis* 73 78 ne Feb. 21, 1955 Madison 69 71 Mar. 5, 1955 Minneapolis 78 72 1, Feb. 11, 1956 Madison 71 77 Feb. 18, 1957 Minneapolis 53 85 19 Feb. 8, 1958 Madison (tv) 66 71 Feb. 24, 1958 Minneapolis 63 71 Jan. 3, 1959 Minneapolis 66 79 Feb. 21, 1959 Madison (tv) 50 69 Feb. 21, 1959 Madison (tv) 50 69 Feb. 20, 1961 Madison 83 75 Feb. 3, 1962 Minneapolis (tv) 94 88 Feb. 20, 1961 Madison 90 92 Feb. 2, 1963 Madison 90 92 Feb. 1, 1964 Minneapolis 48 72 Feb. 1, 1964 Minneapolis 92 111 Mar. 2, 1964 Madison 96 105 Jan. 9, 1965 Madison 96 105 Jan. 9, 1965 Minneapolis 87 74 Feb. 16, 1965 Madison 91 101 Jan. 9, 1965 Minneapolis 87 74 Feb. 16, 1965 Madison 91 101 Jan. 7, 1966 Minneapolis 87 74 Feb. 14, 1967 Madison 95 75 Jan. 30, 1968 Minneapolis 72 62 Feb. 27, 1968 Madison 94 82 Jan. 14, 1969 Madison 94 82 Jan. 14, 1969 Madison 96 85 Jan. 13, 1970 Madison 90 84 Mar. 6, 1971 Minneapolis 99 104 Mar. 6, 1971 Minneapolis 99 104 Mar. 6, 1971 Minneapolis 99 81		Feb. 9, 1952	Madison	47	54	con
Feb. 15, 1954 Madison 68 78 Mar. 6, 1954 Minneapolis* 73 78 ne Feb. 21, 1955 Madison 69 71 Mar. 5, 1955 Minneapolis 78 72 1, Feb. 11, 1956 Madison 71 77 Feb. 18, 1957 Minneapolis 53 85 Feb. 8, 1958 Madison (tv) 66 71 Jan. 3, 1959 Minneapolis 63 71 Jan. 3, 1959 Minneapolis 66 79 Feb. 21, 1959 Madison (tv) 50 69 Jan. 30, 1960 Minneapolis 72 86 Feb. 20, 1961 Madison 83 75 Feb. 3, 1962 Minneapolis (tv) 94 88 Feb. 26, 1962 Madison 90 92 Feb. 2, 1963 Madison 90 92 Feb. 18, 1964 Minneapolis 48 72 Feb. 1, 1964 Minneapolis 92 111 Mar. 2, 1964 Madison 96 105 Jan. 9, 1965 Minneapolis 72 Feb. 16, 1965 Madison 96 105 Jan. 9, 1965 Minneapolis 72 Feb. 14, 1967 Madison 91 101 Mar. 7, 1966 Minneapolis 87 74 Feb. 14, 1967 Madison 95 75 Jan. 30, 1968 Minneapolis 72 Feb. 14, 1967 Madison 94 82 Jan. 14, 1969 Madison 94 82 Jan. 14, 1969 Madison 94 82 Jan. 14, 1969 Madison 96 83 Feb. 11, 1969 Minneapolis 69 63 Feb. 11, 1969 Minneapolis 69 63 Feb. 11, 1969 Minneapolis 69 63 Jan. 13, 1970 Madison 90 84 Mar. 6, 1971 Minneapolis 98 104		Jan. 5, 1953	Minneapolis	53	64	nes
Mar. 6, 1954 Minneapolis* 73 78 ne Feb. 21, 1955 Madison 69 71 1 Mar. 5, 1955 Minneapolis 78 72 1, Feb. 11, 1956 Madison 71 77 77 Feb. 18, 1957 Minneapolis 53 85 19 Feb. 8, 1958 Madison (tv) 66 71 11 Feb. 24, 1958 Minneapolis 63 71 Co Jan. 3, 1959 Minneapolis 66 79 Fe Feb. 21, 1959 Madison (tv) 50 69 Fo Jan. 30, 1960 Minneapolis 72 86 Fe Feb. 21, 961 Madison 83 75 Fe Feb. 2, 1963 Madison 90 92 Pe 92 Pe 92 Pe 94 88 Fo 94 72 Fe		Jan. 12, 1953	Madison	76	74	pro
Feb. 21, 1955 Madison 69 71 Mar. 5, 1955 Minneapolis 78 72 1, Feb. 11, 1956 Madison 71 77 Feb. 18, 1957 Minneapolis 53 85 Feb. 8, 1958 Madison (tv) 66 71 Feb. 24, 1958 Minneapolis 63 71 Jan. 3, 1959 Minneapolis 66 79 Feb. 21, 1959 Madison (tv) 50 69 Jan. 30, 1960 Minneapolis 72 86 Feb. 20, 1961 Madison 83 75 Feb. 3, 1962 Minneapolis (tv) 94 88 Feb. 26, 1962 Madison 90 92 Feb. 2, 1963 Madison 68 69 Feb. 18, 1963 Minneapolis 48 72 Feb. 1, 1964 Minneapolis 92 111 Mar. 2, 1964 Madison 96 105 Jan. 9, 1965 Minneapolis 57 81 Mar. 7, 1966 Minneapolis 87 74 Feb. 16, 1965 Madison 91 101 Mar. 7, 1966 Minneapolis 87 74 Feb. 14, 1967 Madison 95 75 Jan. 30, 1968 Minneapolis 72 Feb. 14, 1967 Madison 94 82 Jan. 14, 1969 Madison 94 82 Jan. 14, 1969 Madison 96 85 Jan. 13, 1970 Madison 90 84 Mar. 6, 1971 Minneapolis 69 63 Feb. 11, 1969 Minneapolis 69 63 Jan. 13, 1970 Madison 90 84 Mar. 6, 1971 Minneapolis 98 104						
Mar. 5, 1955 Minneapolis 78 72 Feb. 11, 1956 Madison 71 77 Feb. 18, 1957 Minneapolis 53 85 19 Feb. 8, 1958 Madison (tv) 66 71 11 Feb. 24, 1958 Minneapolis 63 71 CO Jan. 3, 1959 Minneapolis 66 79 Fe Feb. 21, 1959 Madison (tv) 50 69 Fo Jan. 30, 1960 Minneapolis 72 86 Fe Feb. 21, 1959 Madison 83 75 Fe Feb. 3, 1962 Minneapolis (tv) 94 88 Fo Feb. 2, 1963 Madison 68 69 Fe Feb. 2, 1963 Madison 68 69 Fe Feb. 1, 1964 Minneapolis 92 111 Marx 72 Fe Feb. 1, 1964 Madison 96 105 Da Jan. 101 Jan. 101 Jan. 101 Jan. 101 Jan. 101<						nes
Feb. 11, 1956 Madison 71 77 Feb. 18, 1957 Minneapolis 53 85 Feb. 8, 1958 Madison (tv) 66 71 Feb. 24, 1958 Minneapolis 63 71 Jan. 3, 1959 Minneapolis 66 79 Feb. 21, 1959 Madison (tv) 50 69 Jan. 30, 1960 Minneapolis 72 86 Feb. 20, 1961 Madison 83 75 Feb. 3, 1962 Minneapolis (tv) 94 88 Feb. 26, 1962 Madison 90 92 Feb. 2, 1963 Madison 68 69 Feb. 18, 1963 Minneapolis 48 72 Feb. 1, 1964 Minneapolis 92 111 Mar. 2, 1964 Madison 96 105 Jan. 9, 1965 Minneapolis 57 81 Mar. 7, 1966 Minneapolis 72 Mar. 7, 1966 Minneapolis 72 Feb. 14, 1967 Madison 91 101 Jan. 30, 1968 Minneapolis 72 Feb. 14, 1967 Madison 91 101 Jan. 30, 1968 Minneapolis 72 Feb. 17, 1968 Madison 91 101 Jan. 30, 1968 Minneapolis 72 Feb. 17, 1968 Madison 91 Jan. 30, 1968 Minneapolis 72 Feb. 17, 1968 Madison 94 Feb. 11, 1969 Madison 96 Feb. 11, 1969 Minneapolis 69 Feb. 11, 1969 M						1
Feb. 18, 1957 Minneapolis 53 85 19 Feb. 8, 1958 Madison (tv) 66 71 11 Feb. 24, 1958 Minneapolis 63 71 co Jan. 3, 1959 Minneapolis 66 79 Feb. 21, 1959 Madison (tv) 50 69 Fo Jan. 30, 1960 Minneapolis 72 86 Feb. 20, 1961 Madison 83 75 Feb. 3, 1962 Minneapolis (tv) 94 88 Fo Feb. 26, 1962 Madison 90 92 Fe Feb. 27, 1963 Madison 68 69 Fe Feb. 18, 1963 Minneapolis 92 111 Mar. 72 Fe Jan. 9, 1965 Minneapolis 92 111 Mar. Minneapolis 92 111 Mar. 7, 1966 Minneapolis 57 81 M M Feb. 14, 1967 Madison 91 101 Ja Ja Ja						1,
Feb. 24, 1958 Madison (tv) 66 71 Jan. 3, 1959 Minneapolis 63 71 Jan. 3, 1959 Minneapolis 66 79 Feb. 21, 1959 Madison (tv) 50 69 Jan. 30, 1960 Minneapolis 72 86 Feb. 20, 1961 Madison 83 75 Feb. 3, 1962 Minneapolis (tv) 94 88 Feb. 26, 1962 Madison 90 92 Feb. 2, 1963 Madison 68 69 Feb. 18, 1963 Minneapolis 48 72 Feb. 1, 1964 Minneapolis 92 111 Mar. 2, 1964 Madison 96 105 Jan. 9, 1965 Minneapolis 57 81 Feb. 16, 1965 Madison 91 101 Jan. 9, 1966 Minneapolis 87 74 Feb. 14, 1967 Madison 91 101 Jan. 7, 1966 Minneapolis 87 74 Feb. 14, 1967 Madison 95 75 Jan. 30, 1968 Minneapolis 72 62 Feb. 27, 1968 Madison 94 82 Jan. 14, 1969 Madison 94 82 Jan. 14, 1969 Madison 96 83 Feb. 11, 1969 Minneapolis 69 63 Jan. 13, 1970 Madison 90 84 Mar. 6, 1971 Minneapolis 98 104						10
Feb. 24, 1958 Minneapolis 63 71 Jan. 3, 1959 Minneapolis 66 79 Feb. 21, 1959 Madison (tv) 50 69 Feb. 20, 1961 Madison 83 75 Feb. 3, 1962 Minneapolis (tv) 94 88 Feb. 26, 1962 Minneapolis (tv) 94 88 Feb. 26, 1962 Madison 90 92 Feb. 2, 1963 Madison 68 69 Feb. 18, 1963 Minneapolis 48 72 Feb. 1, 1964 Minneapolis 92 111 Mar. 2, 1964 Madison 96 105 Jan. 9, 1965 Minneapolis 57 81 Mar. 7, 1966 Minneapolis 87 74 Feb. 16, 1965 Madison 91 101 Mar. 7, 1966 Minneapolis 87 74 Feb. 14, 1967 Madison 85 75 Jan. 30, 1968 Minneapolis 72 62 Feb. 27, 1968 Madison 94 82 Jan. 14, 1969 Madison 94 82 Jan. 14, 1969 Madison 94 82 Jan. 14, 1969 Madison 90 84 Mar. 6, 1971 Minneapolis 69 63 Feb. 11, 1969 Minneapolis 69 63 Feb. 11, 1969 Minneapolis 69 63 Jan. 13, 1970 Madison 90 84 Mar. 6, 1971 Minneapolis 98 104						
Jan. 3, 1959 Minneapolis 66 79 Feb. 21, 1959 Madison (tv) 50 69 Jan. 30, 1960 Minneapolis 72 86 Feb. 20, 1961 Madison 83 75 Feb. 3, 1962 Minneapolis (tv) 94 88 Feb. 26, 1962 Madison 90 92 Feb. 2, 1963 Madison 68 69 Feb. 18, 1963 Minneapolis 48 72 Feb. 1, 1964 Minneapolis 92 111 Mar. 2, 1964 Madison 96 105 Jan. 9, 1965 Minneapolis 57 81 Mar. 7, 1966 Minneapolis 87 74 Feb. 16, 1965 Madison 91 101 Mar. 7, 1966 Minneapolis 87 74 Feb. 14, 1967 Madison 85 75 Jan. 30, 1968 Minneapolis 72 62 Feb. 27, 1968 Madison 94 82 Jan. 14, 1969 Madison 96 83 Jan. 13, 1970 Madison 90 84 Mar. 6, 1971 Minneapolis 98 104						
Feb. 21, 1959 Madison (tv) 50 69 Fo Jan. 30, 1960 Minneapolis 72 86 Feb. 20, 1961 Madison 83 75 Feb. 3, 1962 Minneapolis (tv) 94 88 Fo Feb. 26, 1962 Madison 90 92 Feb. 18, 1963 Minneapolis 48 72 Feb. 18, 1963 Minneapolis 92 111 Mar. 2, 1964 Minneapolis 92 111 Mar. 9, 1965 Minneapolis 57 81 M Feb. 16, 1965 Madison 91 101 Ja Mar. 7, 1966 Minneapolis 87 74 Fo Feb. 14, 1967 Madison 85 75 Ja Jan. 30, 1968 Minneapolis 72 62 Fo Feb. 27, 1968 Madison 94 82 Ja Jan. 14, 1969 Madison 68 61 Ja Feb. 21, 1969 Minneapolis 69 <t< td=""><td></td><td></td><td></td><td></td><td></td><td>COI</td></t<>						COI
Jan. 30, 1960 Minneapolis 72 86 Feb. 20, 1961 Madison 83 75 Feb. 3, 1962 Minneapolis (tv) 94 88 Fo Feb. 26, 1962 Madison 90 92 Feb. 2, 1963 Madison 68 69 Feb. 18, 1963 Minneapolis 48 72 Feb. 1, 1964 Minneapolis 92 111 Mar. 2, 1964 Madison 96 105 Da Jan. 9, 1965 Minneapolis 57 81 M Feb. 16, 1965 Madison 91 101 Ja Mar. 7, 1966 Minneapolis 87 74 Fo Feb. 14, 1967 Madison 85 75 Ja Jan. 30, 1968 Minneapolis 72 62 Fo Feb. 27, 1968 Madison 94 82 Ja Jan. 14, 1969 Madison 94 82 Ja Jan. 13, 1970 Madison 90 84						
Feb. 20, 1961 Madison 83 75 Feb. 3, 1962 Minneapolis (tv) 94 88 Fo Feb. 26, 1962 Madison 90 92 Feb. 2, 1963 Madison 68 69 Feb. 18, 1963 Minneapolis 48 72 Feb. 1, 1964 Minneapolis 92 111 Mar. 2, 1964 Madison 96 105 Da Jan. 9, 1965 Minneapolis 57 81 M Feb. 16, 1965 Madison 91 101 Ja Mar. 7, 1966 Minneapolis 87 74 Fo Feb. 14, 1967 Madison 85 75 Ja Jan. 30, 1968 Minneapolis 72 62 Fo Feb. 27, 1968 Madison 94 82 Ja Jan. 14, 1969 Madison 94 82 Ja Jan. 13, 1970 Madison 90 84 MM Mar. 6, 1971 Minneapolis 69						For
Feb. 3, 1962 Minneapolis (tv) 94 88 Fo Feb. 26, 1962 Madison 90 92 Feb. 2, 1963 Madison 68 69 Feb. 18, 1963 Minneapolis 48 72 Feb. 1, 1964 Minneapolis 92 111 Mar. 2, 1964 Madison 96 105 Da Jan. 9, 1965 Minneapolis 57 81 M Feb. 16, 1965 Madison 91 101 Ja Mar. 7, 1966 Minneapolis 87 74 Fe Feb. 14, 1967 Madison 85 75 Ja Jan. 30, 1968 Minneapolis 72 62 Fe Feb. 27, 1968 Madison 94 82 Ja Jan. 14, 1969 Madison 94 82 Ja Jan. 14, 1969 Minneapolis 69 63 <td></td> <td></td> <td></td> <td></td> <td></td> <td></td>						
Feb. 26, 1962 Madison 90 92 Feb. 2, 1963 Madison 68 69 Feb. 18, 1963 Minneapolis 48 72 Feb. 1, 1964 Minneapolis 92 111 Mar. 2, 1964 Madison 96 105 Da Jan. 9, 1965 Minneapolis 57 81 M Feb. 16, 1965 Madison 91 101 Ja Mar. 7, 1966 Minneapolis 87 74 Fe Feb. 14, 1967 Madison 85 75 Ja Jan. 30, 1968 Minneapolis 72 62 Fe Feb. 27, 1968 Madison 94 82 Ja Jan. 14, 1969 Madison 68 61 Ja Feb. 11, 1969 Minneapolis 69 63 Fe Jan. 13, 1970 Madison 90 84 M Mar. 6, 1971 Minneapolis 90 84 M						
Feb. 2, 1963 Madison 68 69 Feb. 18, 1963 Minneapolis 48 72 Feb. 1, 1964 Minneapolis 92 111 Mar. 2, 1964 Madison 96 105 Da Jan. 9, 1965 Minneapolis 57 81 M Feb. 16, 1965 Madison 91 101 Ja Mar. 7, 1966 Minneapolis 87 74 Fe Feb. 14, 1967 Madison 85 75 Ja Jan. 30, 1968 Minneapolis 72 62 Fe Feb. 27, 1968 Madison 94 82 Ja Jan. 14, 1969 Madison 68 61 Ja Feb. 11, 1969 Minneapolis 69 63 Fe Jan. 13, 1970 Madison 90 84 M Mar. 6, 1971 Minneapolis 98 104 Ja						For
Feb. 18, 1963 Minneapolis 48 72 Feb. 1, 1964 Minneapolis 92 111 Mar. 2, 1964 Madison 96 105 Da Jan. 9, 1965 Minneapolis 57 81 M Feb. 16, 1965 Madison 91 101 Ja Mar. 7, 1966 Minneapolis 87 74 Fe Feb. 14, 1967 Madison 85 75 Ja Jan. 30, 1968 Minneapolis 72 62 Fe Feb. 27, 1968 Madison 94 82 Ja Jan. 14, 1969 Madison 68 61 Ja Feb. 11, 1969 Minneapolis 69 63 Fe Jan. 13, 1970 Madison 90 84 M Mar. 6, 1971 Minneapolis 98 104 Ja						
Feb. 1, 1964 Minneapolis 92 111 Mar. 2, 1964 Madison 96 105 Da Jan. 9, 1965 Minneapolis 57 81 M Feb. 16, 1965 Madison 91 101 Ja Mar. 7, 1966 Minneapolis 87 74 Fe Feb. 14, 1967 Madison 85 75 Ja Jan. 30, 1968 Minneapolis 72 62 Fe Feb. 27, 1968 Madison 94 82 Ja Jan. 14, 1969 Madison 68 61 Ja Feb. 11, 1969 Minneapolis 69 63 Fr Jan. 13, 1970 Madison 90 84 M Mar. 6, 1971 Minneapolis 98 104 Ja		Feb. 2, 1963				
Mar. 2, 1964 Madison 96 105 Da Jan. 9, 1965 Minneapolis 57 81 M Feb. 16, 1965 Madison 91 101 Ja Mar. 7, 1966 Minneapolis 87 74 Fe Feb. 14, 1967 Madison 85 75 Ja Jan. 30, 1968 Minneapolis 72 62 Fe Feb. 27, 1968 Madison 94 82 Ja Jan. 14, 1969 Madison 68 61 Ja Feb. 11, 1969 Minneapolis 69 63 Fr Jan. 13, 1970 Madison 90 84 M Mar. 6, 1971 Minneapolis 98 104 Ja		Feb. 18, 1963				
Jan. 9, 1965 Minneapolis 57 81 M Feb. 16, 1965 Madison 91 101 Ja Mar. 7, 1966 Minneapolis 87 74 Fe Feb. 14, 1967 Madison 85 75 Ja Jan. 30, 1968 Minneapolis 72 62 Fe Feb. 27, 1968 Madison 94 82 Ja Jan. 14, 1969 Madison 68 61 Ja Feb. 11, 1969 Minneapolis 69 63 Fr Jan. 13, 1970 Madison 90 84 M Mar. 6, 1971 Minneapolis 98 104 Ja						
Feb. 16, 1965 Madison 91 101 Ja Mar. 7, 1966 Minneapolis 87 74 Fe Feb. 14, 1967 Madison 85 75 Ja Jan. 30, 1968 Minneapolis 72 62 Fe Feb. 27, 1968 Madison 94 82 Ja Jan. 14, 1969 Madison 68 61 Ja Feb. 11, 1969 Minneapolis 69 63 Fr Jan. 13, 1970 Madison 90 84 M Mar. 6, 1971 Minneapolis 98 104 Ja						Dat
Mar. 7, 1966 Minneapolis 87 74 Fe Feb. 14, 1967 Madison 85 75 Ja Jan. 30, 1968 Minneapolis 72 62 Fe Feb. 27, 1968 Madison 94 82 Ja Jan. 14, 1969 Madison 68 61 Ja Feb. 11, 1969 Minneapolis 69 63 Fe Jan. 13, 1970 Madison 90 84 M Mar. 6, 1971 Minneapolis 98 104 Ja						Ma
Feb. 14, 1967 Madison 85 75 Ja Jan. 30, 1968 Minneapolis 72 62 Fe Feb. 27, 1968 Madison 94 82 Ja Jan. 14, 1969 Madison 68 61 Ja Feb. 11, 1969 Minneapolis 69 63 Fe Jan. 13, 1970 Madison 90 84 M Mar. 6, 1971 Minneapolis 98 104 Ja						Jar
Jan. 30, 1968 Minneapolis 72 62 Fe Feb. 27, 1968 Madison 94 82 Ja Jan. 14, 1969 Madison 68 61 Ja Feb. 11, 1969 Minneapolis 69 63 Fe Jan. 13, 1970 Madison 90 84 M Mar. 6, 1971 Minneapolis 98 104 Ja						
Feb. 27, 1968 Madison 94 82 Ja Jan. 14, 1969 Madison 68 61 Ja Feb. 11, 1969 Minneapolis 69 63 Fi Jan. 13, 1970 Madison 90 84 M Mar. 6, 1971 Minneapolis 98 104 Ja						Jar
Jan. 14, 1969 Madison 68 61 Ja Feb. 11, 1969 Minneapolis 69 63 Fe Jan. 13, 1970 Madison 90 84 M Mar. 6, 1971 Minneapolis 98 104 Ja						Fel
Feb. 11, 1969 Minneapolis 69 63 Formula (Graph Property) Jan. 13, 1970 Madison 90 84 Mar. Mar. 6, 1971 Minneapolis 98 104 Jan.						Jar
Jan. 13, 1970 Madison 90 84 M Mar. 6, 1971 Minneapolis 98 104 Ja						Jar
Mar. 6, 1971 Minneapolis 98 104 Ja						Fe
						Ma
Jan. 18, 1972 Madison 59 65 Ja						Jai
		Jan. 18, 19/2	madison	59	65	Jai

Date			Place	Wis.	Opp.
Feb.	19,	1972	Minneapolis	73	76
Jan.	13,	1973	Minneapolis	54	78
Jan.	29,	1973	Madison	64	81
Feb.	2.	1974	Minneapolis*	63	64
Jan.	2.	1975	Madison	46	61
		1975	Minneapolis	58	65
Jan.	19.	1976	Madison	84	96
Feb.	16.	1976	Minneapolis	74	98
Jan.	22,	1977	Minneapolis	64	82
Mar.	3.	1977	Madison	61	64
Jan.	21,	1978	Minneapolis	51	61
Feb.	9.	1978	Madison	55	64
Jan.	20.	1979	Minneapolis	72	82
Feb.	8.	1979	Madison	72	74
			consin Won 59, Lost 71		

*Overtime

Highlights of Wisconsin-Minnesota Series 1900-1979

Longest Winning Streak: by Wisconsin—At Madison 10, March 5, 1934 to Jan. 5, 1946. At Minneapolis 5, March 9, 1912 to March 4, 1916. By Minnesota—At Madison 7, Jan. 18, 1972 to Feb. 8, 1979 (in progress). At Minneapolis 9, March 6, 1971 to Jan. 20, 1979 (in progress).

Longest Winning Streak Home and Away:By Wisconsin—10, Jan. 20, 1912 to March 4, 1916. By Minnesota—16, Mar. 6, 1971 to Feb. 8, 1979 (in progress).

Most Points by One Team, One Game: 111, Minnesota, Feb. 1, 1964.

Most Points by Both Teams, One Game: 203, Feb. 1, 1964 (Minnesota 111, Wisconsin 92).

Largest Victory Margin: 32, Minnesota, Feb. 18, 1957 (85-53); 27, Minnesota, Jan. 18, 1919 (38-11); 27, Minnesota, Feb. 14, 1931 (42-15); 26, Wisconsin, March 3, 1923 (36-10).

INDIVIDUAL SCORING

For Wisconsin—31 by Dick Miller, Feb. 21, 1955 (at Madison) and by Albert Henry, Jan. 13, 1970 (at Madison).

For Minnesota—42, by Ollie Shannon Mar. 6, 1971 (at Minneapolis)

IOWA

Date			Place	Wis.	Opp.
Mar.	1,	1909	Madison	30	9
Jan.	5,	1912	Iowa City	38	12
Feb.	12,	1912	Madison	30	5
Jan.	10,	1916	Iowa City*	36	31
Feb.	28,	1916	Madison	39	17
Jan.	8,	1918	Iowa City	36	22
Jan.	21,	1918	Madison	34	19
Feb.	10,	1919	Madison	29	18
Mar.	10,	1919	Iowa City	27	29
Jan.	5,	1920	Iowa City	35	18
Jan.	19,	1920	Madison	20	21

Date	Place	Wis.	Орр.	Date Place Wis. Opp.
Jan. 7, 1922	Iowa City	18	15	Jan. 4, 1965 Iowa City 62 92
Feb. 13, 1922	Madison	18	24	Jan. 8, 1966 Madison 69 68
Mar. 8, 1924	Iowa City	19	22	Feb. 26, 1966 Iowa City 70 80
Mar. 11, 1924	Madison	36	26	Feb. 18, 1967 Iowa City*** 96 95
Feb. 16, 1925	Madison	16	15	Mar. 7, 1967 Madison* 87 90
Mar. 3, 1925	Iowa City	25	23	Feb. 17, 1968 Iowa City 61 69
Feb. 22, 1927	Madison	24	21	Mar. 8, 1969 Madison 84 74
Mar. 11, 1927	Iowa City	17	26	Jan. 10, 1970 Madison 74 92
Feb. 20, 1928	Iowa City	31	21	Feb. 10, 1970 Iowa City 100 119
Mar. 3, 1928	Madison	20	17	Feb. 6, 1971 Madison 91 93
Feb. 16, 1930	Iowa City	17	19	Feb. 27, 1971 Iowa City 89 83
Jan. 17, 1931	Madison	24	13	Jan. 8, 1972 Madison 81 80
	Madison	21	19	Feb. 17, 1973 Iowa City 76 100
		25	31	Feb. 9, 1974 Madison (tv) 113 87
Feb. 13, 1933	lowa City		32	Mar. 4, 1974 Iowa City 74 58
Jan. 8, 1934	lowa City	26 35	32	Feb. 1, 1975 Madison* 86 85
Mar. 3, 1934	Madison	27	21	Mar. 1, 1975 Iowa City 68 75
Jan. 13, 1936	Madison	25	32	
Feb. 17, 1936	lowa City	29	23	
Jan. 18, 1937	Madison		43	
Feb. 20, 1937	lowa City	35		
Jan. 7, 1939	Madison	28	24	Mar. 5, 1977 Madison** 93 94
Feb. 10, 1940	lowa City	35	37	Jan. 28, 1978 Iowa City 73 88
Jan. 11, 1941	Madison	49	35	Feb. 4, 1978 Madison 82 72
Jan. 10, 1942	lowa City	45	49	Feb. 1, 1979 Madison 64 70
Mar. 7, 1942	Madison	62	45	Feb. 10, 1979 lowa City (tv) 65 79
Feb. 19, 1945	Iowa City	53	54	Wisconsin Won 46, Lost 48
Feb. 24, 1945	Madison	38	68	*Overtime
Jan. 7, 1946	Iowa City	50	57	**Double Overtime
Feb. 16, 1946	Madison	39	44	***Triple Overtime
Jan. 4, 1947	lowa City	63	62	Highlights of Wisconsin-
Feb. 3, 1947	Madison	60	53	lowa Series 1909-1979
Jan. 12, 1948	Madison	60	51	
Feb. 21, 1948	Iowa City	40	62	Longest Winning Streak: by Wisconsin—At Madi-
Feb. 19, 1949	Iowa City	60	61	son 12, March 11, 1924 to March 7, 1942. At Iowa
Feb. 28, 1949	Madison	80	47	City 3, Jan. 5, 1912 to Jan. 8, 1918. By Iowa—At
Feb. 13, 1950	Iowa City*	66	62	Madison 6, Jan. 3, 1955 to Jan. 9, 1961. At Iowa City
Feb. 18, 1950	Madison	53	44	9, Feb. 16, 1930 to Jan. 7, 1946.
Feb. 17, 1951	Madison	60	73	Longest Winning Streak at Home and Away: by
Mar. 3, 1951	Iowa City	78	75	Wisconsin 8, March 1, 1909 to Feb. 10, 1919. By
Dec. 15, 1952	Madison	75	70	lowa 6, Dec. 29, 1952 to Jan. 19, 1957.
Dec. 29, 1952	Iowa City	66	83	Most Points by One Team, One Game-119, by
Jan. 9, 1954	Iowa City	54	71	lowa. Feb. 10, 1970.
Jan. 3, 1955	Madison	69	86	Most Points by Both Teams, One Game—219, Feb.
Feb. 6, 1956	Madison	74	78	10, 1970 (lowa 119, Wisconsin 100).
Feb. 18, 1956	Iowa City	66	80	Largest Victory Margin-30, Iowa, Feb. 24, 1945
Jan. 19, 1957	Madison	47	70	(68-38), and Jan. 4, 1965 (92-62); 26, Wisconsin,
Mar. 9, 1957	Iowa City (tv)	60	59	Jan. 5, 1912 (38-12), and Feb. 9, 1974 (113-87).
Feb. 17, 1958	Iowa City	61	74	INDIVIDUAL SCORING
Feb. 14, 1959	Madison	84	94	For Wisconsin-35, by Clarence Sherrod, Feb. 10,
Jan. 4, 1960	Madison	64	71	1970 (at Iowa City).
Feb. 15, 1960	Iowa City	63	58	For lowa-39, by Don Nelson, Jan. 6, 1962 (at
Jan. 9, 1961	Madison	68	76	Madison).
Feb. 13, 1961	Iowa City	61	63	
				MICHICANICTATE
Jan. 6, 1962	Madison (tv)	91	79	MICHIGAN STATE
Mar. 10, 1962	Iowa City	64	81	Date Disc.
Jan. 14, 1963	Iowa City	56 75	65 69	Date Place Wis. Opp. Dec. 10, 1921 Madison 27 13
Mar 4 1963	Madison	10	ny	Dec. 10, 1921 Madison 27 13

16

27 13

26

Dec. 10, 1921

Dec. 30, 1932

Madison

Madison

75 69

79 61

Mar. 4, 1963

Jan. 13, 1964

Madison

Madison

VEF-11141	LILCOM) W	
Date	Place	Wis.	Орр.
Feb. 5, 1934	Madison	22	23
Dec. 31, 1934	Madison*	23	21
Dec. 6, 1935	Madison	26	21
Feb. 6, 1937	Madison	22	17
Feb. 5, 1938	Madison	30	27
Feb. 4, 1939	Madison	39	37
Feb. 3, 1940	East Lansing	41	48
Feb. 23, 1946	Madison	58	59
Mar. 1, 1946		52	56
Jan. 20, 1947	East Lansing	58	48
Feb. 9, 1948	Madison	51	39
Feb. 6, 1950	East Lansing	66	47
Jan. 8, 1951	East Lansing	53	52
Feb. 24, 1951	Madison	35	29
Jan. 21, 1952		39	50
Feb. 16, 1952	Madison	55	57
Feb. 23, 1953	East Lansing	45	53
Mar. 9, 1953	Madison	58	51
Jan. 18, 1954	East Lansing	57	53
Mar. 1, 1954		79	56
Jan. 8, 1955	E. Lans. (tv)	77	94
Feb. 5, 1955	Madison	70	73
Feb. 27, 1956	East Lansing	82	89
Feb. 25, 1957	Madison	62	78
Jan. 20, 1958	Madison	66	52
Feb. 22, 1958	East Lansing	59	93
Feb. 2, 1959		57	88
Mar. 2, 1959	East Lansing	73	93
Jan. 2, 1960	Madison (tv)	79	
Jan. 7, 1961	East Lansing	74	71
Jan. 8, 1962	East Lansing	83	78
Feb. 10, 1962 Jan. 12, 1963	Madison Madison	77 68	72
Mar 2 1063	E. Lans. (tv)*	92	75 89
Mar. 2, 1963 Jan. 6, 1964	East Lansing	90	106
Feb. 27, 1965	Madison	99	89
Feb. 5, 1966	E. Lans. (tv)	65	79
Feb. 19, 1966	Madison	78	77
Jan. 28, 1967	E. Lans. (tv)	61	68
Feb. 25, 1967	Madison	68	64
Jan. 16, 1968	Madison	70	68
Feb. 24, 1968		77	87
Jan. 7, 1969	East Lansing	67	77
Feb. 22, 1969	Madison	76	64
Feb. 7, 1970	Madison	89	79
Feb. 20, 1971	East Lansing	78	97
Jan. 11, 1972	East Lansing	76	83
Feb. 29, 1972	Madison	101	74
Jan. 20, 1973	Madison	93	80
Mar. 10, 1973	East Lansing*	78	79
Mar. 2, 1974	Madison	87	80
Jan. 25, 1975	East Lansing	87	105
Feb. 22, 1975	Madison	103	96
Jan. 3, 1976	Madison	70	63
Mar. 6, 1976	East Lansing	86	82
Jan. 6, 1977	East Lansing	61	84
Jan. 29, 1977	Madison***	87	83
Jan. 7, 1978	East Lansing	61	77

Date			Place	Wis.	Орр.
Mar.	2,	1978	Madison	75	89
Jan.	4,	1979	East Lansing	55	84
Mar.	3,	1979	Madison	83	81
		Wisc	consin Won 34 Lost 29		

*Overtime ***Triple Overtime

Highlights of Wisconsin-Michigan State Series 1921-1979

Longest Winning Streak: by Wisconsin—At Madison 12, Feb. 27, 1965 to Jan. 29, 1977. At East Lansing 3, Jan. 20, 1947 to Jan. 8, 1951. By Michigan State—At Madison 2, (1) Feb. 5, 1955 to Feb. 25, 1957; (2) Feb. 2, 1959 to Jan. 2, 1960. At East Lansing, 9, Jan. 6, 1964 to Jan. 25, 1975.

Longest Winning Streak at Home and Away: by Wisconsin—5, Dec. 31, 1934 to Feb. 4, 1939; and Jan. 20, 1947 to Feb. 24, 1951. By Michigan State—4, Jan. 8, 1955 to Feb. 25, 1957; and Feb. 22, 1958 to Jan. 2, 1960.

Most Points by One Team, One Game: 106, Michigan State, Jan. 6, 1964.

Most Points by Both Teams, One Game: 199, Feb. 22, 1975 (Wisconsin 103, Michigan State 96).

Largest Victory Margin: 34, by Michigan State, Feb. 22, 1958 (93-59); 31, Michigan State, Feb. 2, 1959 (88-57); 29, Michigan State, Jan. 4, 1979 (84-55).

INDIVIDUAL SCORING

For Wisconsin — 38, by Joe Franklin, Jan. 16, 1968 (at Madison).

For Michigan State—35, by Julius McCoy, Feb. 27, 1956 (at East Lansing).

ILLINOIS

D.L.				- A - A - A - A - A - A - A - A - A - A	
Date	•		Place	Wis.	Opp.
		1906	Urbana	36	32
Mar.	10,	1906	Madison [†]	1	0
Jan.	16,	1907	Champaign	22	16
Feb.	1,	1907	Madison	47	13
Jan.	18,	1908	Champaign	28	20
Mar.	9,	1908	Madison	27	14
Jan.	16,	1909	Champaign	19	28
Jan.	22,	1909	Madison	20	10
Jan.	15,	1910	Madison	28	16
Jan.	21,	1910	Urbana	14	34
Jan.	21,	1911	Madison	20	17
Mar.	11,	1911	Champaign	18	21
Jan.	13,	1912	Madison	27	10
Mar.	15,	1912	Urbana	23	15
Jan.	11,	1913	Urbana	16	15
Feb.	21,	1913	Madison	18	13
Jan.	10,	1914	Urbana	26	25
Feb.	20,	1914	Madison	29	16
Feb.	8,	1915	Urbana	19	39

Date			Place	Wis.	Opp.	Date	Place	Wis.	Орр.
Feb.	13,	1915	Madison	17	19	Jan. 10, 1953	Champaign	61	71
Jan.	22,	1916	Urbana	20	27		Madison	61	65
Feb.	19.	1916	Madison	34	14		Madison*	64	70
	0.000	1917	Madison	25	14		Champaign	64	66
	77.05.5	1917	Urbana	17	20		Champaign	79	64
		1918	Champaign	22	21		Madison	71	99
		1918	Madison	23	15		Champaign	77	96
		1919	Madison	15	25		Madison (tv)	63	79
		1919	Urbana	14	16		Madison	59	64
		1920	Urbana	20	43			71	
		1920	Madison	33	29		Champaign		70
		1921	Madison	23			Madison	51	77
					18		Champaign	54	93
		1921	Champaign	9	17		Madison	75	63
	500000050	1922	Madison	25	23		Champaign	73	77
		1922	Champaign	35	37		Champaign	85	81
		1924	Madison	13	12		Madison	103	101
	VANCOUR 1	1924	Champaign	20	31		Madison	84	77
		1925	Urbana	25	35		Champaign (tv)	77	89
	1000	1925	Madison	24	9		Champaign	73	97
Feb.		1927	Champaign	28	32	Dec. 15, 1964	Madison	56	70
Mar.		1927	Madison	39	13	Dec. 14, 1965	Madison	70	90
Jan.	16,	1928	Madison	33	34	Jan. 11, 1966	Champaign	64	80
Mar.	9,	1928	Champaign	32	22	Dec. 19, 1966	Champaign	74	87
Jan.	18,	1930	Madison	14	9	Mar. 11, 1967	Madison	102	92
Feb.	24,	1930	Madison	23	17	Feb. 6, 1968	Madison	60	68
Jan.	5,	1931	Champaign	12	9		Champaign	73	86
Jan.	24.	1931	Madison	30	20		Madison	69	74
		1933	Champaign	25	38		Champaign	66	65
		1933	Madison	15	29		Champaign	82	84
Jan.		1934	Champaign	17	20		Madison	88	84
		1934	Madison	28	22		Champaign	86	91
		1936	Madison	27	29		Madison	97	84
		1936	Champaign	20	36		Champaign	74	76
Jan.		1937	Madison	28	31		Madison	99	88
		1937	Champaign	31	48				
		1939	Madison				Madison	101	75
				34	37		Champaign	56	72
		1940	Champaign	35	37		Madison	76	70
		1941	Madison	46	30		Champaign	61	71
Jan.		1942	Madison	40	55		Madison	59	70
		1942	Champaign	43	45		Champaign	71	81
		1943	Madison	40	52		Madison	62	50
		1943	Champaign	26	50	Feb. 2, 1978	Champaign	71	74
Jan.	3,	1944	Madison*	43	45	Feb. 11, 1978	Madison	80	73
Jan.		1944	Champaign	43	38	Jan. 18, 1979	Madison	74	81
Jan.	1,	1946	Madison	31	38	Feb. 15, 1979	Champaign	64	81
Feb.	18,	1946	Champaign	53	72		nsin Won 52, Lost	t 70	
Jan.	1,	1947	Madison	53	47	†Forfeit			
Jan.	25.	1947	Champaign	37	63	*Overtime			
Jan.		1948	Madison	52	47	Overtime			
		1948	Champaign	36	57	Highli	ghts of Wiscor	isin-	
Jan.		1949	Champaign	50	62		Series 1906-		
Feb.		1949	Madison	54	61				Mod:
Jan.		1950	Madison	59	50		g Streak: by Wisc		
		1950	Champaign	58		son 9, March 10,			
			Madison*		76	paign 3, (1) Marc			
Jan.		1951		69	71	March 15, 1912 to			
		1951	Champaign	48	63	to Jan. 5, 1931. E			
Jan. Mar.		1952 1952	Champaign	49	53	1953 to Jan. 5, 195	99. At Champaign	9, Feb. 18,	, 1946
		luh/	Madison	58	48	to Feb. 22, 1954.			

Longest Winning Streak at Home and Away: 1	Dy
Wisconsin-6, (1) March 3, 1906 to March 9, 190	8;
(2) Jan. 13, 1912 to Feb. 20, 1914. By Illinois-	6,
(1) Jan. 11, 1936 to Feb. 19, 1940; (2) Feb. 2	3,
1963 to Dec. 19, 1966.	

Most Points by One Team in One Game-103, by Wisconsin (Feb. 19, 1962).

Most Points by Both Teams, One Game—204, Feb. 19, 1962 (Wisconsin 103, Illinois 101).

Largest Victory Margin: 39, Illinois, Feb. 16, 1959 (93-54). 34, Wisconsin, Feb. 1, 1907 (47-13).

INDIVIDUAL SCORING

For Wisconsin—30, by Mark Zubor, Dec. 15, 1964 (at Madison); Joe Franklin, Mar. 11, 1967 (at Madison).

For Illinois—36, by Greg Jackson, Feb. 1, 1969 (at Champaign).

PURDUE

Date		Place	Wis.	Орр.
Jan. 20,	1906	Lafayette	34	14
Feb. 3,	1906	Madison	31	15
Jan. 25,	1907	Lafayette	33	27
Mar. 15,	1907	Madison	37	10
Jan. 17,	1908	Lafayette	28	24
Jan. 23,	1908	Madison	34	13
Jan. 15,	1909	Lafayette	20	23
Feb. 27,	1909	Madison	29	6
Jan. 22,	1910	Lafayette	17	29
Mar. 12,	1910	Madison	38	14
Jan. 13,	1911	Lafayette	16	34
Feb. 24,	1911	Madison	45	17
Jan. 13,	1913	Lafayette	25	15
Mar. 1,	1913	Madison	22	19
Feb. 13,	1914	Madison*	25	20
Mar. 10,	1914	Lafayette	27	13
Jan. 11,	1915	Lafayette*	28	24
Feb. 19,	1915	Madison	26	21
Jan. 8,	1916	Lafayette	33	17
Feb. 25,	1916	Madison	35	22
Jan. 26,	1918	Madison	21	16
Mar. 13,	1918	Lafayette	24	18
Feb. 6,	1923	Lafayette	13	17
Feb. 24,	1923	Madison	20	19
Feb. 23,	1925	Madison	22	30
Mar. 12,	1925	Lafayette	26	32
Feb. 20,	1926	Madison	21	29
Feb. 26,	1926	Lafayette	31	32
Feb. 23,	1928	Madison	28	22
Feb. 25,	1928	Lafayette	15	31
Jan. 21,	1929	Lafayette	31	26
Feb. 25,	1929	Madison	27	24
Feb. 21,	1931	Lafayette	27	46
Mar. 2,	1931	Madison	18	24
Jan. 11,		Lafayette	22	38
Feb. 27,	1932	Madison	21	28
Jan. 15,	1934	Madison	26	27

Date	Place		Wis.	Орр.
Feb. 26, 19	34 Lafayet	tte	25	37
	35 Madiso		18	19
	35 Lafayet		24	43
	37 Lafayet		30	43
	37 Madiso		46	43
	38 Lafayet		34	40
	38 Madiso		39	46
	39 Lafayet		31	39
	39 Madiso		32	30
Jan. 13, 19			36	49
	940 Madiso		45	48
	941 Madiso		48	42
	941 Lafayet		43	42
	142 Lafayet		34	40
	143 Lafayet		53	45
	944 Madiso		50	52
	45 Lafayet		34	45
	145 Madiso		64	48
	946 Madiso		49	53
	946 Lafayet		46	59
	147 Lafayet		72	60
	948 Madiso		49	44
2000	149 Lafayet		48	53
	950 Madiso		56	45
	150 Mauiso 151 Lafayet		46	62
	951 Madiso		61	64
	952 Madiso		64	79
	352 Lafayet		67	78
	152 Lafayer		69	65
	953 Madiso		50	46
	954 Madiso		66	57
	954 Lafayet		66	71
	355 Lafayet		63	75
	955 Madiso		75	73
	956 Madiso		66	78
	357 Lafayet		66	85
	358 Lafayet		47	62
	958 Madiso		76	81
	959 Lafayet		61	84
	959 Madiso		91	86
	60 Lafayet		69	99
	60 Madiso		89	80
	61 Lafayet		58	69
	61 Madiso		81	88
	62 Madiso		89	86
	63 Lafavet	tte	74	66
	64 Madiso		81	80
Feb. 29, 19	64 Lafayet		83	97
Jan. 11, 19		n state	76	66
Feb. 13, 19	65 Lafayet	tte	74	83
Mar. 5, 19		named 800)		68
	67 Lafayet	tte	79	76
Jan. 9, 19		tte		99
Mar. 2, 19	968 Madiso	n 1	04	84
		n (tv)	80	86
Feb. 15, 19			69	87
	70 Lafayet	tte	74	90
Mar. 9, 19	971 Madiso	n and see	77	81

WEE-IIIAIE	- NECOND	3 44	пп	1979-00	ן כ	AD	GER OPP	DIVE	412
Date	Place	Wis.	Opp.	Date			Place	Wis.	Орр.
Feb. 15, 1972	Lafayette	84	65	Mar.	3,	1924	Madison	30	20
Feb. 22, 1972	Madison	66	60	Jan.	13,	1925	Madison	20	27
Jan. 22, 1973	Lafayette	59	66	Mar.	14,	1925	Columbus	23	37
Feb. 26, 1973	Madison	71	63			1927	Madison	25	16
Feb. 16, 1974	Lafayette	80	107	Feb.	19,	1927	Columbus	16	20
Jan. 11, 1975	Lafayette	49	88	Jan.	7,	1928	Columbus	30	13
Feb. 8, 1975	Madison (tv)	64	69	Feb.	18,	1928	Madison	21	18
Jan. 10, 1976	Lafayette	72	87	Jan.	11,	1930	Columbus	32	25
Feb. 7, 1976	Madison	74	85	Mar.	3,	1930	Madison	32	23
Jan. 24, 1977	Lafayette	71	81	Jan.	10,	1931	Columbus	19	29
Feb. 10, 1977	Madison	76	74	Feb.	23,	1931	Madison	28	24
Jan. 12, 1978	Madison	70	79	Feb.		1933	Madison	30	31
Feb. 25, 1978	Lafayette	78	87	Mar.	4,	1933	Columbus	20	37
Jan. 27, 1979	Lafayette (tv)	60	73	Feb.	12,	1934	Madison	42	23
Feb. 3, 1979	Madison	48	54	Feb.	24,	1934	Columbus	44	38
Wisc	onsin Won 48, Lost 6	2		Jan.	4,	1936	Columbus	23	44
*Overtime.				Feb.	10,	1936	Madison	34	25
				Jan.	11,	1937	Columbus	22	28
High	ights of Wisconsi	n-		Feb.	8,	1937	Madison*	35	33
Purdu	e Series 1906-19	79		Feb.	25,	1939	Madison	38	46
Longest Winni	ng Streak: by Wiscon	sin-At	Madi-			1940	Columbus	35	41
	906 to Feb. 24, 1923			Jan.	25,	1941	Madison	46	31
5, Jan. 13, 1913	to March 13, 1918. I	By Purdu	ie-At			1942	Madison	49	39
Madison 4, March	1 2, 1931 to Jan. 5, 19	935. At I	Lafay-			1942	Columbus	44	39
ette, 11, Feb. 14	, 1949 to Feb. 4, 196	1.		Feb.		1945	Columbus	36	40
	ng Streak at Home		y: by	Feb.		1945	Madison	45	63
Wisconsin 11, Fe	b. 24, 1911 to March	13, 191	8. By			1947	Madison	56	57
Purdue 9, Feb. 2	1, 1931 to Jan. 4, 193	37				1948	Columbus	47	53
Most points by	y One Team in One G	ame-10)7, by			1949	Madison	54	57
Purdue, Feb. 16,	1974 (Purdue 107, V	Visconsii	1 80);			1950	Columbus	47	61
For Wisconsin-1	04 (Mar. 2, 1968).					1951	Columbus	74	67
Most Points by	Both Teams, One Ga	me: 188	, Mar.	Feb.		1951	Madison	56	51
2, 1968 (Wiscons	sin 104, Purdue 84).					1952	Madison	58	51
Largest Victory	Margin: 39, Purdue,	Jan. 11.	1975			1952	Columbus	56	69
(88-49); 28. Wisc	consin, Feb. 24, 1911	(45-17)				1953	Madison	64	51
	DIVIDUAL SCORING	(/				1953	Columbus	69	63
	1, by Joe Franklin, N	loroh 2	1000			1954	Columbus	79	73
(at Madison).	1, by Jue Franklin, W	iaicii Z,	1900			1955	Madison	86	63
	by Terry Dischinger,	lan 27	1062			1956	Columbus**	98	100
(at Madison).	by ferry dischinger,	Jall. 21,	1902			1956	Madison	71	79
(at madison).						1957	Madison	64	67
						1957	Columbus	50	63
						1958	Madison (tv)	67	64
OF	IIO STAT	E		Feb.	100	1959	Columbus	72	78
				Feb.		1960	Madison	69	106
Date	Place Columbus	Wis.	Opp.			1960	Columbus	68	93
Jan. 12, 1905 Jan. 21, 1913	Madison		25			1961	Madison	68	100
Feb. 15, 1913	Columbus	22 27	11 22			1961 1962	Columbus	74	97
Feb. 15, 1915	Columbus	26	17	Mar. Feb.		1963	Madison Columbus (tv)	86	67
Mar. 6, 1915	Madison	23	12	Jan.		1964		70	94
Jan. 6, 1917	Columbus	30	22			1964	Madison	85	101
Feb. 17, 1917	Madison	40	15			1965	Columbus (tv) Columbus	74 86	92 98
Feb. 24, 1920	Madison	31	27	Feb.		1965	Madison (tv)	71	73
Mar. 8, 1920	Columbus	34	22		1.3377	1966	Columbus*	81	87
Feb. 21, 1921	Columbus	40	21	Feb.		1967	Madison*	84	90
Mar 8 1921	Madison	34	24			1968	Columbus	64	86

Feb. 3, 1968 Feb. 12, 1968

Mar. 8, 1921 Madison 34 24 Feb. 23, 1924 Columbus 13 27

Columbus 64 86 Madison 86 78

Date		Place	Wis.	Opp.
Jan. 11	, 1969	Columbus	69	84
Feb. 8	, 1969	Madison	77	73
Feb. 24	, 1970	Madison	86	98
Mar. 7	, 1970	Columbus	87	96
Jan. 16	, 1971	Columbus	69	83
Feb. 16	, 1971	Madison	71	79
Feb. 5	, 1972	Columbus	69	79
Feb. 3	, 1973	Madison	84	76
Jan. 26	, 1974	Madison	69	64
Feb. 23	, 1974	Columbus	68	56
Jan. 18	, 1975	Madison	67	89
Feb. 15	, 1975	Columbus	70	76
Jan. 5	, 1976	Madison*	82	81
Mar. 1	, 1976	Columbus	91	79
Jan. 13	, 1977	Madison	58	60
Feb. 26	, 1977	Columbus*	80	82
Jan. 5	, 1978	Columbus	61	77
Mar. 4	, 1978	Madison	78	83
Jan. 6	, 1979	Columbus	71	82
Mar. 1	, 1979	Madison	76	73
140 0	Wisc	consin Won 41, Lost 49		

^{*}Overtime

Highlights of Wisconsin-Ohio State Series 1913-1979

Longest Winning Streak: by Wisconsin—At Madison 6, Jan. 21, 1913 to March 3, 1924. At Columbus 5, Feb. 15, 1913 to Feb. 21, 1921. By Ohio State—At Madison 3, Feb. 9, 1945 to Jan. 17, 1949 and Jan. 4, 1964 to Feb. 4, 1967. At Columbus 14, Jan. 14, 1956 to Feb. 5, 1972.

Longest Winning Streak at Home and Away: by Wisconsin 10, Jan. 21, 1913 to March 8, 1921. By Ohio State 8, Feb. 9, 1963 to Feb. 3, 1968.

Most Points by One Team, One Game-106, Ohio State (Feb. 8, 1960).

Most Points by Both Teams, One Game —198, Jan. 14, 1956 (Ohio State 100, Wisconsin 98, double overtime).

Largest Victory Margin: 37, Ohio State, Feb. 8, 1960 (106-69); 32, Ohio State, Jan. 30, 1961 (100-68); 25, Wisconsin, Feb. 17, 1917 (40-15); 25, Ohio State, Feb. 27, 1960 (93-68).

INDIVIDUAL SCORING

For Wisconsin-32, by Dick Miller, Jan. 14, 1956 (at Columbus) and by Leon Howard, Feb. 5, 1972 (at Columbus).

For Ohio State - 34, by Robin Freeman, Jan. 14, 1956 (at Columbus).

MICHIGAN

Date			Place	Wis.	Opp.
Feb.	14,	1920	Madison	40	13
Mar.	6,	1920	Ann Arbor	20	23
Jan.	8,	1921	Madison	27	24

Date			Place	Wis.	Орр.
Jan.	24,	1921	Ann Arbor	25	17
			Madison*	18	16
Feb.	18,	1922	Ann Arbor	17	18
Feb.	14,	1923	Ann Arbor	18	15
Feb.	19,	1923	Madison	16	11
Jan.	19,	1925	Ann Arbor	12	14
Feb.	28,	1925	Madison	16	27
Feb.	22,	1926	Ann Arbor	13	22
Mar.	1,	1926	Madison*	24	23
Jan.	9,	1928	Madison	26	22
Mar.	5,	1928	Ann Arbor	19	42
Jan.	7,	1929	Madison	23	31
Mar.			Ann Arbor	22	37
Jan.		1931	Ann Arbor	17	23
Feb.	28.	1931	Madison	15	26
Jan.				18	24
Feb.	29.		Ann Arbor	13	33
			Madison	34	23
			Ann Arbor	32	26
Jan.			Madison	34	20
Feb.			Ann Arbor	33	19
Jan.	16,		Madison	31	43
			Ann Arbor	27	41
Jan.			Madison	39	30
Feb.			Ann Arbor	29	58
Jan.		1939	Ann Arbor	42	39
Jan.	8,		Madison	39	44
Jan.		1941	Ann Arbor	40	30
			Madison	58	36
Jan.			Ann Arbor	34	38
Jan.		1943	Ann Arbor	55	34
Jan.			Madison	50	41
Jan.		1944	Madison	42	31
	2,		Ann Arbor	39	50
Feb.	10,	1945	Madison	55	44
Feb.	2,		Madison	58	57
Feb.			Ann Arbor	56	66
Feb.	10,		Ann Arbor	52	51
Jan.	17,		Madison	39	43
Feb.	7,		Ann Arbor	38	40
Jan.	1/	1950	Madison	53	41
Jan.	6,	1951	Ann Arbor	61	52
Feb.	26.	1951	Madison	50	52
Feb.			Ann Arbor	55	56
Feb.		1952		69	53
Feb.		1953		75	63
Feb.				74	52
Feb.		1954	Madison	77	56
			A A I	00	00
		1956		69	90 58
Feb.		1956	Ann Arbor		78
Jan.		1957	Ann Arbor		71
Feb.	11,		Madison		
Jan.	6,				65
Mar.			Ann Arbor Madison		70
Jan.					72
		1959	Madison Ann Arbor		84
		1960			87
reb.	22,	1900	Ann Arbor*	00	82

^{**}Double overtime

Date	Place	Wis.	Opp.	Date Place Wis. Opp.
Feb. 27, 1961	Madison	76	68	Feb. 22, 1979 Ann Arbor 66 65
Feb. 5, 1962	Madison	74	81	Wisconsin Won 41, Lost 52
Feb. 17, 1962	Ann Arbor	65	84	*Overtime
Feb. 4, 1963	Ann Arbor	81	78	§Non-conference game
Mar. 9, 1963	Madison	80	82	Wolf conference game
Feb. 22, 1964	Madison	59	103	Highlights of Wissensin
Mar. 2, 1965	Ann Arbor	75	98	Highlights of Wisconsin-
Jan. 29, 1966	Madison (tv)	67	69	Michigan Series 1920-1979
Feb. 12, 1966	Ann Arbor	102	120	Longest Winning Streak: by Wisconsin-At Madi-
Dec. 29, 1966	Los Angeles§	88	98	son 5, Jan. 19, 1942 to Feb. 2, 1946, and Feb. 25,
Jan. 10, 1967	Madison	98	90	1952 to Feb. 11, 1957. At Ann Arbor 2, (1) Feb. 19,
Mar. 4, 1967	Detroit (tv)	80	79	1934 to Feb. 23, 1935; (2) Jan. 16, 1939 to Jan. 18,
Jan. 6, 1968	Madison (tv)	77	75	1941. By Michigan-At Madison 4, Feb. 6, 1962 to
Mar. 1, 1969	Ann Arbor (tv)	79	84	Jan. 29, 1966. At Ann Arbor 6, Jan. 19, 1925 to Feb.
Feb. 14, 1970	Madison	84	74	29, 1932.
Feb. 28, 1970	Ann Arbor	90	86	Longest Winning Streak at Home and Away: By
Jan. 9, 1971	Madison (tv)	89	90	Wisconsin-4, Jan. 13, 1934 to Feb. 23, 1935; 4,
Mar. 13, 1971	Ann Arbor (tv)	73	93	Feb. 25, 1952 to Feb. 20, 1954. By Michigan-7,
Mar. 7, 1972	Ann Arbor	70	93	March 5, 1928 to Feb. 29, 1932.
Mar. 3, 1973	Madison	94	79	Most Points by One Team, One Game—120, Mich-
Jan. 28, 1974	Ann Arbor	75	83	igan (Feb. 12, 1966).
Feb. 25, 1974	Madison	74	78	Most Points by Both Teams, One Game—222, Feb.
Jan. 27, 1975	Ann Arbor*	73	75	12, 1966 (Michigan 120, Wisconsin 102).
Feb. 24, 1975	Madison	70	68	Largest Victory Margin-44, Michigan, Feb. 22,
Jan. 8, 1976	Madison	81	106	1964 (103-59); 27-Wisconsin, Feb. 14, 1920 (40-
Feb. 2, 1976	Ann Arbor	86	107	13).
Jan. 8, 1977	Ann Arbor	63	66	INDIVIDUAL SCORING
Jan. 27, 1977	Madison	64	69	For Wisconsin-37, by Chuck Nagle, March 4, 1967
Jan. 19, 1978	Ann Arbor	64	83	(at Detroit).
Feb. 16, 1978	Madison	66	68	For Michigan-44, by Henry Wilmore, Jan. 9, 1971
Jan. 13, 1979	Madison	77	66	(at Madison).

DID YOU KNOW—Wisconsin basketball teams over the years have played in three triple overtime games, winning two of them and tying the third? The first overtime game took place at the Old Red Gym on Langdon Street, December 14, 1923, with the Badgers tying DePauw 25-25. No decision was reached as both coaches agreed that their teams were too tired to continue after the three overtime periods.

On February 18, 1967, Badger forward **Chuck Nagle** hit from the corner with seven seconds left in the third overtime to give Wisconsin a 96-95 win over lowa at lowa City.

On January 29, 1977, Wisconsin defeated Michigan State 87-83 in three overtimes with **Bob Falk** scoring four points, **Bill Pearson** and **Arnold Gaines** three each to break a 77-77 deadlock that existed after the second overtime period.

BIG TEN PAST CHAMPIONS (MODERN ERA. 1939-40 to Present)

1939-40-Purdue (16-4, BT 10-2)	1962-63-Ohio State (20-4, BT 11-3)
1940-41-Wisconsin (20-3, BT 11-1)	1963-64-Michigan (23-5, BT 11-3) and Ohio State (16-
1941-42-Illinois (18-5, BT 13-2)	8, BT 11-3)
1942-43—Illinois (17-1, BT 12-0)	1964-65-Michigan (24-4, BT 13-1)
1943-44-Ohio State (14-7, BT 10-2)	1965-66-Michigan (18-8, BT 11-3)
1944-45—Iowa (17-1, BT 11-1)	1966-67—Indiana (18-8, BT 10-4)
1945-46-Ohio State (16-5, BT 10-2)	1967-68-Ohio State (21-8, BT 10-4) and Iowa (16-9, BT
1946-47 – Wisconsin (16-6, BT 9-3)	10-4)
1947-48-Michigan (15-5, BT 10-2)	1968-69-Purdue (23-5, BT 13-1)
1948-49-Illinois (21-4, BT 10-2)	1969-70-lowa (20-6, BT 14-0)
1949-50-Ohio State (22-4, BT 11-1)	1970-71-Ohio State (20-6, BT 13-1)
1950-51 – Illinois (22-5, BT 13-1)	1971-72-Minnesota (18-7, BT 11-3)
1951-52-Illinois (22-4, BT 12-2)	1972-73—Indiana (22-6, BT 11-3)
1952-53—Indiana (23-3, BT 17-1)	1973-74-Michigan (22-5, BT 12-2) and Indiana (23-5,
1953-54-Indiana (20-4, BT 12-2)	BT 12-2)
1954-55-lowa (19-7, BT 11-3)	1974-75-Indiana (31-1, BT 18-0)
1955-56—lowa (20-6, BT 13-1)	1975-76—Indiana (32-0, BT 18-0)
1956-57—Indiana (14-8, BT 10-4)	1976-77-Michigan (24-3, BT 16-2)
1957-58—Indiana (13-11, BT 10-4)	1977-78-Michigan State (24-4, BT 15-3)
1958-59-Michigan State (19-4, BT 12-2)	1978-79-Michigan State (26-6, BT 13-5), Purdue (27-8,
1959-60-Ohio State (25-3, BT 13-1)	BT 13-5) and lowa (20-8, BT 13-5)
1960-61-Ohio State (27-1, BT 14-0)	
1961-62-Ohio State (26-2, BT 13-1)	

WISCONSIN BASKETBALL COACHES RECORDS

				Over	all		B	ig Ten	
Coach:	Years	G	Won	Lost	Pct	G	Won	Lost	Pct
James C. Elsom	6	38	24	14	632	-	Managha	1	-
Emmett D. Angell	4	58	43	15	741	25	19	6+	760
Haskell Noyes	3	41	26	15	634	33	18	15	545
Walter E. Meanwell	20	346*	246	99	712	238	158	80	660
Guy Lowman	3	53	34	19	559	36	19	17	528
Harold E. Foster	25	532	265	267	498	325	143	182	440
John E. Erickson	9	214	100	114	467	126	52	74	413
John D. Powless	8	196	88	108	449	120	42	78	350
William L. Cofield	3	81	31	50	383	54	17	37	315
Totals	81	1559	857	701	550	966	468	489	484

^{*}Tie game with DePauw in 1925 by 25-25 score three overtimes

Table of Championships Won in Big Ten Play

Angell-1907

Meanwell-1912, 1913, 1914, 1916, 1921, 1923 (t), 1924 (t), 1929 (t)

Lowman-1918

Foster-1935, 1941, 1947

Note: 1941 Wisconsin Big Ten Championship Won NCAA title

LARGEST CROWDS EVER TO SEE BADGERS **PLAY IN FIELDHOUSE**

Score	Attendance
Wisconsin 36, Pittsburgh 30	14,000
Wisconsin 62, Iowa 45	14,000
Illinois 52, Wisconsin 40	14,000
Indiana 51, Wisconsin 44	14,000
Purdue 52, Wisconsin 50 (ot)	14,000
lowa 44, Wisconsin 39	14.000
	Wisconsin 36, Pittsburgh 30 Wisconsin 62, Iowa 45 Illinois 52, Wisconsin 40 Indiana 51, Wisconsin 44 Purdue 52, Wisconsin 50 (ot)

⁺ Includes Play-off game for 1908 conference championship won by Chicago 18-16.

FIELDHOUSE RECORDS

Team Records—Single Game

Most points scored by one team—120, by Wisconsin (vs. SMU, Dec. 9, 1967). For Big Tengame—113, by Wisconsin (vs. Iowa, February 9, 1974).

Most points scored by both teams—204 (Wisconsin 103, Illinois 101, Feb. 19, 1962) and (Wisconsin 110, Northwestern 94, Feb. 21, 1967). For Non-Conference game—202 (Wis. 120, SMU 82, Dec. 9, 1967).

Most field goals scored—48, by Wisconsin (vs. Gonzaga, Dec. 17, 1963) and (vs. SMU, Dec. 9, 1967). For Big Ten game—45, by Ohio State (vs. Wisconsin, Feb. 8, 1960, and again on January 4, 1964). For Wisconsin—43 (vs. Illinois, February 19, 1962).

Most field goals scored, both teams, single game—85 (Wisconsin 43, Illinois 42, February 19, 1962).

Most free throws scored-40, by Wisconsin vs. Minnesota, Jan. 12, 1953.

Most free throws attempted-48 by Wis. vs. Minnesota, Jan. 12, 1953.

Best Free Throw Percentage by Both Teams—1,000 (Purdue made 25 of 25 free throws and Wisconsin made 22 of 22 on February 7, 1976).

Best field goal shooting average—.625 by Wisconsin (vs. Michigan State, January 20, 1973). For Opponent—.607 by Cincinnati (vs. Wisconsin, 34 of 56 attempts, Dec. 9, 1961). Big Ten game—.587 by Iowa (vs. Wisconsin, 37 of 63 attempts, March 7, 1967).

Most personal fouls by one team—39 by Marquette vs. Wisconsin, Dec. 4, 1949. For Big Ten game—35 by Purdue, Jan. 5, 1952; for Wisconsin 33 vs. Notre Dame, December 4, 1965; for Wisconsin in Big Ten game, 30 vs. Illinois, January 1, 1951, and vs. Illinois, January 19, 1974.

Individual Records—Single Game

Most points scored—50, by Terry Dischinger, Purdue (17 FG, 16FT), Jan. 27, 1962. For Wisconsin—42 by Ken Barnes, Wisconsin, vs. Indiana, March 8, 1965 (15 FG, 12 FT).

Most field goals scored—17, by Terry Dischinger, Purdue (vs. Wisconsin), January 27, 1962. For Wisconsin player—16, by Bob Litzow (vs. Indiana), February 10, 1958.

Most Free Throws Scored—17, by Dale Koehler, Wisconsin vs. Loyola (III.), December 6, 1975, For Big Ten Game—16, by Terry Dischinger, Purdue vs. Wisconsin, January 27, 1962.

Most Free Throws Attempted—23, by Dale Koehler, Wisconsin vs. Loyola (III.), December 6, 1975; (made 17) For Big Ten game—20, by Don Nelson, Iowa vs. Wisconsin, January 4, 1960 (made 14).

Best field goal percentage—1.000 by Joe Chrnelich vs. Loyola (8 of 8 attempts), December 9, 1978; for Big Ten game—.923 by Albert Henry vs. Minnesota (12 of 13 attempts), January 13, 1970. For Opponent—.929 by Quinn Buckner, Indiana vs. Wisconsin (13 of 14 attempts), January 20, 1975.

Best free throw percentage—1.000 by Clarence Sherrod, Wisconsin vs. Ohio State, (12 of 12 attempts) Feb. 24, 1970; 1.000 by Claude Gregory, Wisconsin vs. Northwestern (10

of 10 attempts), Jan. 11, 1979.

MISCELLANEOUS RECORDS

Most consecutive free throws single game—23 (vs. Michigan State, Mar. 1, 1954). Wisconsin made 29 of 31 for fieldhouse and Big Ten mark.

Most Assists single game—33 by Wisconsin vs. Northwestern, March 7, 1953; Individual—11, by Jim Smith, at Northwestern, Feb 19, 1977; 11 by Joe Chrnelich, vs. Canisius, Dec. 3, 1977 and 11 by Wes Matthews, at Northwestern, February 24, 1979.

Most Rebounds Single Game—79, by Wisconsin vs. Michigan Tech, December 5, 1970. For Big Ten Game—74, by Wisconsin vs. Iowa, Febraury 6, 1971; Paul Morrow vs. Purdue January 3, 1953 set single game individual record at 30.

WISCONSIN SCORING RECORDS SINGLE GAME HIGHS

Pts.	Player	Against	Date	Place	FG	FT
42	Ken Barnes	Indiana	3-8-65	Madison	15	12
38	Joe Franklin	Michigan State	1-16-68	Madison	15	8
38	Dale Koehler	lowa	2-1-75	Madison	15	8
37	Chuck Nagle	Michigan	3-4-67	Ann Arbor	14	9
36	Dale Koehler	Michigan	2-2-76	Ann Arbor	15	6
35	C. Sherrod	lowa	2-10-70	Iowa City	13	9
35	Jack Brens	Indiana	2-25-63	Madison	14	7
35	Don Rehfeldt	Northwestern	2-11-50	Chicago Stad.	12	11
34	Don Rehfeldt	lowa	2-28-49	Madison	13	8
34	Bob Litzow	Indiana	2-10-58	Madison	16	2
34	Joe Franklin	Michigan	1-6-68	Madison	15	4
33	Ron Jackson	Dayton	12-28-61	New York	13	7
33	Dick Miller	Michigan State	2-27-56	East Lansing	13	7
33	Dale Koehler	Loyola (III.)	12-6-75	Madison	8	17
32	Dick Miller	Ohio State	1-14-56	Columbus	12	8
32	Joe Franklin	Arizona	12-30-66	Los Angeles	10	12
32	C. Sherrod	Eastern Illinois	12-1-70	Madison	15	2
32	Leon Howard	Ohio State	2-5-71	Columbus	12	8
31	John Kotz	lowa	3-7-42	Madison	12	7
31	Dick Cable	Notre Dame	12-4-54	South Bend	11	9
31	Dick Cable	Tulane	12-20-54	Madison	10	11
31	Dick Miller	Minnesota	2-21-55	Madison	10	11
31	Ken Siebel	Utah	12-28-62	Milwaukee	12	7
31	Jack Brens	Utah	12-28-62	Milwaukee	12	7
31	James Johnson	Northwestern	2-21-67	Madison	10	11
31	Joe Franklin	Purdue	3-2-68	Madison	11	9
31	Albert Henry	Minnesota	1-13-70	Madison	12	7
31	C. Sherrod	· Michigan	1-9-71	Madison	14	3
31	B. McCauley	Northwestern	1-4-75	Evanston, III.	12	7
31	Wes Matthews	Michigan	2-22-79	Ann Arbor	14	3

LEADERS IN BASKETBALL SCORING FOR WISCONSIN

		Seasons		Big Ten	Games		1	All Game	s Playe	d
Player	No.	Years	G	FG	FT	Pts.	G	FG	FT	Pts.
Clarence Sherrod	3	1969-71	42	316	325	886	72	500	408	1408
Joe Franklin	3	1966-68	42	274	191	739	72	459	297	1215
Dale Koehler	4	1972-76	51	306	166	778	78	478	244	1200
Dick Cable	4	1952-55	60	290	230	810	82	432	316	1180
Don Rehfeldt	4	1945-50	44	254	167	675	81	451	267	1169
Leon Howard	3	1971-73	40	256	189	701	70	433	299	1165
James Johnson	3	1967-69	42	258	167	683	72	423	301	1147
Ken Siebel	3	1961-63	42	271	196	738	71	401	282	1084
Chuck Nagle	3	1967-69	42	262	121	645	72	438	188	1064
Ab Nicholas	3	1950-52	40	212	181	605	66	352	278	982
Kim Hughes	3	1972-74	42	241	87	569	72	412	155	979
Bob Litzow	3	1956-58	42	281	77	639	66	418	102	938
Ken Gustafson	3	1964-66	42	198	106	502	70	363	195	921
Paul Morrow	3	1952-54	46	197	224	618	66	299	307	905
Mark Zubor	3	1964-66	42	195	100	490	70	348	205	901
Joe Chrnelich	3	1976-79	54	221	128	570	80	342	188	872
Bob Cook	3	1946-48	35	195	112	502	62	323	201	847
Tom Hughbanks	3	1960-62	42	218	88	524	71	347	152	846
John Kotz	3	1941-43	39	202	108	512	65	318	201	837
Jack Brens	3	1962-64	37	217	94	528	55	325	151	801

INDIVIDUAL RECORDS

Classification of record:	Rec.	Set by:	G	Years
Most points entire Varsity career (3 yrs.)	1408	Sherrod	72	1969-71
Most points entire Big Ten career (3 yrs.)	886	Sherrod	42	1969-71
Most points entire Varsity career (4 yrs.)	1200	Koehler	78	1973-76
Most points entire Big Ten career (4 yrs.)		Cable	60	1952-55
Most points single season (all games)		Sherrod	24	1971
42 Commence Street Base	499	Matthews	27	1979
	462	Steinmetz	18	1905
Nost points single season (Big Ten)	360	Koehler	18	1976
	347	Sherrod	14	1970
Most points single game (all time)	50	Steinmetz	a	1905
Most points single game (modern & Big Ten)	42	Barnes	b	1965
Most field goals Varsity career		Sherrod	72	1969-71
Most field goals Big Ten career		Sherrod	24	1971
Nost field goals single season (all games)		Sherrod	24	1971
Most field goals Big Ten season		Koehler	18	1976
And the second of the Annual State of	131	Sherrod	14	1971
Most field goals single game (all-time)	20	Steinmetz	C	1905
Nost field goals single game (modern & Big Ten)		Litzow	d	1958
Most free throws entire Varsity career		Sherrod	72	1969-71
Most free throws Big Ten career	254	Sherrod	42	1969-71
Most free throws single season (all-time)		Steinmetz	е	1905
Most free throws single season (modern)	168	Sherrod	24	1970
Most free throws single Big Ten season		Sherrod	14	1970
Most free throws single game (all-time)	26	Steinmetz	f	1905
Most free throws single game (modern & Big Ten)	17	Koehler	g	1976
Best game scoring average entire career	19.6	Sherrod	72	1969-71
Best game scoring average Big Ten career		Sherrod	42	1969-71
Best game scoring average single season		Sherrod	24	1971
Best game scoring average Big Ten season		Sherrod	14	1971
Best field goal average single season		Rudd	23	1976
Best field goal average Big Ten season		Rudd	17	1976
Best field goal average single game (and Big Ten)		Chrnelich	1	1979
Best free throw average single season (200 att)		Sherrod	24	1970
Best free throw average Big Ten season (100 att)		Sherrod	14	1970
Best free throw percentage single game		Miller	i	1956
	1.000	Sherrod	j	1970
	1.000	C. Gregory	0	1979
Consecutive free throws single game	12	Miller	i	1956
	12	Sherrod	j	1970
Consecutive free throws (any set of games)	27	Miller	k	1956
Consecutive free throws (any set Big Ten games)	29	Miller	m	1955-56
Consecutive free throws start of career		Garrity	n	1959-60

EXPLANATION OF SYMBOLS

a-Scored 15 goals and 20 of 25 free throws vs. Sparta, Dec. 2. b-Scored 15 field goals and 12 free throws vs. Indiana, Mar. 8.

c-Scored 20 field goals and 4 three throws vs. Hiddala, Mai. C

d-Scored 16 field goals in 32 attempts vs. Indiana, Feb. 10.

e-Scored 238 free throws in 317 attempts.

f-Scored 26 free throws in 30 attempts vs. Two Rivers A.C. on Dec. 30.

g-Scored 15 free throws in 24 attempts vs. Minnesota, Feb. 15.

i-Scored 12 of 12 attempts vs. Illinois, January 9, 1956.

j-Sherrod made 12 of 12 vs. Ohio State, February 24.

k-Scored last 2 vs. Stanford, 8 vs. Purdue, 4 vs.Indiana, 12 vs. Illinois, and first attempt vs. Ohio State.

I-Scored 8 of 8 attempts vs. Loyola, December 9, 1978.

m-Scored last 4 vs. Minnesota in 1955 season, 8 vs. Purdue, 4 vs. Indiana, 12 vs. Illinois, and first attempt vs. Ohio State.

n-Scored 5 vs. Butler, 8 vs. Iowa State, first attempt vs. Notre Dame.

o-C. Gregory made 10 of 10 vs. Northwestern, Jan. 11, 1979.

WISCONSIN PLAYERS AVERAGING 10 or More POINTS IN BIG TEN SINCE 1959-60

Year	Name	Avg	Year	Name	Avg
1959-60	Tom Hughbanks	13.5	1969-70	Clarence Sherrod	24.8
	Martin Gharrity	11.9		Albert Henry	17.9
	Bob Barneson	11.8		Lloyd Adams	14.3
	Jack Ulwelling	10.5	1970-71	Clarence Sherrod	24.6
	Frank Burks	11.4		Leon Howard	15.1
1960-61	Tom Hughbanks	12.3		Glen Richgels	12.1
	Ken Siebel	14.1		Gary Watson	12.6
	Ron Jackson	13.9	1971-72	Leon Howard	18.6
1961-62	Ken Siebel	20.1		Lee Oler	15.5
	Don Hearden	12.4		Kim Hughes	11.5
	Tom Hughbanks	11.6		Gary Watson	14.7
	Ron Jackson	21.3	1972-73	Leon Howard	18.0
1962-63	Ken Siebel	18.4		Kim Hughes	13.8
	Jack Brens	17.5		Kerry Hughes	13.1
	Tom Gwyn	10.5	1973-74	Kim Hughes	14.4
1963-64	Ken Gustafson	12.4		Gary Anderson	15.3
	Jack Brens	16.4		Dale Koehler	13.1
	Dave Roberts	10.4		Kerry Hughes	10.2
1964-65	Ken Barnes	16.5	1974-75	Bruce McCauley	16.7
	Mark Zubor	14.7		Dale Koehler	17.5
	Jim Bohen	14.1		Marcus McCoy	12.2
	Ken Gustafson	10.2	1975-76	Dale Koehler	20.0
1965-66	Ken Gustafson	13.2	1976-77	James Gregory	17.3
	Joe Franklin	11.9		Bob Falk	12.3
	Mark Zubor	11.1		Joe Chrnelich	10.4
	Ken Barnes	10.0	1977-78	Arnold Gaines	14.4
1966-67	Chuck Nagle	21.7		Joe Chrnelich	10.4
	Joe Franklin	16.5		Claude Gregory	11.1
	James Johnson	14.8		Bill Pearson	11.2
	Jim McCallum	12.0		Wesley Matthews	13.5
1967-68	Joe Franklin	24.4	1978-79	Wesley Matthews	18.8
	James Johnson	15.8		Claude Gregory	14.7
	Chuck Nagle	13.2		Joe Chrnelich	10.7
1968-69	James Johnson	18.2		Larry Petty	10.2
	Clarence Sherrod	13.9			
	Chuck Nagle	11.1			
	Albert Henry	10.9			

WISCONSIN'S LEADING REBOUNDERS(Career)*

Name	No.	Yrs	When Played	Name	No.	Yrs	When Played
Joe Franklin	858	3	1966-1968	James Johnson	529	3	1967-1969
Kim Hughes	806	3	1972-1974	Leon Howard	529	3	1971-1973
Dale Koehler	680	4	1973-1976	Mark Zubor	518	3	1964-1966
Paul Morrow	648	3	1952-1954**	Clarence Sherrod	518	3	1969-1971
Tom Gwyn	641	3	1961-1963	Ken Gustafson	496	3	1964-1966
Joe Chrnelich	632	3	1977-	Ab Nicholas	461	2	1951-1952*
Jack Brens	574	3	1962-1964	Bob Barneson	425	3	1958-1960
Bill Pearson	549	4	1975-1978	Ray Gross	404	4	1956-1959
Ken Siebel	543	3	1961-1963	Chuck Nagle	401	3	1967-1969
Kerry Hughes	540	3	1972-1974	Claude Gregory	401	2	1978-
Tom Hughbanks	533	3	1960-1962				

^{*}Rebounding Totals since 1951. Totals not kept prior to then.

^{**}Rebound Totals for 1952-53 season do not include road game totals.

TEAM RECORDS

Most points single season	3/	1997 1577	Season of 1975-76 Season of 1954-55
Most points Big Ten season(3/	1338	Season of 1975-76
	15 games)	718	Season of 1941-42
		1184	Season of 1966-67
	12 games)	701	Season of 1949-50
		120	vs. SMU, 1967
Most points single game(
Most points Big Ten game(113	vs. lowa, 1974
Most points single Big Ten game(2 teams)	(Feb. 12)	222	(Mich. 120, Wis. 102, 1966)
Most points non-conference game(2 teams)	(Dec. 9)	202	(Wis. 120, SMU 82, 1967)
Most field goals single season((24 names)	793	Season of 1961-62
Most field goals Big Ten season		535	Season of 1975-76
	(15 games)	291	Season of 1941-42
	(14 games)	450	Season of 1970-71
	(12 games)	261	Season of 1949-50
Most field goals single game		48	vs. Gonzaga, 1963
	(Dec. 9)	48	vs. SMU, 1967
	•	44	vs. Illinois, 1967
Most field goals single Big Ten game			Season of 1954-55
Most free throws single season		495	
Most free throws Big Ten season		378	Season of 1952-53
	(15 games)	236	Season of 1941-42
	(14 games)	345	Season of 1954-55
	(12 games)	181	Seasons of '47 & '49
Most free throws single game	(Jan. 1)	41	vs. Illinois, 1955

Best field goal percentage for a single season—.456 in 1973-74 (766 goals in 1,680 attempts).

Best field goal percentage for a Big Ten season—.473 in 1973-74 (455 goals in 961 attempts).

Best field goal percentage for a single game—.625 (40 of 64 attempts) vs. Michigan State, January 20, 1973.

Best field goal percentage for a single game in Wisconsin Fieldhouse—.625 (40 of 64 attempts) vs. Michigan State, January 20, 1973.

Best field goal percentage for Big Ten Game -. 625 (40 of 64 attempts) vs. Michigan State, January 20, 1973.

Best free throw percentage for a single season—.718 in 1975-76 (431 free throws out of 600 attempts).

Best Free Throw Percentage for Big Ten Season—.738 in 1974 (172 free throws made in 233 attempts).

Best free throw percentage for a single game—1.000 by Wisconsin vs. Purdue, February 7, 1976 (22 of 22 attempts); **NOTE:** Purdue made 25 of 25 attempts in game; **Big Ten Record**—both teams made 47 of 47 attempts in game.

WISCONSIN'S ALL-AMERICAN PLAYERS



1905 **Chris Steinmetz**



1916



1930 George Levis, forward Harold (Bud) Foster, guard



1941 Gene Englund, forward



1942 John Kotz, forward



1950 Don Rehfeldt, center

WISCONSIN AWARDS

WISCON	ISIN AWARDS	
WISCONSIN ALL-	Osman "Oz" Fox Memorial Trophy	y Most
CONFERENCE PLAYERS	Valuable Player (Gyro Club)	assi ta
907—Charles Scribner, forward*	1941-*Gene Englund, center	
907—Arthur Frank, guard*	1942—*John Kotz, forward	
908—Hugh Harper, guard*	1943—Bob Sullivan, forward	
908—Helfner Swenholt, forward*	1944-Ray Patterson, center	
911—Wallie Scoville, guard	1945-Ray Patterson, center	
912—Wallie Scoville, guard	1946—Robert Cook, forward	
912-Otto Stangel, forward	1947—*Glen Selbo, guard	
913—John Van Riper, guard*	1948-Robert Cook, forward	
913—Gene Van Ghent, center*	1949-Don Rehfeldt, center	
913—Carl Harper, guard*	1950-*Don Rehfeldt, center	
913—Allen Johnson, forward*	1951-Ab Nicholas, guard	
914—Gene Van Ghent, center*	1952-Ab Nicholas, guard	
914—Carl Harper, guard*	1953—Charles Siefert, guard	
915—George Levis, forward	1954-Paul Morrow, center	
916—George Levis, forward	1955-Richard Cable, forward	
916—William Chandler, center	1956-Dick Miller, guard	
916—Harold Olson, guard	1957—Bob Litzow, forward	
917—William Chandler, center	1958-Walter Holt, guard	
917—Harold Olson, guard	1959-Bob Barneson, forward	
917—Paul Meyers, guard	1960-Fred Clow, center	
923—Gus Tebell, guard	1961—*Ken Siebel, forward	
923—Rollie Williams, guard	1962—Ken Siebel, forward	
924—Marshall Diebold, guard	1963—Ken Siebel, forward	
	1964— + Ken Gustafson, forward	
925—Marshall Diebold, guard	1965—Jim Bohen, guard	
928—George Hotchkiss, guard	1966—Paul Morenz, guard	
929—Harold E. Foster, center*	1967—Joe Franklin, forward	
1929—Ed Chmielewski, guard*	1968—Joe Franklin, forward	
930—Harold E. Foster, center*	1969—James Johnson, forward	
930—Ed Chmielewski, guard	1970—Albert Henry, center	
1934—Rolf "Chub" Poser, guard	1971—Glen Richgels, center	
1935—Rolf "Chub" Poser, guard	1972—Leon Howard, forward	
1935—Gil McDonald, guard		
938—Hod Powell, forward	1973—Leon Howard, forward	
1940—Gene Englund, center	and Kim Hughes, center	
1941—Gene Englund, center	1974—Gary Anderson, guard	
1941—John Kotz, forward	and Kim Hughes, center	
1942—John Kotz, forward	1975-Dale Koehler, forward	
1943—Ray Patterson, center (2nd)	1976—Dale Koehler, forward	
1944—Ray Patterson, center (2nd)	1977—Bob Falk, guard	
1944—Russ Wendland, guard (2nd)	1978—Arnold Gaines, guard	
1946—Bobby Cook, forward (hm)	1979—Wes Matthews, guard	
1947—Glen Selbo, guard	Goodman Brothers Rebounding Tr	rophy
1947—Walt Lautenbach, guard	1966-Joe Franklin, forward	2
1947—Bob Cook, forward	1967-Joe Franklin, forward	2
1948—Bob Cook, forward	1968-Joe Franklin, forward	3
1949-Don Rehfeldt, center	1969-James Johnson, forward	2
1950-Don Rehfeldt, center	1970-Al Henry, center	1
1951—Ab Nicholas, guard	1971—Glen Richgels, center	1
1952—Ab Nicholas, guard	1972—Kim Hughes, center	1
1954—Paul Morrow, center	1973-Kim Hughes, center	
1968—Joe Franklin, foward	1974—Kim Hughes, center	
1000	1975—Dale Koehler, forward-center	
*Also All-Western choice.	1976—Dale Koehler, forward	2
+Sophomores when named.	1977—James Gregory, forward	2
The same and the same and the same	1978—Joe Chrnelich, forward	1
	1979—Claude Gregory forward	

1979-Claude Gregory, forward

236

Jimmy Demetral Free T	LEADING WISCONSIN				
1965-Ken Barnes, forward	.738 (62 of 84)	SCORERS OF L		The state of the s	
1966-Mike Carlin, guard	.778 (70 of 90)	SCORENS OF E			
1967-Mike Carlin, guard	.852 (46 of 54)		All	Big	
1968-Mike Carlin, guard	.800 (56 of 70)	1010 0 1 0 1	Games	Ten	
1969-Chuck Nagle, forward	.841 (53 of 63)	1946—Bob Cook	289	169*	
1970-Clarence Sherrod, guard	.832 (168-202*)	1947—Bob Cook	323	187*	
1971-Lee Oler, guard	.831 (49 of 59)	1948—Bob Cook	235	146*	
1972-Lee Oler, guard	.792 (84-106)	1949-Don Rehfeldt	381	229*	
1973-Kerry Hughes, forward	.773 (51 of 66)	1950-Don Rehfeldt	436	265*	
1974-Marcus McCoy, forward	.837 (41 of 49)	1951-Ab Nicholas	366	226	
1975-Bruce McCauley, guard	.784 (98-125)	1952-Ab Nicholas	361	235	
1976-Bill Pearson, forward	.833 (45 of 54)	1953—Paul Morrow	352	275**	
1977-James Gregory, forward	.698 (97-139)	1954-Dick Cable	301	203	
1978-Bill Pearson, forward	.779 (64 of 75)	1955-Dick Cable	442	257	
1979-Wes Matthews, guard	.784 (109-139)	1956-Dick Miller	429	290	
		1957—Bob Litzow	355	239	
		1958—Bob Litzow	324	209	
Ed Schmitz Freshman	Chievement Award	1959—Bob Barneson	259	158	
1966—Tom Mitchell, guard	tomevenient Award	1960-Marty Gharrity	312	167	
1967—Dave Zink, forward		1960—Tom Hughbanks	312	189	
1968—Jim DeCremer, center		1961—Tom Hughbanks	301	172	
1969—Lee Oler, forward-center		1962—Ken Siebel	392	282	
1970—Leon Howard, forward		1963-Jack Brens	425	245	
1971—Gary Anderson, guard		1964—Ken Gustafson	359	174	
1972—Tim Paterick, guard		1965-Mark Zubor	345	206	
1973—Dale Koehler, forward		1966—Ken Gustafson	333	185	
1974—Pete Brey, forward		1967—Chuck Nagle	463	304	
1975—Bill Pearson, forward		1968—Joe Franklin	544	342	
1976—Mark Newburg, center		1969—James Johnson	462	255	
1977—Joe Chrnelich, forward		1970—Clarence Sherrod	538	347	
1978—Claude Gregory, forward		1971—Clarence Sherrod	570	345	
1979—James Smith, forward		1972-Leon Howard	378	242	
		1973—Leon Howard	431	263	
*Also Won Big Ten Trophy		1974—Kim Hughes	367	201	
		1974—Gary Anderson	325	214	
		1975—Bruce McCauley	418	300	
All Conference Ac	ademic	1976-Dale Koehler	505	360	
1967-Chuck Nagle		1977—James Gregory	429	312	
1970-Clarence Sherrod		1978—Arnold Gaines	294	260	
1972-Lee Oler		1979—Wes Matthews	499	338	
1974—Gary Anderson		*10			
1978-Bill Pearson		*12 games **18 games			
		29ms0 XI	the second second second		

WISCONSIN INVITATIONAL ALL-TOURNAMENT TEAMS

**18 games

1978 G-Wesley Matthews, Wisconsin

G-Jim Glass, St. Louis University

F-Claude Gregory, Wisconsin

F-Mark Rohde, St. Louis University

F-Larry Downing, Robert Morris

BIG TEN INDIVIDUAL RECORDS

Most Points Scored in Single Season	552	Rick Mount (Purdue) 1970 (14 Games)
Most Points Scored in Single Game	61	Rick Mount (Purdue) vs. lowa 2-28-1970
Most Field Goals in Single Season	221	Rick Mount (Purdue) 1970 (14 Games)
Most Field Goals in Single Game	27	Rick Mount (Purdue) vs. lowa 2-28-1970
Most Free Throws in Single Season	179	Terry Dischinger (Purdue) 1962 (14 Games)
Most Free Throws in Single Game	25	Don Schlundt (Indiana) vs. Ohio State 3-5-1955
Best Field Goal Percentage in Single Season (100 or more attempts)	.678	Jerry Lucas (Ohio State) 1962 (122 of 180)
Best Field Goal Percentage in Single Game (12 or more attempts)	1.000	George Faerber (Purdue) vs. Iowa 3-13-1971 (12 of 12)
Best Free Throw Percentage in Single Season (35 or more attempts)	.923	Jon McGlocklin (Indiana) 1965 (36 of 39) Rick Ford (Indiana) 1970 (60 of 65)
Best Free Throw Percentage in Single Game (16 or more attempts)	1.000	Larry Siegfried (Ohio State) vs. Purdue 3-7-1959 (16 of 16)
Most Consecutive Free Throws	34	Glenn Vidnovic (Iowa) 1969 Jerry Sichting (Purdue) 1978-79 (28 in 1979)
Most Free Throw Attempts in Single Season	215	Terry Dischinger (Purdue) 1962 (14 Games)
Most Free Throw Attempts in Single Game	30	Don Schlundt (Indiana) vs. Ohio State 3-5-1955
Most Field Goal Attempts in Single Season	435	Rick Mount (Purdue) 1970 (14 Games)
Most Field Goal Attempts in Single Game	48	Jimmy Rayl (Indiana) vs. Michigan State 2-23-1963
Most Personal Fouls in Single Season	64	Jim Clinton (Wisconsin) 1951 (14 Games)
Most Rebounds in Single Season	256	Horace Walker (Michigan State) 1960 (14 Games)
Most Points in College Career (20 or more games)	1477	Mychal Thompson (Minnesota) 1975-78

BIG TEN TEAM RECORDS

Most Points Single Season	1441	lowa, 1969-70 (14 Games)
Most Points Single Game	128	Michigan vs. Purdue (Feb. 19, 1966)
Most Points Losing Team Single Game	111	Purdue vs. Iowa (Feb. 11, 1974)
Most Points by Two Teams Single Game	223	lowa (112) vs. Purdue (111)
Most Field Goals Single Season	559	lowa 1970 (14 Games)
Most Field Goals Single Game	52	Michigan vs. Purdue (Feb. 19, 1966)
Most Field Goals by Two Teams Single Game	90	Purdue (48) vs. Michigan (42) (Jan. 31, 1970)
Most Free Throws Single Season	376	Ohio State 1956 (14 Games)
Most Free Throws Single Game	43	Indiana vs. Michigan (Jan. 3, 1955)
Most Free Throws by Two Teams Single Game	73	Indiana (42) vs. Purdue (31) (Jan. 19, 1953)
Best Field Goal Percentage Single Season	.547	Ohio State 1970 (490 of 896)
Best Field Goal Percentage Single Game	.723	Minnesota vs. Iowa (34 of 47) (Jan. 25, 1960)

Most Field Goal Attempts Single Season	1230	Michigan State 1964 (14 Games)
Most Field Goal Attempts Single Game	114	Indiana vs. Purdue (Feb. 23, 1953)
Most Field Goal Attempts by Two Teams Single Game	207	Wisconsin (113) vs. Michigan St. (94) (Jan. 6, 1964)
Best Free Throw Percentage Single Season	.806	Purdue 1969 (307 of 381)
Best Free Throw Percentage Single Game	1.000	Purdue vs. Wisconsin (25 of 25) (Feb. 7, 1976) Northwestern vs. Michigan State (24 of 24) (Jan. 27, 1977) Wisconsin vs. Purdue (22 of 22) (Feb. 7, 1976) Minnesota vs. Ohio State (21 of 21) (Jan. 19, 1974) Northwestern vs. Ohio State (16 of 16) (Feb. 2, 1974)
Most Free Throw Attempts Single Season	549	Minnesota 1954 (14 Games)
Most Free Throw Attempts Single Game	65	Purdue vs. Michigan (Mar. 2, 1953)
Most Free Throw Attempts by Two Teams Single Game	106	Purdue (65) vs. Michigan (41) (Mar. 2, 1953)
Most Personal Fouls Single Season	403	Indiana 1952 (14 Games)
Most Personal Fouls Single Game	41	Michigan State vs. Northwestern (Feb. 2, 1952)
Most Consecutive Victories (Conference)	37	Indiana (1-1974, 18-1975, 18-1976)
Most Consecutive Victories (All Games)	34	Indiana (3-1974, 31-1975)

ALL-TIME CONFERENCE STANDINGS 1905 through 1979

	Won	Lost	Pct.	Years	Games
Purdue	533	408	.566	74	941
Indiana	508	399	.560	72a	907
Illinois	535	423	.558	74	958
Ohio State	449	421	.516	67b	870
Michigan	419	403	.510	62c	822
Minnesota	480	469	.506	72	949
Michigan State	211	219	.491	28e	430
lowa	424	441	.490	67d	865
Wisconsin	466	490	.487	74	956
Northwestern	342	566	.377	71f	908
Chicago	168	296	.362	40g	464
Totals:	4.535	4.535	.500	74	Most Points Sing

a-Missed 1906-07 season

b—Joined Conference in 1912-13 season

c—Started basketball competition in 1917-18

d-Missed 1905, 1906, 1907 and 1929 seasons

e—Joined Conference in 1950-51 season

f-Missed 1905, 1906 and 1907 season

g—Didn't compete in 1944-45 season, dropped out of Conference after 1945-46 season

Big Ten Playoff Games (not included in above totals):

1908 - Chicago 18, Wisconsin 16 (played at Wisconsin, 1,500 att.)

1968 — Ohio State 85, Iowa 81 (played at Purdue, 4,812 att.)

1974 - Michigan 75, Indiana 67 (played at Illinois, 15,109 att.)

Notes

1979-80 BIG TEN NON-CONFERENCE BASKETBALL SCHEDULE

NOVEMBER

30-ILLINOIS at Brigham Young
Eastern Michigan at MINNESOTA
Illinois Wesleyan at NORTHWESTERN
PURDUE at Colorado State

DECEMBER

1-Miami (O.) at INDIANA Northern Illinois at IOWA Massachusetts at MICHIGAN Ohio U. at OHIO STATE

3-Colorado State at IOWA Central Michigan at MICHIGAN Fresno State at MINNESOTA Northern Illinois at NORTHWESTERN Butler at PURDUE

4-Missouri at ILLINOIS

5-MICHIGAN at Toledo
North Dakota at MINNESOTA
Notre Dame at NORTHWESTERN
WISCONSIN at DePaul
Southeastern Louisiana at PURDIJE

6-Kent State at ILLINOIS
Northern lowa at IOWA
Long Beach State at MICHIGAN STATE

8-Long Beach State at ILLINOIS
IOWA at Detroit
MICHIGAN at Marquette
Valparaiso at NORTHWESTERN
OHIO STATE at Stetson
Alabama at WISCONSIN
Providence at PURDUE

10—ILLINOIS at Texas Christian
Portland State at MICHIGAN STATE
OHIO STATE at West Virginia

NOTE: Purdue to add one game

11-Missouri-St. Louis at ILLINOIS Georgetown at INDIANA IOWA at Wichita State Nebraska at PURDUE

12-Detroit at MICHIGAN
Eastern Michigan at WISCONSIN

13—Cal. Poly-Pomona at OHIO STATE 14—MICHIGAN STATE at Wichita State

14—MICHIGAN STATE at Wichita State 15—INDIANA at Kentucky

D-INDIANA at Kentucky
IOWA at Iowa State
Dayton at MICHIGAN
WISCONSIN at Marquette
OHIO STATE at Providence
Nebraska at MINNESOTA

17-MINNESOTA at Tennessee

18—MICHIGAN STATE at Central Michigan So. III.-Edwardsville at NORTHWESTERN INDIANA vs. Toledo at Indianapolis

19-OHIO STATE at Louisville

20-MICHIGAN STATE vs. Detroit at Detroit Joe Louis Arena MINNESOTA at Florida State

22—Marquette at ILLINOIS
Western Michigan at MICHIGAN
Kansas State at MINNESOTA
Tennessee at OHIO STATE
Cleveland State at WISCONSIN
North Carolina at INDIANA (Nat'l, TV)

23-Morgan State at WISCONSIN

29—NW Louisiana at OHIO STATE Drake at IOWA Tulsa at PURDUE

JANUARY

13—Syrucuse at PURDUE (Nat'l. TV) 27—Virginia at OHIO STATE (Nat'l. TV)

1979 BIG TEN TOURNAMENT SCHEDULE

November

30 Wisconsin Invitational

East Tennessee State vs. UW-Milwaukee Oklahoma City vs. Wisconsin Lapchick Memorial Michigan State, Oral Roberts, Princeton, St. John's

December

1 Wisconsin Invitational Lapchick Memorial

7- 8 Indiana Classic Indiana, Seton Hall, Texas-El Paso, Xavier

14-15 Fighting Illini Basketball Classic Eastern Illinois, Illinois, Illinois State, Kentucky State

21-22 Dayton Invitational
Dayton, Iowa, Pacific,
Mississippi State
Chicagoland Cage Classic
Bradley, De Paul, Loyola,
Northwestern

Kentucky Invitational

Purdue vs. Southern Methodist Kentucky vs. California

27-30 Rainbow Classic

Wisconsin vs. Nebraska Nevada-Reno vs. Hawaii Illinois vs. Army; Louisville vs. Princeton

28-29 Cabrillo Classic

Indiana vs. Tennessee; Brown vs. San Diego State
Blade Grass Tourney

Bowling Green vs. Washington Northwestern vs. Toledo

Northwestern vs. Toledo

Las Vegas Holiday Classic

Loyola (Marymount), Michigan State, Nevada-Las Vegas, Weber State

Pillsbury Classic
Lovola vs. Rutgers

Minnesota vs. Texas A & M

Sugar Bowl Classic Tulane vs. Michigan

Mississippi vs. Virginia Tech.

1980 BIG TEN BASKETBALL SCHEDULE

(Conference Games Only)

JANUARY 3

Indiana at Ohio State Iowa at Illinois Minnesota at Michigan Northwestern at Wisconsin Purdue at Michigan State

JANUARY 5

Indiana at Wisconsin Iowa at Michigan (TV) Minnesota at Michigan State Northwestern at Illinois Purdue at Ohio State

JANUARY 10

Illinois at Purdue Michigan at Indiana Michigan State at Northwestern Ohio State at Iowa Wisconsin at Minnesota

JANUARY 12

Illinois at Minnesota Michigan at Purdue Michigan State at Indiana (TV) Ohio State at Northwestern Wisconsin at Iowa

JANUARY 17

Iowa at Indiana Michigan at Illinois Minnesota at Ohio State Northwestern at Purdue Wisconsin at Michigan State

JANUARY 19

Illinois at Wisconsin Indiana at Northwestern Iowa at Michigan State Ohio State at Michigan Purdue at Minnesota (TV)

JANUARY 24

Indiana at Minnesota Michigan State at Michigan Northwestern at Iowa Ohio State at Illinois Purdue at Wisconsin

JANUARY 26

Michigan at Northwestern (TV)
Michigan State at Illinois
Minnesota at Iowa
Purdue at Indiana
Wisconsin at Ohio State

JANUARY 31

.....

Illinois at Indiana Iowa at Purdue Michigan at Wisconsin Minnesota at Northwestern Ohio State at Michigan State

FEBRUARY 2

Illinois at Michigan State Indiana at Purdue Iowa at Minnesota Northwestern at Michigan Ohio State at Wisconsin (TV)

FEBRUARY 7

Michigan at Ohio State Michigan State at Iowa Minnesota at Purdue Northwestern at Indiana Wisconsin at Illinois

FEBRUARY 9

Indiana at Illinois (TV) Michigan State at Ohio State Northwestern at Minnesota Purdue at Iowa Wisconsin at Michigan

FEBRUARY 14

Illinois at Michigan Indiana at Iowa Michigan State at Wisconsin Ohio State at Minnesota Purdue at Northwestern

FEBRUARY 16

Illinois at Ohio State Iowa at Northwestern Michigan at Michigan State Minnesota at Indiana Wisconsin at Purdue (TV)

FEBRUARY 21

Indiana at Michigan State Iowa at Wisconsin Minnesota at Illinois Northwestern at Ohio State Purdue at Michigan

FEBRUARY 23

Indiana at Michigan Iowa at Ohio State (TV) Minnesota at Wisconsin Northwestern at Michigan State (TV) Purdue at Illinois

FEBRUARY 28

Illinois at Northwestern Michigan at Iowa Michigan State at Minnesota Ohio State at Purdue Wisconsin at Indiana MARCH 1

MARGII

Illinois at Iowa Michigan at Minnesota Michigan State at Purdue Wisconsin at Northwestern

MARCH 2

Ohio State at Indiana (Nat'l. TV)

1979-80 WISCONSIN BASKETBALL SCHEDULE

Day	Date:		Opponent	Time	
Friday	November	30	Wisconsin Invitational vs. Oklahoma City	9:00 p.m.	
Saturday	December	1	Wisconsin Invitational vs. UW-	7:00 or	
			Milwaukee or East Tennessee State	9:00 p.m.	
Wednesday	December	5	at DePaul	8:00 p.m.	
Saturday	December	8	Alabama	1:35 p.m.	
Wednesday	December	12	Eastern Michigan	7:35 p.m.	
Saturday	December	15	at Marquette	8:00 p.m.	
Saturday	December	22	Cleveland State	1:35 p.m.	
Sunday	December	23	Morgan State	1:35 p.m.	
Thursday	December	27	at Rainbow Classic vs. Nebraska	10:40 p.m.	
Saturday	December	29	at Rainbow Classic vs. Nevada-	4:30 or	
144			Reno or Hawaii	10:40 p.m.	
Sunday	December	30	at Rainbow Classic		
			Consolation Final	6:30 p.m.	
			Third Place	10:40 p.m.	
			Championship	12:40 a.m.	
Thursday	January	3	Northwestern	7:35 p.m.	
Saturday	January	5	Indiana	1:35 p.m.	
Thursday	January	10	at Minnesota	8:05 p.m.	
Saturday	January	12	at lowa	7:35 p.m.	
Thursday	January	17	at Michigan State	7:05 p.m.	
Saturday	January	19	Illinois	1:35 p.m.	
Thursday	January	24	Purdue	7:35 p.m.	
Saturday	January	26	at Ohio State	7:05 p.m.	
Thursday	January	31	Michigan	7:35 p.m.	
Saturday	February	2	Ohio State (TV)	1:35 p.m.	
Thursday	February	7	at Illinois	7:35 p.m.	
Saturday	February	9	at Michigan	1:05 p.m.	
Thursday	February	14	Michigan State	7:35 p.m.	
Saturday	February	16	at Purdue (TV)	3:05 p.m.	
Thursday	February	21	lowa	7:35 p.m.	
Saturday	February	23	Minnesota	1:35 p.m.	
Thursday	February	28	at Indiana	6:35 p.m.	
Saturday	March	1	at Northwestern	7:35 p.m.	
Friday	March	7	First Round of NCAA Tournamen		
Saturday	March	8	Second Round of NCAA Tournament		
Sunday	March	9	Second Round of NCAA Tournament		
Thursday	March	13	Regional Semifinals of NCAA Tournament		
Friday	March	14		Regional Semifinals of NCAA Tournament	
Saturday	March	15	Regional Finals of NCAA Tournament		
Sunday	March	16	Regional Finals of NCAA Tournament		
Saturday	March	22		at	
Monday	March	24	Indianapolis, IN NCAA Championship Finals at Indianapolis, IN		
				67 154 1 1	